



ANNUAL REPORT 2015-2016

TABLE OF CONTENTS

No	Contents	Page No
1	From Directors Desk	05
2	From the Desk of Administrative Officer	07
3	About MCC	08
4	Mission & Vision	08
5	Facilities Available	09
6	Treatment Facilities	09
7	Diagnostic Facilities	09
8	Clinical Facilities	10
9	Supportive Facilities	10
10	Patient Welfare Activities	11
11	Supportive Groups	11
12	Educational Programmes and Activities	12
13	Teaching Courses at MCC	12
14	Organization Structure	13
15	GB, EC and Other committees	13
16	Departments & Divisions	16
17	MCC Profile at a Glance	17
18	Highlights for the year	17
19	Academic and Research Collaborations	17
20	Department of Radiation Oncology	18
21	Department of Imageology	22
22	Department of Clinical Hematology and Medical Oncology	25
23	Department of Surgical Oncology	29
24	Department of Clinical Laboratory Services and Translational Research	36
25	Department of Cancer Registry and Epidemiology	45
26	Department of Community Oncology	54
27	Department of Onco Anesthesiology	5 7
28	Department of Cancer Palliative Medicine	58
29	Department of Dentistry and Rehabilitation	61
30	Department of Engineering and Maintenance	62
31	Department of General Administration	64
32	Department of Oncology Nursing	76
33	Conferences and Training Programs Attended & Papers Presented by Staff and Students	78
34	Publications	82
35	Research Projects	84
36	conference/ seminar conducted/days observed	91
37	Accounts 2015-2016	92
38	Photo Gallery	99
39	How to Support MCC	100

FROM DIRECTOR'S DESK



Its with pride and pleasure, the annual report for the year 2015-16 is presented. The year presents a mixed feeling in the development and growth of the institution. The establishment of Population based cancer registry and the difficulties in getting the data from various sources was an eye opener.MCC being a stand alone cancer centre with limited support on non-oncology specialties, its ability to provide quality cancer care to patients over to the commitment of staff.

The number of patients visiting the centre showed a small dip which was a blessing in disguise since the number of physicians were also less during the period. The request for remuneration parity was under process in Government. The difficulty in retention of doctors still continues. There were 3910 new cancer patients in the total registration of 5782 and 50413 follow up visits to the institution during the period. This constitutes nearly 10% of total new cancer patient load in the state. As the institution has set up Clinical hematology division under Department of Clinical hematology and medical oncology, number of patients with hematological disorders too seek

treatment. There were over 1200 major surgeries performed in two operation theatres that too with visiting anaethesiologists. The brachytherapy theatre was used for performing minor surgeries and biopsies. Around 925 patients received radiotherapy during this period. The second linear accelerator Versa HD was installed. This is a linear accelerator with latest FFF technology and it is the first of the kind in Government sector. The day care chemotherapy unit handles 60-65 patients per day.

On the diagnostic front, Digital mammography with tomosynthesis was installed during this period. The equipment was first of the kind in the state and it enhanced the diagnostic accuracy of the early breast cancer. The equipment has high throughput that helps in community projects. First phase of e-health Health information system was implemented .This will enable the patients to get timely service.

The guidelines for attending conferences and workshop helped faculty to attend the conferences through the institution. There were 49 conference presentations on various studies conducted in MCC. Institution conducted 20 continuing education pro-

grams and workshops during this period. There are 89 IRB approved projects and three of them are externally funded ones. Twenty one publications in peer reviewed journals by faculty especially in a compromised situation of lack of post graduates is a commendable achievement. Scientific Advisory Committee meeting was held on 21st May 2016. The committee recommendations were submitted to Government.

The bone marrow transplantation program makes steady strides. The construction of pediatric oncology block is slow paced. The pediatric oncology block is considered as flagship program of the institution. The building is designed as second home for child cancer patients. It is expected that the construction would be complete soon.

The efforts of MCC to have clean hospital and its premises and its venture to have a plastic free environment made it eligible for two prestigious awards. Kerala state pollution control board award and Kerala Suchithwa mission Golden crow award were received. These actually infused more responsibility in the staff and institution to maintain the decorum and satisfy the expectations

The department of community oncology could make significant impact in cancer awareness and cancer control activities in the northern districts. Exhibitions and seminars on cancer were other activities carried out by the department. The association with various local self government bodies helped the process to be effective. Anti-tobacco activities including regular publication of Nethi, Abhayam etc also form the thrust areas.

Hope this report shall provide an overview of the activities of the institution during the aforementioned period. I thank all the members of Governing body, executive committee and various standing committees and the staff of MCC for their invaluable contribution in the growth and development of the institution.

FROM THE DESK OF ADMINISTRATIVE OFFICER



Malabar Cancer Centre (MCC) is an autonomous Centre, under Department of Health & family Welfare, Government of Kerala. The past year clearly reflects the growth and development of MCC and also the physical progress achieved by the Centre in hospital services. Even though we are moving in the right direction, we could have still marched ahead in a bigger way, but was restricted due to non-execution of construction of various major projects of MCC. by the Agency/Consultant, to whom entire construction works and consultancy works were entrusted. Now the construction agency have changed and hopefully the constructions works will be in full swing.

There has also been noticeable improvement in key areas like clinical excellence, patient care, community related programmes etc:- A series of sustainable strategic actions were designed to enhance organizational capabilities and improve patient care. In our journey of continuous improvement our prime task has been to strengthen our clinical framework. This is being carried out by continuous focus on talent, training, processes and

following clinical pathways. We are indeed proud to say that today, MCC occupies a preferred place in many of the clinical areas that it has concentrated. We commend the entire medical team for this fantastic effort which is worthy of great praise

A few drawbacks noticed would be reviewed at year-end and addressed appropriately. During the year priority will be given to enhance the Critical Care Unit, to strengthen Radiotherapy, Imageology, Radiation Physics & Quality control, to set up 3rd Operation Theatre, to enhance Central Sterilization Division, to initiate construction of General Staff Quarters, to initiate construction of 1st Floor of Canteen, to strengthen Health Information Technology, to establish online Database & Journals, to enhance Medical Records Division, to purchase Microscopes & Grossing Work Station for Pathology Division, to construct Ramp to IP Block etc:-

It should be seen that MCC is in a developing phase and the desired goal can be achieved only with the whole-hearted support of all our dedicated staff members.

ABOUT MCC

Malabar Cancer Centre, Thalassery (MCC) is an autonomous institution under Health and Family Welfare Department, Government of Kerala, started with an aim to establish a comprehensive cancer centre, providing the much required oncology care to the population of Northern region of Kerala and neighboring parts of Karnataka and Tamilnadu states and Union Territory of Pondicherry(Mahe). The centre, situated in a beautiful hill top in Kodiyeri in Thalassery Municipality 5km away from town established in 2001. The main objective of the Centre is not only to provide comprehensive cancer care but also to develop as a Research and Training Centre of International standards.

The institution is a tertiary cancer centre which renders its service to society with equal thrust on clinical and translational research, Education and Clinical oncological services. MCC is being developed as a postgraduate institute of oncology. The institution is in the process of developing and establishing a unique Clinical Research department to coordinate clinical research activities. It is our im- mense pleasure to disclose the research association

MCC has with School of Health Sciences, Kannur University, Centre for Electronic Materials Technology, Thrissur and P.S.Vaidhyarathnam Ayurveda College, Kottakkal, HTIC-Chennai, National cancer Grid which are expected to bring in revolutionary changes in the management of cancer. Malabar Cancer Centre has been recognized as Research Institute by Kerala University of Health Science. The control and management of the Society are vested in the Governing Body consisting of 23 members with the Hon'ble Chief Minister of Kerala as the Chairman, Hon'ble Minister for Health as Vice Chairman and Hon'ble Minister for Power as Alternate Vice-Chairman. The routine activities and functions of the Centre are supervised by the Execu- tive Committee, with the Secretary, Department of Health and Family Welfare, Government of Kerala, being the Chairman of the Committee. The members in the Governing Body and Executive Committee are functioning by virtue of their official positions. The institute has grown to have highly sophisticated facilities to provide cancer care. The hospital has very well trained staff, rendering cancer care to the needv.

MISSION & VISION

Mission

Non-compromising Professionalism in Quality of Treatment, Research and Education.

Vision

The development of an exponentially progressing high quality institution with equal trust on clinical care, oncology related education and multifaceted research.

Emblem



Facilities Available

Treatment Facilities

- Two major Operation Theatres
- Minor theatre
- Endoscopy unit
- Laser surgery unit, CUSA, Waterjet dissector, Harmonic scalpel
- · HD Laparoscopy unit
- Videocolposcope
- High End Dual energy Linear Accelerator with Rapid arc(Varian)
- Elite-80 Tele therapy machine
- CMS XiO Treatment planning system
- HDR Brachytherapy &planning system
- CT Simulator
- Conventional Simulator and Ultra Simulator
- Mould room facilities for patient immobilization
- Well-equipped Operation Theatre to perform all major oncological surgical procedures
- Bone marrow transplant unit
- IP &Day care chemotherapy facilities
- · Physiotherapy Division
- Speech and Swallowing Therapy
- Clinical Dietetics and Nutritional Therapy
- Bone marrow transplantation unit-First allo-transplantation for anaplastic anemia in Northern Kerala, first totally free bone marrow transplantation for a multiple myeloma patient in northern Malabar

Radiotherapy machines

- Elite 8o-Tele cobalt
- High end Dual energy Linear accelerator
- HDR Microselectron brachytherapy
- Treats 80-95 patients per day
- High precision radiotherapy- IMRT, IGRT, SBRT

24 Hours Clinical Laboratory Facilities

- · Hematological investigations
- Biochemical investigations
- Cytological Examinations
- Immunological investigations
- Histopathological Examinations
- Immuno Assay-Tumor marker, Hormone detection, Viral diagnosis

Radiological investigations

- MRI Scan
- 4D CT
- Multi Slice Spiral CT Scan
- Ultra Sound Scan
- Digital Mammography machine with stereo tactic biopsy facility
- Digital X-ray
- Portable X-ray machine with 6oMA
- Endoscopic services with Oesophagogastric, Colonoscopic and Bronchoscopic examinations

Diagnostic facilities

- 1. X-ray: GE DX 525 X-Ray Unit was commissioned in 2005 along with Automatic Film Processing Unit. A GE Genius Portable X-Ray machine is also available in the Department.
- Mammography: Has one of the best mammography machine- Hologic Selenia Dimension with 3D mammography, stereotaxic and mammotome biopsy facility. Unit also has CAD facility.
- 3. Ultrasound Scan: Three Ultrasound Scanners available GE LOGIQ 200 Ultrasound Machine, Portable Ultrasound Scanner MUS 602, Color Doppler Ultrasound Scanner (Hitachi EUB).
- 4. Major services includes routine abdominal scans, Doppler,

- 5. CT Scanner: The GE Lightspeed Multi slice CT scanner with GE Advantage Sim Virtual simulation workstations was commissioned in 2007. The major activity includes routine spiral CT scan, CT Angiography, Multi-phase studies, guided biopsies, drainage procedures, pigtail insertion and treatment planning.
- 6. MRI Scanner: HDxT 1.5T Signa 16 Channel GE MRI scan was commissioned in January 2013. The machine has capability for routine imaging, whole body imaging, whole body DWI, endorectal coils for prostate, rectal and cervix imaging with prostate spectroscopy, dedicated breast coils and non-contrast whole body angiography.
- 7. 4D CT Scan
- 8. PACS: Has GE Centricity PACS.
- State of art Clinical Laboratory for all usual tests.
- 10. Histo-Pathology Department for Cytological and Histo-pathological examinations.
- 11. Rooms for General examinations, Gynec examinations, Dental examinations etc., with an attached area for minor procedures.
- 12. Full-fledged Microbiology Laboratory

Intervention Radiology

- USG guided biopsies, drainage, pigtail insertion and brachytherapy planning
- 2. Robot arm assisted RFA

Clinical facilities

- 1. Linear Accelerator (Varian Clinic iX)
- 2. Nucleotron 16 Channel HDR Brachytherapy
- 3. Tele Cobalt 60
- 4. Treatment Planning System
- 5. CT Simulator
- 6. Conventional Simulator
- 7. Mould Room
- 8. Outpatient service is being conducted 6 days a week.
- 9. Average 1200 outpatient visits a week.
- 10. Cancer Palliative Medicine Clinic.
- 11. Recognized institution for possession and supply of Oral Morphine.
- 12. Operation theater well equipped to perform all major surgical procedures

- 13. Endoscopy services with Oesophagogasitric, Colonoscopic and Bronchoscopic examinations.
- Full-fledged Blood Bank with all modern accessories and facilities for component separation.
- 15. Day care chemotherapy ward, Separate general wards for male and female in-patients.
- 16. Semi payments pay wards and single accommodation pay wards
- 17. Post-operative and pre-operative wards are also attached with this.
- 18. 24 hours Pharmacy dispensing all the medicines for cancer patients.
- 19. Tobacco Cessation Clinic
- 20. Stoma Clinic

Supportive Facilities

- 1. Home care services: Home care services provided to patients staying nearby and who are unable to travel to MCC for availing treatment.
- 2. Hospital Library for patients and relatives: A unique Hospital library for patients, their relatives and staff is functioning in the centre since 2005. The library is funded by Kerala State Library Council.
- 3. Tele Medicine Unit: Telemedicine facility has been started in MCC with financial assistance from NRHM and technical assistance from C-DAC and Kerala State IT mission.
- 4. National Knowledge Network connectivity
- 5. Dynamic website www.mcc.kerala.gov.in in English and Malayalam Languages
- 6. Implemented eProcurement System of Govt. of Kerala.
- 7. Two Smart Class Rooms
- 8. 26 acres of elevated greenery land
- 9. 11KV dedicated line, which can drop power up to 2.5MW
- 10. Transformer capacity of 1600KVA
- 11. DG of 250 KVA and 500KVA
- 12. Effluent Treatment Plant with 110 KLD
- 13. Incinerator with capacity of 25KG/hr
- 14. Open well to cater all needs of the Hospital
- 15. Incinerator with capacity of 15kg/hr.
- 16. Canteen for Patients and staff

- 17. Dormitory for bystanders
- 18. Preventive Oncology Facilities
- 19. Cancer awareness classes and early cancer detection camps
- 20. Screening tests like Mammogram & Pap smear.

Patient Welfare Activities

The Patient Welfare Committee was constituted for the smooth functioning of our Patient Welfare Activities has attributed a boost to our patient services and management. The Committee consists of Doctors of different specialties, representatives from Administrative section, Social Scientist and Nursing personnel. The Committee co-ordinates all the welfare activities of the patients who are undergoing treatment at this Centre. It promotes to raise the money for the patient welfare fund from the general public as well as staff members of Malabar Cancer Centre. Majority of the staff members generously donate to this fund. This fund is utilized for the treatment/investigations for the needy patients after proper assessment.

Patient Welfare Schemes

- Comprehensive Health Care Project for Scheduled Tribe patients.
- · Prime Minister's National Relief Fund
- Chief Ministers Relief Fund
- Cancer Suraksha Scheme
- Thalolam
- Sneha Santhwanam
- CHIS PLUS
- PMRS (Pondicherry Medical Relief Society)
- Employees State Insurance Credit facility
- Karunya Benevolent fund

Patient Free Food Scheme:

As most of our patients belong to lower socio-economic strata struggling to earn for their meal, with the financial assistance from philanthropists and like-minded organizations, all inpatients are given food (three times a day) at free of cost.

Patient Welfare Fund:

The Patient Welfare Committee co-ordinates all the welfare activities of the patients who are undergoing treatment at this Centre. It promotes to raise the money for the patient welfare fund from the general public as well as staff members of Malabar Cancer Centre. This fund is utilized for the treatment/investigations for the needy patients after proper assessment.

Hospital Library for Patients and Relatives:

A unique Hospital library for patients, their relatives and staff is functioning in the centre since 2005. The library is funded by Kerala State Library Council.

Home care Services:

Home care services provided to patients staying nearby and who are unable to travel to MCC for availing treatment.

Drug Bank:

Apart from the above a Drug Bank is also formulated for collection of drugs from Doctors in and around Thalassery and also sample medicines issued from various pharmaceutical companies. Such medicines are issued free of cost to the needy poor patients, who are undergoing treatment from this Centre.

Support Groups:

MCC initiates the formation of two supports groups for the welfare and rehabilitation of Breast and Colostomy cancer patients;

1) Thejas: Thejas (Breast Support group) is started on 30-09-2009

President: Smt. Pushpa Antony

Secretary: Sr. Dissy mol

Convener: Dr. Saina Sunil Kumar, Dept. of Cancer Registry and Epidemiology

2) Spandhanam: Ostomy Association started on 21-11-2011

Educational Programmes and activities

With the increased incidence of cancer, more institutions are getting equipped for treatment of cancer. We realize the need for focused training in oncology, especially for medical and paramedical courses. This is a step towards better care for patients in the present milieu. It is already proposed to develop MCC as a Post-Graduate Institute of Oncology.

Regular Academic Programs:

All new cases are presented in the Daily Multi Spe-

cialty Board which are reviewed and decisions on treatment taken accordingly. Interactive discussions on a specific topic are carried out on all Wednesdays afternoon in the Radiation Oncology Cub. All Friday morning, lectures on the recent trends in oncological care by one faculty are carried out in the Centre. On Saturdays morning, Journal club/ lecture/ morbidity meet are carried out in the centre. Apart from the regular academic programs, Continuing Medical Education Program for Doctors and Post-Graduate Students of nearby Medical Colleges are organized by MCC.

Teaching Courses at MCC

Sl No	Course	Duration	University/ Board
1	B. Sc MRT, (Medical Radiology Technology)	4 Years	Kerala University of Health Sciences
2	Basic Certificate Course in Community Palliative Nursing(BCCCPN)	6 weeks	Institute of Palliative Medicine, Kozhikode
3	Certificate Course in Community Palliative in Auxiliary Nursing Course(CCPAN)	3 Months	Institute of Palliative Medicine, Kozhikode
4	Fellowship in Head and neck oncology	1 Year	Institutional fellowship
5	Fellowship Programme in High Precision Radiotherapy	1 Year	Institutional fellowship
6	Fellowship in Surgical Oncology	2 Years	Institutional fellowship
7	Indian Association of Palliative Care Courses		
8	Distance education course in Cancer Pain and Palliative Medicine		

Organization Structure



Governing Body, Executive Committee and other Committees

The control and management of the Society are vested in the Governing Body consisting of 23 members with the Hon'ble Chief Minister of Kerala as the Chairman. The routine activities and functions of the Centre are supervised by the Executive Commit-

tee, with the Secretary, Department of Health and Family Welfare, Government of Kerala being the Chairman of the Committee. The members in the Governing Body and Executive Committee are functioning by virtue of their official positions.

Governing Body (GB): The Governing Body of the Society consists of 23 members.

1	Chairman	Shri.Ooommen Chandy Chief Minister of Kerala
2	Vice-Chairman	Shri.V.S Sivakumar Minister for Health & FW, Kerala
3	Alternate Vice-Chairman	Shri. Aryadan Muhammed, Minister for Electricity, Kerala
4	Member	Shri. Jacob Secretary, Department of Finance, Kerala
5	Member	Shri.K.J.Antony, representing Secretary, Department of Power, Kerala
6	Member	District Medical Officer, Kannur
7	Member	DrEllangovan IAS Secretary, Department of Health & FW, Kerala
8	Member	An eminent Medical Scientist
9	Member	Secretary, Department of Science, Technology & Environment
10	Member	One nominee of the Ministry of Health, Government of India

11	Member	Dr.Raveendran Principal, Medical College, Kozhikode
12	Member	Shri.V.S.Senthil, Secretary- Planning & Economic Affairs Department, Kerala
13	Member	Dr.Radhakrishna Pillai Director- Rajiv Gandhi Centre for Bio technology, Trivandrum
14	Member	Dr.Geetha Director of Medical Education, Directorate of Medical Education, Trivandrum
15	Member & Secretary to GB	Dr.Satheesan.B Director, Malabar Cancer Centre, Thalassery
16	Member	Shri.Kodiyeri Balakrishnan M.L.A. of the Thalassery constituency
17	Member	Prof.K.A.Sarala President, District Panchayat, Kannur District
18	Member	Smt. Amina Maliyekkal Chairman, Thalassery Municipality, Thalassery
19	Member	Shri.M.P.Aravindakshan A public man from North Malabar region (to be nominated by Government of Kerala)
20	Member	One Head of the department nominated from Malabar Cancer centre, Thalassery by the Government.
21	Member	One nominee of the Charitable Society established for rehabilitation and financial assistance for poor cancer patients
22	Member	Dr.B.Radhakrishnan, Principal/Chief Executive Officer of Medical College, Pariyaram
23	Member	Dr.Paul Sebastian Director, Regional Cancer Centre, Trivandrum

Executive Committee (EC): The Executive Committee shall be composed of;

1	Dr.Ellangovan I.A.S. Secretary, Department of Health & Family Welfare, Government of Kerala	Chairman
2	Secretary, Department of Health & Family Welfare, Government of Kerala	Member
3	Shri.E.K.Praksh, Special Secretary, Department of Finance, Government of Kerala	Member
4	Smt.Amina Maliyekkal Chairman, Thalassery Municipality	Member
5	Shri.M.P.Aravindakshan, A public man from North Malabar to be nominated by Government of Kerala Member	
6	Secretary, Department of Planning, Government of Kerala	Member
7	Dr.Paul Sebastian, Director, Regional Cancer Centre, Trivandrum	Member
8	Dr.Satheesan.B, Director, Malabar Cancer Centre, Thalassery	Member/ Convener

Scientific Advisory Committee:

1	Dr. T.G. Sagar, Director, Cancer Institute (WIA), Chennai	Chairperson
2	Dr. Manoj V. Murhekar, Deputy Director National Institute of Epidemiology(ICMR), Chennai Member	
3	Dr. M. Vijayakumar, Director, Kidwai Memmorial Institute of Oncology	Member
4	Dr. R M Nehru, Senior Scientist AERB, Atomic Energy Regulatory Board	Vice chairman
5	Dr. Praveen lal Kuttichira, Dean(Research), Kerala University of Health Sciences	Member
6	Dr. M. Manoharan, HOD, Department of Statistics, University of Calicut Member	
7	Dr. C. Sadasivan, HOD,Department ofKannur University	Member
8	Dr. Shripad D. Banavali, Professor and HOID Department of Medical and pediatric oncology, Tata Memorial Hospital, Mumbai	Member
9	Dr. Satheesan B, Director, Malabar Cancer Centre	Convenor

Other Committees:

A] Internal Committee

1	Administrative Council	
2	HOD Committee	
3	Academic Council	
4	Purchase Committee-General, Medicine	
5	Library Council	
6	Canteen Committee	
7	Waste management Committee	

8	Institutional Review Board	
	i) Scientific Review Committee	
	ii) Institutional Ethics Committee	
9	Data Monitoring and Safety Committee	

Other Committees:

B] External Monitoring Committee

1	Building Committee
2	PBCR Advisory Committee

DEPARTMENTS AND DIVISIONS

Sl. No	Name of the Department	Divisions under the Department
1.	Department of Radiation Oncology	Radiation Oncology DivisionRadiation Physics Division
2.	Department of Imageology	For administrative purpose, this Department presently will be under Department of Radiation Oncology
3.	Department of Clinical Hematology and Medical Oncology	 Clinical Hematology Division Medical Oncology Division Division of Medicine Division of Pediatrics/Pediatric Oncology
4.	Department of Respiratory Medicine and Critical Care	For administrative purpose, this Department presently will be under Department of Clinical Hematology and Medical Oncology
5.	Department of Surgical Oncology	 Surgical Oncology Division Division of Rehabilitation Physiotherapy, Speech and Swallowing therapy Division of Gyenaecology/Gynaecologic Oncology Clinical Nutrition and Dietetics
6.	Department of Clinical Laboratory Services and Translational Research	 Oncopathology Division Molecular Oncology Division Biochemistry Division Microbiology Division Blood Bank and Transfusion Medicine Division Genetics Division(including Cytogenetics)
7.	Department of Cancer Registry and Epidemiology	 Cancer Registry and Epidemiology Division Medical Records Division Health Information Technology Division(Presently under Director) Clinical Research and Biostatistics Division (Presently under Director)
8.	Department of Community Oncology	Community Oncology DivisionTobacco Cessation Division
9.	Department of Onco Anesthesiology	Onco Anesthesiology Division
10.	Department of Cancer Palliative Medicine	Psycho-Oncology and Clinical Psychology DivisionHome Care Services Division.
11.	Department of Dentistry and Rehabilitation	■ Dentistry and Rehabilitation
12.	Department of Engineering and Maintenance	■ Engineering & Maintenance
13.	Department of General Administration	 General Administration Division Hospital Administration Academic Division & Library and Information Science Public Relations and Clinical Services Division Accounts Division Purchase/Store Division & Pharmacy Human Resources and Establishment Division Security Division
14.	Department of Oncology Nursing	Nursing Services Division

MCC Profile at a Glance

•	New Cancer Cases	: 3910
•	Follow up cases	: 47869
•	Non-cancerous Cases	: 1872
•	Non-cancerous cases (follow up cases)	: 2544
•	Major Surgeries	: 1208
•	Minor Surgeries	: 345
•	RT Patients (in fractions)	: 19126
•	Number of Patients RT	: 926
•	No. of Conferences Attended/Presented	: 49
•	Conference/Seminar conducted/Days Observed	: 20
•	IRB Approved Research Projects	: 89
•	Scientific Papers Published	: 21
•	Funded Projects	: 03

Highlights from the year 2015-16

- Installed Second Linear Accelerator, Versa HD
- Installed Kerala's first Breast Tomosynthesis machine
- Implemented Phase I of e-hospital Software of NIC
- Pollution Control Award
- Golden Crow Award

Academic and Research Collaborations

- Research collaboration with Centre for Development of Imaging Technology (C-DIT) in the area of Health Information Technology.
- Center for Development of Advanced Computing & Centre for Materials for Electronics.

DEPARTMENT OF RADIATION ONCOLOGY

Radiotherapy plays a very important role in curing early stage cancer and in relieving symptoms and possibly prolonging life for patients with advanced cancers. Our efforts in the department have always been to offer optimal radiotherapy and comprehensive patient care. Optimal & efficient delivery of treatment not only requires the appropriate infrastructure but also well trained and motivated personnel. Fortunately we are blessed in having all these together.

Dr.Thapesh Bhattacharrya	Assistant Professor
Dr.Vinin.N.V	Assistant Professor
Dr.Joneetha Jones	Assistant Professor
Dr.Greeshma.K.E	Assistant Professor
Dr. Sanudev Sadanandan V P	Assistant Professor
Dr. Kiran P	Assistant Professor
Dr. Shoaib Nawas	Assistant Professor
Dr. Arun S R	Senior Resident



Dr. Geetha.M Associate Professor & HOD

NEW EQUIPMENT ACQUIRED:

- Second Linear Accelerator, Versa HD was installed, commissioned and treatment was started during this period. Treatment of first case in Versa HD was initiated on 15/05/2016.
- Versa HD machine has multiple beam energies [(Xrays 6,10,15 MV), (Electrons 4,6,8,10,12,15 MeV)].
- Along with VERSA HD, Octavius 4D Phantom, Arc Check, Film Scanner, Microdiamond detector, Monacco Treatment Planning System was acquired.

ACTIVITIES & ACHIEVEMENTS

- Conducted CME on Head & Neck Cancers, ART 2015 on September 6th 2015
- Dr Cessal Thomas Kainical, Associate Professor of Radiation Oncology, RCC Trivandrum came for meet the faculty program on recent advances in current management of head and neck cancers on 25/07/2015.
- Dr.Prabhakar, Senior Physicist, Peter Mac Callum Cancer Centre, Victoria, Australia came for meet the faculty programme conducted on 17/10/2015.
- Second batch of Physics interns joined the department from October 2015. They will be doing their internship for one year. The four students will do their project work along with the routine quality assurance and clinical work.
- Four MSc Physics students had done their projects in the department under the supervision of physicists.
- First Batch of BSc MRT students completed their course and internship
- Eleven students from second batch of B.Sc MRT Students undergoing their internship at MCC.

PATIENT SERVICES:

Treatment Given Number		nber
Patients treated with Radiotherapy 2473		73
Treatment on Cobalt	1638	
Palliative Treatments	912	
Radical Treatment	1135	
Treatment on Linear Accelerator	912	
	Clinac ix: 835	Versa HD:77
Number of Rapid Arc	484	
Number of 3DCRT	310	
Number of IMRT	1	
Number of Electrons	40	
Number of SBRT	3	
Number of Hybrid Arc	31	
Treatment with HDR Brachytherapy	75	
Total Sessions Treated	246	

PUBLICATIONS

- Bhattacharyya T, Purushothaman K, Puthiyottil SS, Bhattacharjee A, Muttah G Immunological interactions in radiotherapy-opening a new window of opportunity. Ann Transl Med. 2016 Feb;4(3):51. doi: 10.3978/j.issn.2305-5839.2015.10.44.
- Puthiyottil SS, Bhattacharyya T, Purushothaman K, Muttath G Phase 2 Study of Docetaxel, Cisplatin, and Concurrent Radiation for Technically Resectable Stage III-IV Squamous Cell Carcinoma of the Head and Neck: In Regard to Inohara et al. Int J Radiat Oncol Biol Phys. 2015 Oct 1;93(2):469-70. doi: 10.1016/j.ijrobp.2015.05.031.
- Bhattacharyya T, Purushothaman K, Puthiyottil SS, Muttath G External Beam Radiation Therapy and Abiraterone in Men With Localized Prostate Cancer: Safety and Effect on Tissue Androgens. In Regard to Cho et al. Int J Radiat Oncol Biol Phys. 2015 Nov 1;93(3):719. doi: 10.1016/j.ijrobp.2015.06.028.
- Purushothaman K, Puthiyottil SS, Bhattacharya T, Muttath G Adjuvant Radiation Therapy and Local Control After Surgical Resection in Patients With Localized Adrenocortical Carcinoma: In Regard to Sabolch et al. Int J Radiat Oncol Biol Phys. 2015 Oct 1;93(2):465. doi: 10.1016/j.ijrobp.2015.06.018.
- Vinin NV, Prem SS, Pillai A, Reddy KS, Halanaik D, et al. (2015) Early Cardiac Changes Due to Doxorubicin based Chemotherapy and Radiotherapy in Early and Locally Advanced Carcinoma Breast Patients: an Observational Study. J Nucl Med Radiat Ther S7:004. doi:10.4172/2155-9619.1000S7-004

CONFERENCES/SEMINAR/WORKSHOP

- 1. Multidisciplinary urooncology meet –Prostate cancer symposium held at Punjab institute of medical sciences, Jalandhar, Poster: Patterns of presentations in prostate cancer optimal therapy 2015
- 2. Tata memorial hospital women cancer initiative conference, Oral presentation: Cervical cancer chemoradiation in elderly
- 3. Aroicon 2015 lucknow, Poster presentation: Impact on laryngectomy and tracheostomy free survival in laryngopharyngeal cancer patients treated with different schedules of concurrent chemoradiation

- 4. "Basic Techniques in Molecular Biology in Clinical perspective"- 2016 held at Malabar Cancer Centre, Thalassery from 25th -27th September 2015
- 5. ISMPO-ISO 2015 Conference held at Mumbai in November 2015 and did oral & poster presentation on 'An audit of pathological response to Paclitaxel and Trastuzumab in Her 2 Neu locally advanced Carcinoma Breast patients'
- 6. 5th Biennial International Metronomic & Antiangiogenic Meeting held at TMH, Mumbai in May 2016 and presented a poster on 'An audit of results of a triplet metronomic chemotherapy regimen incorporating a tyrosine kinase inhibitor in recurrent/ metastatic head & neck cancer patients.
- 7. International Workshop on Precision Radiotherapy organized by RCC, Thiruvananthapuram in September 2015.
- 8. CME on Lymphomas conducted by Kerala Chapter of Association of Radiation Oncologist of India held at Trivandrum in August 2015.
- 9. Pre Conference workshop/Annual meeting of Kerala Chapter Association of Radiation Oncologist of India held at Kochi in April 2015.
- 10. Workshop on "Basic Techniques in Molecular Biology in Clinical perspective"- 2016 held at Malabar Cancer Centre, Thalassery from 30th September to 2nd October 2016.
- 11. AMPICON 2015, Trivandram, Poster: Combined VMAT AND 3DCRT for the Esophageal Carcinoma over VMAT and 3DCRT
- 12. AMPI conference, Trivandrum, November, 2015 Poster: Out of field photon dose measurement for VMAT Head and neck Cancer using 2D array.
- 13. Monaco Treatment planning system Training, Chennai, ,November 2015

CONFRENCE/WORKSHOP CONDUCTED

ART 2015, Malabar Cancer Centre, Thalaassery Arc2015, Malabar cancer centre, thalassery

RESEARCH PROGRAMS

Completed projects

- 1. An audit of pathological response to Paclitaxel and Trastuzumab in Her 2 Neu positive locally advanced Carcinoma Breast patients .Dr Vinin N V, Dr Joneetha Jones, Dr Geetha M
- 2. An audit on pathological response to Paclitaxel and Carboplatin in Triple negative Bresat Cancer Patients . Dr Vinin N V, Dr Joneetha Jones, Dr Geetha M
- 3. Patterns of presentations in prostate cancer optimal therpy Dr.Geetha.M, Dr.Tapesh Bhattachayya, Dr.V inin.N.V, Dr. Joneetha Jones, Dr. Kiran.P, Dr.satheesan B
- 4. Impact on laryngectomy and tracheostomy free survival in laryngopharyngeal cancer patients treated with different schedules of concurrent chemoradiation Dr.Geetha.M, Dr.Tapesh Bhattachayya, Dr.V inin.N.V, Dr.Joneetha Jones, Dr. Greeshma.K.E, Dr.Aruna.S.R, Silpa Ajaykumar, Suja.C.A,Resmi.K.Bharathan.
- 5. Out of field photon dose measurement for VMAT Head and neck Cancer using 2D array. Silpa Ajaykumar
- 6. Simultaneously Integrated boost versus sequential VMAT treatment plans for head and neck cancers-Dosimetric study. Suja. C.A
- 7. Dosimetric dependence of volumetric modulated arctherapy of head and neck cancers on collimator angle, Resmi.K. Bharathan

STAFF

Sl. No	Name	Designation
1	Dr. Geetha.M	Associate Professor
2	Dr.Vinin.N.V	Assistant Professor
3	Dr.Joneetha Jones	Assistant Professor
4	Dr.Greeshma.K.E	Assistant Professor
5	Dr Sanudev Sadanandan V P	Assistant Professor
6	Dr. Kiran P	Assistant Professor
7	Dr. Shoaib Nawas	Assistant Professor
8	Dr. Arun S R	Senior Resident
9	Dr.Syamkumar S A	Assistant Professor in Radiation Physics
10	Mrs. Silpa Ajaykumar	Lecturer in Radiation Physics
11	Mrs. Suja C A	Lecturer in Radiation Physics
12	Mrs. Resmi K Bharathan	Lecturer in Radiation Physics
13	Mrs. Soumya N M	Lecturer in Radiation Physics
14	Mr Arun Kumar.E.S	Dosimetrist
15	Mrs.SrijiSoman	Technician
16	Mrs.Rijisha	Technician
17	Mr.Nijeesh.P.T	Technician
18	Mr.RejinishKumar.O.A	Technician
19	Mr.Gibesh.K.P	Technician
20	Mrs. Dhanya.V	Technician
21	Mrs.Beena.P.K	Technician
22	Mr. Harshal	Technician
23	Mr.Sandeep	Attender/Mould Room Assistant
24	Mr. Sujith	Attender

DEPARTMENT OF IMAGEOLOGY



Dr Satheesh Babu **Assistant Professor**

Dr Satheesh Babu	Assistant Professor
Dr Sarath K E	Lecturer

The influence of diagnostic and therapeutic radiology in the field of oncology has been immense with newer technologies finding its way in to the field. One or other modality of imaging are used appropriately depending on the intent of the treatment. Accurate and early diagnosis is the only way at present to cure cancer and good clinico-radiological skill plays an important role in this. This speciality has slowly started diversifying in to many sub specialities and one of the important subspeciality which has influenced oncology is interventional radiology. It is not only important in the therapeutic aspect but also in palliation.

New imageology block was inaugurated in 2008. In the initial phase, department acquired 4 slice CT scan and a Doppler machine. Later, the department acquired state of the art machines like digital mammogram with 3D tomosynthesis, Digital radiography, C-arm, Maxio robot for guidance in interventional procedures and a Radio frequency ablation machine. The department of Imageology has seen a tremendous increase in the number of diagnostic imaging and interventions performed in the last year.

ACTIVITIES AND ACHIEVEMENTS

- Developed protocols for CT examination of different organ cancers. This has increased the throughput with very minimal technical and manual error. CT guided procedures like FNACs, biopsies, aspiration, pigtail insertion and RFA has become routine part of the practice. Angiograms and multi phase studies are done routinely adding to better quality diagnostic services to the clinicians. Statistics are given below.
- 2. MRI which completed its installation in Jan 2013, saw a steady increase in the number
- of cases and its statistics is given below. Implemented standard protocols for Ca tongue, Ca rectum, MR mammogram, MR angiogram and whole body imaging.MR guided RT planning protocols were developed with the help of department of Radiation Oncology.
- Installed Kerala's first Breast tomosynthesis machine. Doctors and female technichians in the department were trained by Hologic engineers from Belgium on image acquisition and breast interventions. Breast interventions include stereotactic biopsy, wire localization and vaccum assisted biopsy. Following installation

- , more than 7000 3D mammogram has been done. Images are of excellent quality helping us in detecting lesion in very early stage. Difficult cases were complimented by MR mammogram done using 16 channel HDxT 1.5 T MRI machine. Suspicious non palpable lesions were biopsied by either stereotactic technique or by wire localizations. Number of wire localizations has also increased in recent times with nearly 20 % positivity rate. Community screening mammogram data was presented in ISRT national conference by our technologist.
- 4. Towards the end of August 2013, we acquired Starbust radiofrequency ablation system. RFA is a minimally invasive procedure in which a thin needle electrode is inserted into an unresectable liver lesion under ultrasound or CT guidance. Electrical energy is delivered through the electrode to the lesion which produces intense vibrations within the cells, killing the cells when lethal temperature is reached. Number for patients referred for minimally invasive liver interventions has seen a steady rise with more references coming from outside hospitals.
- 5. In December 2013, we acquired Maxio Inter-

- ventional Radiology Assistance platform from Perfint Healthcare Ltd. It helps to place biopsy or RFA needle in difficult to assess areas with less effort. With one planning CT, it is possible to target a lesion in anatomically inaccessible area with less radiation, less trauma due to repeated needle placement and greater accuracy . Soon after its installation we have done one RFA and few biopsies. Data and an e poster was presented in 68 th Annual Conference of IRIA conducted in Kochi from 29 th Jan to 2nd February, 2015. Robotic procedures are gaining popularity due to its accuracy and minimal complication rate.
- 6. Department faculty is also involved in conducting classes and internal assessment for 1st, 2nd and 3rd year BSc MRT students. Nearly 300 hours are dedicated for classes. Regular teaching session is also conducted for head and neck fellows and BSc MRT interns.
- 7. Zeihm C arm system is at present used for swallow studies and urological and orthopaedic oncological surgeries. There has been steady increase in the number of VFS performed in the department.

PATIENT SERVICES

Investigations	Number
No.of X rays	4535
USG	1012
Mammogram	1599
CT	4789
MRI full study	1401
MR RT planning	155
MRI screening studies	339
USG guided biopsy	63
USG guided FNAC	61
USG guided aspiration	23

5
326
5
2
9
22
55
95
4

PUBLICATIONS

1. Nair CK, Bhattacharjee A, Raghavan V, Babu S, Balasubramanian S. SC. Thromb Res[internet], Elsevier B.V; 2015; Available from:http://dx.doi.org/10.1016/j.thromres.2015.09.0

CONFERENCES/SEMINAR/WORKSHOP

• Has undergone training in Basic Life Support and Advanced Cardiovascular Life Support programme of American Heart Association conducted by Indian Institute of Emergency Medical Services, Thalassery

- in MCC on July 10th to July 12th ,2015
- Has participated in ICH-GCP training conducted in MCC on 8th August, 2015
- Gave a presentation on CT and MRI of head and neck region: Technical aspects and anatomy in the CME conducted by MCC on head and neck cancer on 06/09/2015
- Gave a talk on "Mammography An introduction to nurses" in CNE on Early detection of cancer- Challenges, conducted by MCC on 13/12/2015
- Was invited as faculty in Amrita Head and Neck Allied Specialities Meet 2016, held at Amrita Institute of Medical Sciences on 5,6 and 7th of February 2016. Gave lecture on two topics – Basics of CT and PET CT and Radiology of skull base and paranasal sinus tumours
- Has chaired a session on mammogram in

KIRAN 2016, 34th Annual Conference of Kerala State Chapter held at Chamber of commerce , Kannur on 19th and 20th , March 2016

RESEARCH PROGRAMS

Ongoing projects in MCC

Retrospective audit of 3D mammogram detected clinically non palpable BIRADS 3,4 and 5 breast lesion.

Completed projects in MCC

- Audit of community based mammographic screening from a tertiary cancer center
- Signal intensity ratio cut off in inphase/opposed phase imaging of spine, for the characterization of benign vs malignant lesions – A pilot study
- Perfusion MRI in the evaluation of brain lesions
 An institutional experience

STAFF


Sl. No	Name	Designation
1	Dr Satheesh Babu	Associate Professor
2	Dr Sarath K E	Lecturer
3	Sheena Pratap	Technician
4	Sindhu	Technician
5	Adarsh	Technician
6	Greeshma	Technician

7	Vini Raveendran	Technician
8	Fasna	Technician
9	Rashid M	Technician
10	Muhammed Irshad	Technician
11	Nimmya P	Technician
12	Shamna P	EDP Assistant



DEPARTMENT OF CLINICAL HAEMATOLOGY & MEDICAL ONCOLOGY

	,
Dr Chandran K Nair	Associate Professor & H.O.D
Dr Praveen Kumar Shenoy	Senior lecturer, Medical oncology
Dr Manu Prasad	Senior lecturer, Medical oncology
Dr Vineetha	Assisstant Professor, Pediatrics
Dr Jithin TK	Assisstant Professor, Pediatrics
Dr Amith Sreedharan	Assistant Professor, Pulmonology
Dr Sumi	Lecturer, Medical Oncology
Dr Anju R Kurupp	Lecturer, Medical Oncology



Dr Chandran K Nair Associate Professor & HOD

PATIENT SERVICES

O.P.D			
Total attendance in Hematology OPD	7996		
New Cases in Hematology OPD:	624		
Hematopoetic Stem cell transplantation:			
Total attendance in Medical Oncology(solid tumors) OPD	12916		
New cases in Medical oncology OPD	352 NMC: 70		
Total attendance in Pulmonology OPD:	3135		
I.P consultations –Pulmonology:			
Procedures done (O.P + I.P):			
Bone Marrow aspiration/biopsy	356		
Lumbar puncture with Intrathecal drug administration	245		
Bronchoscopy	81		
Endobronchial biopsy	12		
Bronchoalveolar lavage	22		
ICD insertion	9		
Pleural tap	139		
Pleurodesis	2		
Pulmonary function test	170		

Intensive Chemotherapy administered in Clinical Hematology (I.P)-:		
7+3 Induction Chemotherapy	20	
AML BFM 98 Induction	2	
FLAG salvage chemo	5	
High dose Cytarabine	21	
AML BFM 98 Consolidation	8	
FCR	7	
ALL Induction (Adult)	16	
ALL Induction (Pediatrics)	15	
ALL REZ BFM 85 relapse protocol	10	
High dose MTX	52	
HyperCVAD	12	
APML Induction	6	
BMT unit statistics:		
Allogenic HSCT	5 (Haplo = 2)	
Autologous HSCT	11	

PUBLICATIONS

Chandran K. Nair, Atanu Bhattacharjee, Vineetha Raghavan, Satheesh Babu, Satheesan Balasubramanian Impact of thrombosis on standard treatment in solid tumors Accepted for publication in Thrombosis Research.

ACTIVITIES & ACHIEVEMENTS

Classes for nurses:

- Steroids in hematological malignancies- (Dr Vineetha)
- Cytarabine in treatment of AML (Dr CKN)
- "Vinca alkaloids" by Dr Vineetha on 5th and 19th August.
- "Nitrogen mustards" by Dr CKN on 13th and 26th August.
- "Thiopurines" by Dr Vineetha on 17th and 30th September.
- "Melphelan" by Dr CKN on 9th and 21st October
- "L-asparaginase" by Dr Vineetha on 15th and 29th October
- "AML-overview" by Dr CKN on 14th and 28th Jan
- "ALL-overview" by Dr Vineetha on 21st Jan
- Dr CKN took class on "Hematopoetic stem cell transplantation –overview" for MSc Nursing

students

Combined Academic session:

Febrile neutropenia-management- Dr Vineetha

- Topic presentation by Dr Chandran K Nair on "Cancer genetics and its impact on hematological malignancies" for academic staff on 25th August
- Topic presentation by Dr Hari on "Electrolyte abnormalities"
- "Systematic approach to assessment of sick child and Management of shock" by Dr Vineetha
- Dr CKN on "key studies in ASH MEETING 2015"

Unit topic presentations

- Topic presentation by Dr Mohandoss on "Approach to Autoimmune Hemolytic Anemia" on 29th September
- Topic presentation by Dr Harikrishnan on "Approach to Anemia"
- Topic presentation in unit by Dr Shimna on "Approach to Thrombocytopenia"
- Topic presentation in Combined Academics session by Dr Shimna on "Tumor lysis syndrome"
- Class for junior residents by Dr Vineetha on "Febrile neutropenia"
- Class for junior residents by Dr CKN on "Acute leukemia-treatment overview"

- Class for Junior residents by Dr Vineetha on "Pediatric ALL"
- Topic presentation by Dr Arun (Junior resident) on the topic "Diagnosis of Myeloma" on 25th Jan
- Topic presentation by Dr Fawas (Junior resident) on the topic "Treatment of Myeloma" on 25th January.
- Topic presentation by Dr Arun (Junior resident) on the topic "Approach to Shock"
- Topic presentation by Dr Fawas (Junior resident) on the topic "Approach to respiratory distress"
- Topic presentation for junior residents by Dr Vineetha on the topic "Febrile neutropenia"
- Topic presentation for junior residents by Dr Mohandoss on the topic "AIHA"
- Topic presentation for junior residents by Dr Mohandoss on the topic "TRANSFUSION RE-ACTIONS"

Training programmes:

- Dr Amal Abraham (Junior Resident, department of Psychiatry, KMCH, Anjarakkandy) was posted for two weeks in the department in April 2015 and participated in research.
- Dr Zoheb Raj –junior resident, department of psychiatry, KMCH, Anjarakkandy was posted in the unit from Oct 1st to Oct 15th
- Dr Harikrishnan and Dr.Shimna –junior residents, department of Medicine, ACME, Pariyaram were posted in the unit from 16th October 2015 to 15th November 2015
- Dr Arun and Dr Fawas- junior residents, department of Medicine, ACME, Pariyaram were posted in the unit from 16th January 2016 to 15th February 2016

Other activities:

Organized children's day celebrations at MCC on Nov 14th for children who have completed treatment or are currently on treatment at MCC.

CONFERENCES/SEMINAR/WORK-SHOP:

• AROI Kerala chapter state conference on

- 18th,19th April attended by Dr Vinin NV and Dr Joneetha in April 2015
- Continuing Nursing Education programme on Leukemia (HAIMA 2015) conducted on 3rd May at Seminar Hall, MCC by Department of Nursing, MCC in conjunction with Dept of CHMOG,MCC
- Dr CKN and Dr Vineetha participated in the CNE as Faculty
- Dr Amith attended Pulmocon 2015 on May 8th,9th,10th
- Dr Amith Sreedharan and Dr Vineetha Raghavan attended PALS provider course at IIEMS, Kannur on 19th and 20th August.
- Dr CKN attended ASCO submeeting as panelist in a panel discussion at Hyderabad on "Thrombosis in Cancer".
- Dr CKN participated as faculty in lymphoma update at Calicut and gave a lecture on "Newer molecules in NHL"
- Dr Amith Sreedharan attended ACLS Instructor course at IIEMS, Kannur on 12th, 13th September.
- Dr Vineetha Raghavan attended MTH Criticare update (Sepsis CME) on 12th and 13th September as delegate.
- Dr CKN participated as panelist in panel discussion on CML on world CML day at Calicut (on 18th September)
- Dr CKN attended Hematocon (IAP-pediatric hemato-oncology chapter State conference) at Kochi on 20th September as faculty. Delivered lecture on "ITP in children"
- Dr Vineetha and Dr Amith Sreedharan attended "Mini respire" - a workshop cum CME on pediatric respiratory illnesses organized by IAP Thalassery on 20th September.
- Dr CKN attended workshop in molecular pathology (genetics workshop) on 25th,26th and 27th September at MCC as delegate.
- Dr CKN attended Panel discussion on controversies in Myeloma as faculty at Mumbai on 17/10/2015
- Dr Vineetha attended workshop in HLA typing and Flowcytometry for CD34 enumeration at MCC, Thalassery on 31st October
- Dr CKN attended HEMATOCON 2015 at Bangalore in Nov 2015 as delegate and presented

- a poster on "Impact of thrombosis on standard treatment in solid tumors "
- Dr CKN attended Transfusion Medicine CME at MCC, Thalassery on 1st Nov 2015 as faculty and presented the topic "Transfusion support in hematological malignancies"
- Dr Vineetha attended Transfusion Medicine CME at MCC, Thalassery on 1st Nov 2015 as delegate.
- Dr Vineetha attended PHOCON 2015 at Pune in Nov 2015 as delegate and presented the following posters:
- An Audit of Febrile Neutropenia in children with Acute leukemia treated at a tertiary Cancer Centre in South India
- Hemophagocytic lymphohistiocytosis in a child with ALL
- Dr CKN attended ASH 2015 meeting at Florida as delegate.
- Dr CKN attended the meeting Best of ASH 2015 at Hyderabad as faculty
- Dr CKN presented the topic "Myeloma" in Kannur ortho club on 15th Jan 2015
- Dr CKN attended Coagulation workshop at Jubilee Mission Medical College ,Thrissur as fac-

- ulty and presented the topic "Platelet function disorders"
- Dr CKN attended Indian Stem Cell Transplant Registry meeting in Vellore

RESEARCH PROGRAMS


- profile of DVT in Ca patients treated at MCC
- Nontransplant Treatment Outcomes with Generic Novel Agents in Newly Diagnosed Multiple Myeloma Patients Chandran K Nair, Vineetha Raghavan, Atanu Bhattacharjee, Satheesh Babu, Sangeetha Nayanar
- Anxiety, Depression, Somatic Symptoms and Fear of Recurrence in Multiple Myeloma Survivors: A Institution Based Cross Sectional Study Sajeev Kumar PB, Chandran K Nair, Vineetha Raghavan, Zoheib Raj
- Quality of life and need assessment among Multiple Myeloma Survivors: A Institution Based Cross Sectional Study Sajeev Kumar PB, Chandran K Nair, Vineetha Raghavan, Zoheib Raj
- An Audit of Febrile Neutropenia in children with Acute leukemia treated at a tertiary Cancer Centre in South India. Vineetha Raghavan, Chandran K Nair, Amith Sreedharan, Guffran Ahammed, Sajini Samuel, Satheesh Babu, Sangeetha Nayanar

STAFF

Name	Designation
Dr Chandran K Nair	Associate Professor and H.O.D
Dr Praveen Kumar Shenoy	Senior lecturer, Medical oncology
Dr Manu Prasad	Senior lecturer, Medical oncology
Dr Vineetha	Assistant Professor, Pediatrics
Dr Jithin TK	Assisstant Professor, Pediatrics
Dr Amith Sreedharan	Assistant Professor, Pulmonology
Dr Sumi	Lecturer, Medical Oncology
Dr Anju R Kurupp	Lecturer,Medical Oncology

DEPARTMENT OF SURGICAL ONCOLOGY

Dr Satheesan B	Professor & Director
Dr. Syam Vikram	Associate Professor
Dr Sajith Babu TP	Associate Professor
Dr Sampada Dessai	Assistant Professor
Dr Shiva Kumar	Assistant Professor
Dr Nizamudheen (on study leave)	Assistant Professor



Dr. Sajith Babu T.P.Associate Professor

The department of Surgical Oncology had a fruitful year during the period of April 2015 to March 2016. The academics of the department was strengthened. With the addition of new fellowship in Surgical Oncology and Gynaecologic oncology, the trainees in the department increased. This also helped in improving the academic milieu. Daily academics and presentation, regular grand rounds with discussions on Saturdays etc were the new additions.

For easy management the department was divided into three divisions. This includes: Head and neck division (HN), Gastrointestinal, Urology and extremities division (GE) and Gynaec, Breast division (GB). Plans for further strengthening the equipment and infrastructure in the department were also made. These plans are underway.

Starting of the department of anesthesiology under the permanent anesthesiologist and separating the staffs in OT and surgical ICU under this was a major change that happened in this year. All the support and efforts were made to strengthen the critical care in the hospital. New protocols were introduced and new management algorithms were made.

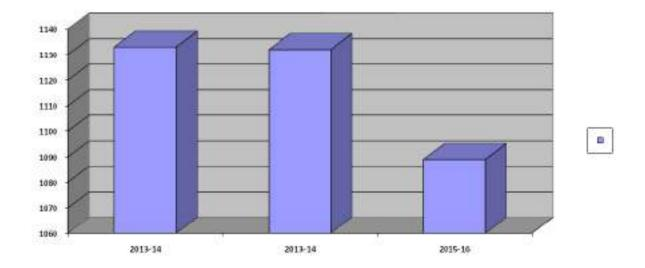
ACTIVITIES & ACHIEVEMENTS

PATIENT SERVICE:

1. Total Number of Major Surgeries Performed: 1089

Site	Site	Number
1.	Head and Neck	384
2.	Breast	318
3.	GIT+ Gynecology + Urology	150
4.	Urology	46

5.	Gynecology	130
6.	Bone & Soft tissue	56
7.	Thoraccic	04
8.	Neurosurgery	01



2. Total Number of patients seen in OPD: 36702

Site	Site	Number
1.	New Patients	2938
2.	NMC Patients	1338
3.	Review Patients 2739	
	TOTAL	31667

4. Total number of endoscopies done

Site	Site	Number
1	DLDP	1152
2	OGD	535
3	Bronchoscopy	62
4	Colonoscopy	242
	Total	1992

3. Minor Surgeries done:

Site	Site	Number
1	Tracheostomy	25
2	Biopsy	198
3	Orchidectomy	18
4	Flap	38
5	Debridement	15

PUBLICATIONS


- 1. Mathai A, Balasubramanian S, Babu S. Oral Commissure Defect Reconstruction with Modified Biflanged Submental Artery Island Flap. Int J Head Neck Surg 2015;6(1):38-40.
- 2. S Thiagarajan, TPS Babu, S Chakraborthy, VM Patil, A Bhattacharjee, S Balasubramanian Head and Neck cancer in geriatric patients: Analysis of the pattern of care given at a tertiary cancer care centre,. Indian Journal of Cancer DOI:10.4103/0019-509X.176734
- 3. Nayanar, Sangeetha K, Shiva Kumar T, M K Aswathy, Sajith Babu S, and A Sithara. "Case Report Eccrine Porocarcinoma: A Challenging Case Series" Scholars Journal of Applied Medical Sciences (SJAMS) ISSN 2320-6691 (Online) Sch. J. App. Med. Sci., 2016; 4(3E):1003-1007

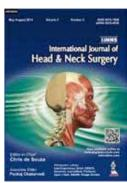
CONFERENCES/SEMINAR/

WORKSHOP

Conferences Conducted

- 1. NUTRIC 2016- continuing nutrition education programme on nutrition of critically ill patients on 28th Feb 2016.
- 2. Essentials of stoma care" along with dept of palliative care & Nursing.





 KASO meet- Second peripheral meet of Kerala Association of Surgical Oncologist in Oct 2015
 Overview of Gynaecologic Cancers and Recent

Conferences presentations:

Advances

- Poster presentation on "Oncological safety of submental artery island flap in defects after oral cancer surgery" by Dr. Sajith Babu, at 15th National conference of FHNO held at Nagpur on 11-13th Sept 2015.
- ii. Poster presentation on "Visual correlation of intraoperative nodal gross finding with histopathology in No, N1 neck in head and neck cancer a prospective study" by Dr. Sajith Babu, at 15th National conference of FHNO held at Nagpur on 11-13th Sept 2015.
- iii. Poster presentation on "Assessment of the morphology tumour front in tongue cancer using MRI and its surgical implications" by Dr. Hamsa Nandini, at 15th National conference of FHNO held at Nagpur on 11-13th Sept 2015.
- iv. Poster presentation on "Use of local flaps in oral cancer reconstruction in the era of free flaps" by Dr. Shivakumar, at 15th National conference of FHNO held at Nagpur on 11-13th Sept 2015.
- v. Poster presentation on "Implication of soft fac-

- tors in oral cancers" by Dr. Shivakumar, at 15th National conference of FHNO held at Nagpur on 11-13th Sept 2015.
- vi. Poster presentation on "Is chemoradiation indicated in patients with multiple nodes without extracapsular extenson in oral cancer" by Dr. Atul Singh, at 15th National conference of FHNO held at Nagpur on 11-13th Sept 2015.
- vii. Dr. Adarsh presented a paper on role of surgery in carcinoma cervix patients – audit from tertiary cancer centre at gynaec oncology conference at Delhi.
- viii)Dr. Shamna Mohammed presented E Poster on "Feasibility of sentinel node biopsy in breast cancers in rural setup" at annual meet of IASO.
- ix) Dr. Shamna Mohammed presented at the free paper session on "Initial experience with intraoperative extracorporeal autogenous irradiated bone grafts for functional limb salvage surgery in extremity osteosarcoma".

Training:

- i. Trained 34 students during this period who had come for posting in the department.
- ii. Conducted training programme, KAHANI-Know About Head And Neck cancer Initiative, a comprehensive training programme for postgraduate students for a week from 22/6/15 to 26/6/15. Two candidates participated in the programme.
- iii. Conducted KAHANI training to a doctor from Hyderabad

AWARDS

- a. Dr. Atul Singh got selected for travelling fellowship from Foundation of Head and Neck Oncologists of India, for two months.
- b. Second prize in Poster presentation on "Implication of soft factors in oral cancers" by Dr. Shivakumar, at 15th National conference of FHNO held at Nagpur on 11-13th Sept 2015.
- c. Dr. Shamna Mohammed was among first 15 winners of the E Poster session & awarded a prize money of INR 5000/= by IASO for the poster presentation "Feasibility of sentinel node biopsy in breast cancers in rural setup".
- d. Dr. Shamna Mohammed was among first 15

winners of the Free paper session & awarded a prize money of INR 5000/= by IASO for the paper presentation on "Initial experience with intraoperative extracorporeal autogenous irradiated bone grafts for functional limb salvage surgery in extremity osteosarcoma".

RESEARCH PROGRAMS

Ongoing projects

 Retrospective survival analysis of head and neck cancer patients- Dr. Sajith

- 2. Audit of endometrial cancers- Dr. Sampada.D
- 3. Audit of ovarian cancers- Dr. Sampada.D
- 4. Predictive value of ACCI in oncological patients undergoing pelvic surgeries Dr. Sampada.D
- 5. Retrospective analysis of cancer cervix patients treated with surgery Dr. Adarsh D
- 6. Prospective study of ayurvedic medicine to prevent radiation induced mucositis- Dr Sajith

DIVISION OF REHABILITATION PHYSIOTHERAPY



Smt. Roopa Physiotherapist

CONFERENCES & PROGRAMMES ATTENDED

- Faculty in KAPS MEET at Guruvayoor "ROLE OF PHYSIOTHERAPY IN ONCOLOGY-PRACTICAL APPROACH" on April 26, 2016.
- 2. Education class IRPC Medical Camp role of Oncology in Gedeatric Patients on August 19, 2015.
- 3. Participated as delegate in Continuous Nutrition Education Programme.
- 4. Participated in panel discussion 'PINK RIBBON DAY" on October 2015.
- 5. Participated as a delegate in CNE -stoma care.

ARTICLE

1. Wrote Article in Arogyamasika Role Of Physiotherapy in Oncology, March 2016.

SPEECH AND SWALLOWING DIVISION



Shri. Aneeth Speech therapist

A speech language pathologist is a medical professional specifically trained to diagnose and treat speech, language & swallowing disorders.

Here at MCC we provide expert swallow and speech pathology services on both inpatient an out patient basis. Doing swallowing and speech rehabilitation

of head and neck cancer patients

Inpatient/Outpatient, Diagnostic and Therapeutic Services provided

- 1. Counseling- Pre and post treatment counseling
- 2. Swallowing assessment- Clinical, subjective

- and objective
- 3. Swallowing therapy- Postures , maneuvers and ROM exercises
- 4. Speech therapy- Alaryngeal speech training
- 5. Voice therapy
- 6. Pure tone audiometry

ACTIVITIES

We are seeing the patient with head and neck at their various stages of medical assessment & giving treatment accordingly:-

Pre treatment

 At MCC we are counseling the patients and family members regarding the implications of planned treatment for speech, voice & swallowing functions.

- Informal assessment of articulation and voice skills.
- Swallowing assessment (bedside/FEES/videofluroscopy).

During treatment

Radiotherapy in combination with chemo or alone may produce tissue changes that resulting in alteration in speech, voice or swallowing...

 At MCC we are providing oral motor, laryngeal or pharyngeal exercises in an attempt to strengthen and maintaining range of motion, presicion & mobility of the structures needed for voice, speech & swallowing.

Post treatment

Speech/voice & swallowing function will be af-

fected by the extent of resection, the type of reconstruction & the added affect of radiotherapy and chemotherapy.

At MCC we are assessing the functional communication skills with provision of appropriate treatment and also assessing or reassessing the swallowing function with provision of appropriate treatment including the use of specific swallowing maneuvers & postures, swallowing therapy focusing on the use of specific oral,laryngeal/pharyngeal exercises.

PUBLICATIONS

An article about Speech and swallowing function after tracheostomy and things to consider in a book namely "Arbudhavum swandhana paricharanavum" Published by state institute of languages, kerala, thrivananthapuram on November 2015.(author-MCC)

PATIENT SERVICES

Speech consultation	1025
Swallowing therapy	881
Swallowing assessment	404
Speech therapy	286
Total	2596
videofluroscopy	90

CONFERENCES, SEMINAR, WORK-SHOPS AND PRESENTATIONS

- Attended and actively participitated in the 8th annual conference of Indian speech and hearing association- kerala state branch held on 12th & 13th September 2015, at sulthan bathery, wayanad, kerala.
- Attented and actively participated in the seminar on 'voice disorders & its management" held on 15th and 16th of may 2015 at Baby memorial Hospital, Calicut kerala.
- Attented a one day seminar on management of voice disorders and laryngectomy on 19th april,2015 organized by the department of speech language pathology, mar thoma college of special education, kasargod.
- Parcipated in amritha head and neck allied specialities meet- 2016 february held at Amritha

- institute of medical sciences, kochi.
- Attended CME on swallowing disorders organized by the department of ENT, govt medical college Alappuzha on 24.05.2015.
- Participated in the continuing nutrition education programme Nutric 2016 held at Malabar Cancer centre on 28.02.2016.

RESEARCH PROGRAMMES

 Speech and swallowing outcomes in oral cancer patients undergoing segmental mandibulectomy with free fibula flap reconstruction in comparison to soft tissue(one among the co investigator)

FACILITIES AVAILABLE

1. Swallowing Therapy and speech therapy out pa-

tient room and evaluation tools

- 2. Videofluroscopy
- 3. FEES
- 4. Pure tone audiometry

Educational programmes and courses

Giving swallowing and speech rehabilitation training to BASLP students from Marthoma

college of speech and hearing -kasargode from 20/09/2012 onwards.

The current and future visions of the divisions

- To continue providing quality service to the patients
- To start a certificate course on Dysphagia rehabilitation following head and neck cancers
- Growth of the department

DIVISION OF CLINICAL NUTRITION AND DIETETICS



Ms. Reena C.

CONFERENCES & PROGRAMMES ATTENDED

- 1. Training given to staff of Asryaya foundation, kodiyeri to start new Enteral feed unit for Oncology patients, who are undergoing treatment at Malabar Cancer Centre.
- 2. Given education class for Doctors at MCC in the Topic Nutrition in Cancer Patients on 23/07/2015
- 3. Organized and conducted EDU CAN- 2015 on 19/9/2015 for educating canteen staff.
- 4. Participated as a faculty in Continous Nutrition Education Programme Diet In Colostomy on 16/1/16.
- 5. Participated and handled a topic Role of Diet in Cancer at Panunda, Thalasery , public awareness programme.
- 6. Participated in Jothydev's professional Education Forum Annual Diabetes Global Convention 2016 on August 20 and 21 st 2016.
- 7. Panel discussion Member for Pink ribbon day October 2016.
- 8. Participated in Panel discussion for a programme organized by Palliative department at Dharmadam resort for colostomy patients.
- 9. Awareness class Arogya paripalanam bhakshanathiloode on 28/November 2015 at koyyatil- public awareness programme
- 10. Organized and conducted a conference and pre conference work shop NUTRIC -2016 on 27 th February 2016.

- 11. Faculty for NUTRIC 2016 and handled the topic Diet in Diabetic Mellitus.
- 12. New course Fellowship in Nutrition Oncology started at Clinical Nutrition Division under Surgical Oncology on 10/3/2016
- 13. Conducted a awareness class for canteen staff regarding Personnel and Food hygiene by Dr.Snany Surendran
- 14. Faculty for CNE organized by Oncology Nursing Department of MCC on growth and Nutriton in Paediatric on July 2016.
- 15. Awareness classes for ADS and CDS members at different panchayath
- 16. Awareness class at Mahe on Healthy Life styles

Training

- Fellowship programme started on 10/3/2016
- Trained Charitable trust staff regarding Enteral feed preparation
- Work shop demonstration for calculating nutrient requirement did for nurses and doctors
- 1 month training given to 12 students who had completed Assistant Dietician Trainee Course.

ARTICLE

- Wrote Article in Arogyamasika *NON VEG COOKING* September 2016
- 2. Wrote Article *DIET IN KIDNEY STONE* in Arogya Masika on November 2016

CONFERENCE/EDUCATION PROGRAMME ORGANIZED

- 1. Organized & conducted an education programme in Nutrition NUTRIC-2016- on 28th February 2016 at Malabar Cancer Centre.
- 2. Organized and conducted a education programme for canteen staff EDU- CAN 2016.
- 3. Organized a awareness class for Canteen Staff regarding personnel and food hygiene.







Demonstration of free flap surgery for oral cavity cancer



STAFF

	Name	Designation
1	Dr Satheesan B	Professor, Director
2	Dr Sajith Babu TP	Associate Professor
4	Dr Sampada Desai	Associate Professor
5	Dr Shiva Kumar	Assistant Professor (Till Dec 2015)
6	Dr. Adarsh Darmarajan	Assistant Professor
7	Dr. Ashsish Bens	Assistant Professor
8	Dr. Dipin J	Senior Lecturer
9	Dr Nizamudheen	Lecturer
10	Mrs Reena	Dietician
11	Mrs Roopa	Physiotherapist
12	Mr Aneeth	Speech and swallowing Therapist
13	Mr. Krishnakumar	OT Technician
14	Mr. Bipin	OT Technician
15	Mrs. Reshma	OT Technician
16	Mr. Mayan	Dialysis Technician

DEPARTMENT OF CLINICAL LABORATORY SERVICES AND TRANSLATIONAL RESEARCH

Dr.Sangeetha.K.Nayanar	Professor & Head
Dr.Aswathi.k	Assistant Professor
Dr.Sithara Aravind	Assistant Professor
Dr.K J Philip	Assistant Professor
Dr.Noushad	Assistant Professor
Dr. Varadaraj P	Senior Resident



Dr.Sangeetha.K.NayanarProfessor & Head

The department has the following divisions,

- 1. Oncopathology Division
- 2. Biochemistry Division
- 3. Microbiology Division
- 4. Blood Bank and Transfusion Medicine Division
- 5. Genetics and Cytogenetics

Oncopathology Division

Diagnostic services in the clinical laboratory at Malabar Cancer Centre was initiated in 2001 with a staff strength of one Pathologist, one cytotechnologist, four technicians & two laboratory assistants and the following sections were functional. Diagnostic reporting work in Oncopathology was restarted in April 2011 with the joining of a visiting Pathologist & all hospital cytology samples like FNAC & effusion fluids were processed along with slide review of all referral cases. The clinical laboratory had a staff strength of one senior resident in Pathology & four laboratory technicians. The existing histopathology equipments were serviced, new ones like manual rotary microtome was purchased. In the course of

the year Surgical Pathology was also restarted and the department acquired new staff including one Professor & three Assistant Professors, technical staff including a Histotechnologist, a cytotechnologist & cytotechnician .Cryostat was installed in September 2012 for taking frozen sections to aid in intraoperative diagnosis.Immunohistochemistry staining was installed in November 2012 enabling breast cancer patients to have ancillary hormone analysis.These tests were being outsourced till then which was causing financial burden & inconvenience to the patients.

NEW EQUIPMENT ACQUIRED:

Installation of new automated IHC stainer-

Leica Bond Max which enabled the special technique of immune histochemical staining to be done on a daily basis for 30 markers at a time and upto 60 in a day.

• Purchase of two new high end binocular microscopes LEICA 750 & 1000.

ACTIVITIES & ACHIEVEMENTS

 Completion of a project by the division of Cytopathology in collaboration with HTIC, Chennai and PGI, Chandigarh ant the Department of Community Oncology, Malabar Cancer Centre, Thalassery on "Cervical smear screening by Colposcopy, Liquid based cytology and Conventional cytology. Participants from the Department

> Dr. Sithara A----Assistant Professor Mrs. Sabna Dev---Cytotehnologist Mrs. Nimi G K ---Cytotechnologists Mr. Shafeeque---Cytotechnician

- Completion of proceedings for purchase of new equipment namely, Grossing work station which will make specimen grossing more easier and reduce the side effects of formandehyde exposure.
- Initiated steps to start Fellowship programmes in Oncopathology & Head & Neck Oncopathology for both MD.Pathology & MDS Oral Pathology candidates.

PATIENT SERVICES:

Clinical reports of Histology, Cytology & Camp cytology

	,	
1	Biopsy	2694
2	FNAC	875
3	Fluid Cytology	443
4	Cervical Cytology	277
5	SOB	1496
6	SOC	396
7	PS	693
8	BMA	367

PUBLICATIONS

Eccrine Porocarcinoma-a challenging case series-Dr.Sangeetha K N, Dr.Shivakumar-accepted in Scholars Medical Journal of case reports Feb 2016

 Endometrial stromal sarcoma-a clinico-pathological study—Dr.Vidhyadhar, Dr.Sithara A, Dr.Sangeetha K,Dr.Sampada,Dr.Satheesan Bsent to Journal of evolution of Medical & Dental Sciences-April 2016

CONFERENCES, SEMINARS, WORKSHOPS& PRES-ENTATIONS

- Clear cell carcinoma arising in an endometrial polyp in Uterus-case presented by Dr.Aswathy at International CME on Gynaec Pathology at Chennai in March 2015
- Spectrum of cervical changes on pap smears in high risk females of North Kerala- Nimi K G, Dr.Sithara A,Dr. Sangeetha- Gynaec conference,MCC,October 2015
- Frozen section evaluation in Head & Neck Oncosurgery-an initial experience in a tertiary cancer centre-Dr.Mridula K I, final year PG MDS. Oral Pathology, Dr. Aswathy K M, Dr. Sangeetha at APCON National conference in Dec at Kochi.
- Clinicopathological profile of endometrial stromal sarcomas(ESS)-4 year study in a tertiary cancer centre-Bhavadeep Kumar Reddy S- final year PG, Kannur Medical College, Anjarakkandy, Dr. Sithara A, Dr. Sangeetha K N- at APCON National conference in Dec at Kochi.
- A study of Frozen section assessment in the evaluation of axillary sentinal lymph node in breast cancer-a pilot study in tertiary cancer centre-Dr.Varadajaraj Perumal,Senior resident,MCC,Thalassery, Dr.Sangeetha K N, Dr.Satheesan B -at APCON National conference in Dec at Kochi & IAPM state chapter meeting at Thiruvananthapuram
- Spectrum of cervical changes on pap smears in high risk females of North Kerala- Nimi K G, Dr.Sithara A,Dr. Sangeetha,Dr.Neethu- Gynaec conference,MCC,October 2015.
- Myeloid proliferation as a paraneoplastic syndrome in Clear cell carcinoma of Ovary-Dr.--First year PG at KMC, Anjarakkandy, Dr. Aswathy K, M at IAPM State chapter meeting Feb 2016, Thiruvananthapuram
- Cribriform Adenocarcinoma of minor salivary gland in retromolar trigone- Case presentation at IAPM Kerala State Chapter meeting Feb 2016-Dr.Sany Philip,2nd year Pg at

KMC,Anjarakkandy-at IAPM State chapter meeting Feb 2016,Thiruvananthapuram

CONFERENCES ATTENDED

- APCON National Pathology conference in December at Kochi-Dr.Sangeetha K Nayanar
- International CME on Lymphoma at RCC, Thiruvananthapuram in January 2016-Dr. Sangeetha K Nayanar & Dr. K J Philip
- IAPM Kerala State Chapter meeting Feb 2016-Dr. Varadaraj P

RESEARCH PROGRAMMES

- Molecular and immunohistochemical characterisation of Endometrial carcinoma-Dr.Aswathy K M, Dr.Deepak R(IRB approved, applied t DBT for funding)
- Prognostic efficiency of clinico-pathologic scoring in predicting lymph node metastasis in oral squamous cell carcinoma-Dr.Sangeetha K,Dr. Jaya P Tripathy,Dr.DSA Karthickeyan,Dr.Sajith Babu(pending IRB approval)(in collaboration with the Union for Tuberculosis & Lung diseases)

TRAINING PROGRAMMES

Training programmes for BSc.MLT final year students of government & private medical colleges and paramedical institutes of Kerala

Biochemistry Division

Clinical Lab offers laboratory services in clinical chemistry, hematology, coagulation, urinalysis, and specialized biomarkers like tumor & cardiac markers. Testing is performed round the clock using the validated equipments and results are issued with minimum turnaround time. We participate in EQAS program conducted by CMC, Vellore.

ACTIVITIES AND ACHIEVEMENTS

The laboratory equipments were interfaced with Hospital Information System. Hence all lab results can be viewed online in eHosp software within the hospital.

Sl. No	NAME OF TESTS	TOTAL NUMBER OF TESTS PER- FORMED
1	Biochemistry	45,097
2	Haematology	39,361
3	Blood Grouping	4315
4	Tumour Markers	4380
5	Urine Analysis	2153
6	Peripheral Smear	798
7	Virology Marker	6815
8	ABG Analysis	585

PATIENT SERVICES:

The Biochemistry and Hematology division processed, analysed and reported 103504 tests in the reporting period. The detailed statistics is given below:

STAFF

Name	Designation	
1	Smt. Mini	Technician
2	Ms. Namitha	Technician
3	Mr. Aneesh	Technician
4	Mr. Gokul	Technician

5	Ms. Jolsna	Technician
6	Smt. Dhanya	Technician
7	Ms. Ajisha	Technician
8	Mrs. Akila	Lab Assistant

Microbiology Division

Dr. Sajani Samuel

Assistant Professor



The division of Microbiology at Malabar cancer Centre aims at providing accurate and reproducible results on clinical material within the shortest possible time. This has been achieved by round the clock laboratory services,

reporting and use of state of the art equipment.

(A) Facilities

• Blood culture

Blood culture is done on Bactec 9050 BD- automated system for aerobic bacteria and fungi which indicate positivity from 3 hours onwards. Identification of most of the organism grown could be reported in about 4-6 hours, on this automated system. Thus organisms causing life threatening infections resulting in bacteraemia could not only be grown , but their identification & sensitivity would also be available in about 12-13 hours time, which would help greatly in starting the specific antimicrobial therapy at the earliest.

• Conventional culture for aerobic bacteria, fungi and Parasites

Conventional culture for aerobic bacteria, fungi and parasite from clinical specimen other than blood is carried out on most appropriate media in controlled environment. Identification & sensitivity of bacteria is done by Phoneix 100 (BD automated system) and can be reported within 12-13 hours on automated system, thus reducing the time of availability of report by almost days.

Microbiological

Microbiological (bacterial, fungal, protozoan, parasitic and viral) diagnosis of human infections and infectious diseases on various specimens like pus, blood, urine, sputum, BAL, throat swabs, catheter tips, various fluids (pleural, peritoneal, CSF, ascitic fluid etc) and stool.

• Serological diagnosis

Immunology/ Serology: detection and assay (quantization) of

(a)Antigenic components of Microbial pathogens

(b) Antibody response to the infectious agents

• Molecular Testing

Transplant Associated Infections:

- CMV Quantitative Real time PCR
- EBV Quantitative Real Time PCR

Services offered by the department of Microbiology

- Gram stain of various specimens.
- AFB stain of various specimens.
- Iodine/ Wet Mount for Stool sample
- Blood Culture and sensitivity by Bactec 9050 automated system.
- Pus culture and sensitivity.
- Throat swab culture and sensitivity.
- Sputum culture and sensitivity.
- Urine for culture and sensitivity.
- Catheter tip for culture and sensitivity.
- Stool for culture and sensitivity.
- Various fluids (pleural, peritoneal, CSF, ascitic

fluid etc) for culture and sensitivity

- Fungal culture and sensitivity.
- Serological diagnosis.
- Molecular Testing
- Other rapid non- culture methods of pathogen detection such as Clostridium difficle toxin assay by ELISA & Immuno card test, Mantoux test etc.

Quality control (Q.C.) and quality assurance (Q.A)

 Quality control (Q.C.) and quality assurance (Q.A) are strictly implemented

ACTIVITIES & ACHIEVEMENTS

Microbiology division is heading the all important Hospital infection control program. For

- which various activities are undertaken to minimize (reduce) the rates of infection there by providing for a safe environment to the patients as well as to the Staff.
- One Month training Program conducted for undergraduate and post graduate students of various colleges
- Short term training program conducted on Clinical Microbiology
- A CME on HIC was Conducted for the In House staff in the Seminar Hall of MCC
- Diagnostic Virology Lab (PCR installed) was set up and made operational. A Study was completed on the 'Role of Diphtheroids in infections in Cancer Patients".
- New tests and methods were introduced e.g: C. difficile Immuno card and ELISA test method.

PATIENT SERVICES:

Samples Handled: Total No. of Samples: 7,579 Samples Details

S.No.	Sample Type	Sample number
1	Urine	1559
2	Blood	2131
3	Respiratory (Sputum, throat swab, BAL) Pus (wound Swab/ swab/ dead tissues/ Exudates)	1651
4	AFB Staining	497
5	Gram Staining	404
6	Fungal culture	105
7	KOH Mount	72
6	Environmental Swabs	1065
7	Serology	80
8	Staff free investigation	15

CONFERENCES/SEMINAR/WORKSHOP STAFF

	Name	Designation	
1	Dr. Gufran Ahmeed	Visiting Consultant	
2	Dr. Sajani Samuel	Assistant Professor	
3	Mrs. Ramitha	Lab Technician	
4	Mrs.Siju	Lab Technician	
5	Ms. Sinisha	Ward Assistant	



Blood Bank and Transfusion Medicine Division

Dr. Mohandoss Assistant Professor



Ours is a modern blood bank with state of art facilities which caters to patients requiring blood transfusion in and around Kannur District. In addition to routine blood bank activities, blood bank supports bone marrow trans-

plant program, facilities for HLA Typing, Flow Cytometry, Irradiation of blood. We participate in EQAS program organized by BEQAS, Jaipur for blood bank activities. We continue to focus on improvement in quality of blood transfusion services and strive towards safe blood transfusion.

PATIENT SERVICES

- 4229 whole blood donations &
- 276 apheresis platelet donations were collected in our centre.
- We organized 11volunatary outdoor blood donation camps.

Total blood Components Issued were 8283 units (PRBC-3308; Platelets-3134; FFP-1459; Cryo-382units) and 476 apheresis platelet units.

CONFERENCES/SEMINAR/WORKSHOP

Workshop:

- The division organized one day hands on workshop on Flow cytometry for CD34 Enumeration and HLA typing by molecular methods on 31st Oct 2015. 13 delegates from various parts of South India attended the event.
- Dr. Mohandoss participated in BLS and ACLS workshop in MCC from 10.7.15 to 12.7.15
- Dr. Mohandoss attended NACO/NBTC training program for Medical Officers in SCTIMST, Trivandrum from 7.9.15 to 11.9.15
- Dr. Mohandoss attended workshop on programme on implementation of NABH Standards for blood bank in Manipal Hopsital, Bangalore organized by NABH, New Delhi from 6.11.15 to 8.11.15
- Mr. Shibin attended scientific program on Immunohematology/Wet workshop on antibody screening & identification organized by Bio-Rad Lab at Cochin on 18.12.15.

CME:

 The Division of Transfusion Medicine along with Indian Society of Blood Transfusion and Immunohematology (ISBTI) organized Kerala Chapter CME on 1st Nov 2015. 70 delegates took part in the CME.

Conference Presentations

- Dr. Mohandoss- attended TRANSMEDCON 4th Annual National Conference organized by Indian Society of Transfusion Medicine in Kolkata from 4th Dec to 6th Dec 2015 and presented
- Oral Presentation: Simplified Quality Control in CD 34 Enumeration of Leukapheresis product by Flow Cytometry
- Poster Presentation: Comparison of Autologous Plasma and Human Serum Albumin as cryoprotectant in Stem cell Cryopreservation. Its Clinical Impact

Presentation:

 Dr. Mohandoss delivered guest lecture on Universal Leukodepletion of Blood Components in Lake Shore Hospital, Ernakulam on 10.12.15





ACTIVITIES AND ACHIEVEMENTS

- 1. In view of World Blood Donors Day Blood Bank organized drawing competition for our hospital patients and patient bystander on 13th June 2015.
- 2. For World Blood Donors Day, blood bank organized felicitation program for voluntary blood donors on 15th June 2015.
- To minimize preventable blood transfusion reaction, the blood bank started preparing buffy coat depleted blood components using automated blood component extractor equipment for our hospital patients.
- 4. To prevent lethal blood transfusion reaction transfusion associated graft versus host disease where mortality is 100%, blood bank started irradiating blood units using dedicated gamma irradiator instead of linear accelerator.
- 5. HLA typing for bone marrow transplantation was performed on a routine basis.
- 6. We received license for performing apheresis in blood bank.
- 7. Our blood bank continues to issue blood only in form of blood components (100%). No whole blood issued since 2010.

Division of Genetics and Cytogenetics

Dr. Deepak Roshan

Lecturer



Division of Genetics was established during October 2104 under the Dept of Clinical Services and Translational Research. Division is under process of development and establishment with an aim of molecular research and

molecular diagnosis. The major research direction of the division for "bench to bedside" is to understand the genetic factors associated with

treatment outcome of cancer patients, such as drug resistance and drug toxicity, which will help in developing personalized therapy system. Molecular diagnosis in oncology is mainly focussed on the detection of mutation is genes, translocation expression of genes. Division is also involved in the HR development programmes by providing short-term training and dissertation works for BSc/MSc/MD/MDS students. In near future division will be initiating doctoral course in molecular oncology.

PATIENT SERVICES

Sl No	Name	Number
1	Translocation analysis (qualitative) BCR-Abl	53
2	Translocation analysis (qualitative) PML-RARa	28
3	Translocation analysis (quantitative) BCR-Abl	91
4	Mutation Analysis JAK2	01

CONFERENCES/SEMINAR/WORKSHOP

- Hands on workshop in Basics in molecular Techniques in clinical perspective on September 25th to 27th 2015
- Hand on workshop in HLA typing on October 2015
- Poster: Frequency of BCR-Abl fusion transcript variants in CML patients from Northern Kerala Vincy Shyjesh, Snageetha K Nayanar, Chandran K Nair, Deepak Roshan VGNational Seminar "Recent Advances in Molecular Biology-2016"
- Invited Talk Topic: Cancer Genetics: Bench to Bedside in the era of NGS Deepak Roshan VG, National Seminar "Recent Advances in Molecular Biology-2016"

RESEARCH PROGRAMMES

- Molecular dissection of pathways altered by different fusion transcripts in CML
- Deciphering the alteration/s in molecular network of oral pre-cancer and cancer cells by genetic landscaping

Grants and Schemes

Extramural

1) Funding Agency: KBC/KSCTSTE Got Kerala; Amount:- Rs 23, 47, 840; Duration:- 3years

Other Facilities available

- Cooling high speed centrifuge
- Ultra water purifier
- · Semi-dry and wet blotting apparatus
- Manual sequencer
- Manual sequencer system

Up-Coming facility

- Cell culture facility
- Core Genomics Center
- Core proteomics Centre

Position Offered

1) MSc Project training

Duration: - 3 months and 6 months Maximum intake: - 4 Nos

2) Post MSc Observation Training in molecular diagnosis

Duration: - 3 months and 6 months Maximum intake: - 4 Nos





Real-time PCR PCR

STAFF

Name	Designation
Dr.Deepak Roshan	Lecturer
Vincy Augustin	Lab Technician

DEPARTMENT OF CANCER REGISTRY & EPIDEMIOLOGY



Smt. Bindu T Lecturer in Biostatistics
Sri. Ratheesan K Lecturer in Biostatistics

Dr. Saina Sunilkumar Lecturer & HOD in charge

The department of cancer registry was established in 2011 for the systematic collection, storage, analysis, and interpretation and reporting of data on cancer patients. There are two main types of cancer registry: hospital-based Cancer Registry and population based cancer registries.

Hospital -based Cancer Registry

The department started hospital based cancer registry for the year 2010 partially supported by the ncrp, icmr, Banglore and published five Annual reports of Hospital Based Cancer Registry from 2010 to 2014. Hospital-based cancer registry is concerned with the recording of information on the cancer patients seen in the hospital. The main purpose of hospital based cancer registry is to contribute to patient care by providing readily accessible information on patients, the treatment they received and its result. The data are used mainly for administrative purposes and for reviewing clinical performance. Although these data may be used for epidemiological purposes, these registries cannot provide measures of the occurrence of cancer in a defined population because it is not possible to define their catchment populations that is the populations from which all the cases arise. During this period the Department published the hospital based cancer registry report

for the year 2014 (Table 1)

Malabar Population Based Cancer Registry:

The Malabar Population Based Cancer registry was launched in 2014 for three districts Kannur, Kasaragod and Mahe. Population-based cancer registries seek to collect data on all new cases of cancer occurring in a well-defined population. Usually, the population is that which is resident in a particular geographical region. As a result, and in contrast to hospital-based registries, the main objective of this type of cancer registry is to produce statistics on the occurrence of cancer in a defined population and to provide a framework for assessing and controlling the impact of cancer in the community. Thus, the emphasis is on epidemiology and public health.

Lifestyle and Cancer

To assess the epidemiological evidence on diet and cancer and to make public health recommendations, the department started the project titled "Lifestyle and Cancer" in 2013 and during the period the department analyzed this data for the years 2013 and 2014.

The department has the following divisions,

1. Cancer Registry Division

- 2. Medical Records Division
- 3. Health Information Technology Division
- 4. Clinical Research and Biostatistics Division

ACTIVITIES AND ACHIEVEMENTS

 Two sessions taken for the two day workshop Hypothesis Testing for Clinical Trials on 3rd and 4th October 2015.

- Observed World Breast Cancer Awareness day "Pink Ribbon day" on 26th October 2015.
- Classes taken for the MEDIT course and prepared course study material.
- Observed World cancer day and conducted a Book Exhibition for patients and bystanders.

STATISTICS

Total number of cancers registered in 2013

M	ales	Fema	ales	Sex Ratio	Total Cagas	
#	%	#	%	Sex Ratio	Total Cases	
2140	52.9	1902	47.1	112	4042	

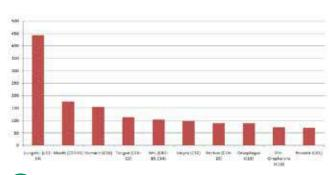
LEADING SITES OF CANCER AND MAGNITUDE

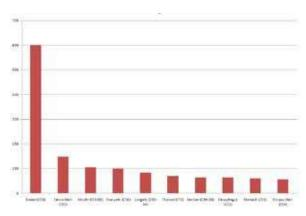
Relative Proportion (%) of Leading Sites of Cancer Males

Rank	Sites (ICD-10)	#	%
1	Lung etc. (c33-34)	442	20.7
2	Mouth (Co3-o6)	175	8.2
3	Stomach (C16)	154	7.2
4	Tongue (C01-02)	112	5.2
5	NHL (C82-85, C96)	103	4.8
6	Larynx (C32)	97	4.5
7	Rectum (C19-20)	89	4.2
8	Oesophagus (C15)	88	4.1
9	Oth. Oropharynx (C10)	72	3.4
10	Prostate (C61)	70	3.3
	All Sites	2140	100.00

Leading site of cancers – Females

Rank	Sites (ICD-10)	#	%
1	Breast (C50)	600	31.5
2	Cervix Uteri (C53)	147	7.7
3	Mouth (Co3-o6)	104	5.5
4	Ovary etc (C56)	100	5.3
5	Lung etc (C33-34)	83	4.4
6	Thyroid (C73)	69	3.6
7	Rectum (C19-20)	64	3.3
8	Oesophagus (C15)	63	3.3
9	Stomach (C16)	60	3.2
10	Corpus Uteri (C54)	56	3.0
	All Sites	1902	100.00





CONFERENCE/SEMINAR/WORKSHOP

- Consolidated report of HBCR 2012-2014 presented in the work shop of Research Area Panel of NCDIR, NCRP on 16/02/2016 and published the same in the consolidated report of, NCRP, ICMR.
- Smt. Bindu attended the International conference on Statistics for Twenty First Century (IC-STC 2015) and presented a paper "Cure Rate Models Using Generalized Lambda Distribution.

PUBLICATION

• Published three Abhayam Newsletters for the year 2015.

- Published Hospital Based Cancer Registry Report for the year 2014.
- Published An article titled "Organization of Malabar Population Based Cancer Registry and Hospital Based Cancer Registry in a Tertiary Cancer Centre in Rural India" in Cancer Registry Abstract (CRAB).

RESEARCH PROGRAMS

- Hospital Based Cancer Registry
- Malabar Population Based Cancer Registry
- Paterns of Care and Survival Studies
- Lifestyle and Cancer

GRANTS AND SCHEMES

Funded Project of NCRP, ICMR-Patterns of Care and Survival Studies (POCSS)

Sl.No.	Letter No. and Date	Amount
1	NCDIR/NCRP/COU/HBCCR/778/2012/19 dated 31 March 2016	1,10,000.00
	Total	1,10,000.000

Medical Records Division

Sri. Jayadev G Medical Records Officer



Sri. Suraj Kumar	Medical Records Assistant
Smt. Suha P	Medical Records Attender

Medical records division –When patient reports for revisit, files are being requested from the reception, medical records staff retrieves the files and dispatch it to reception. After days visit files are returned to medical records. Returned files are sorted, entered and filed in concerned racks by the staffs. Attaching chemo chart to the patient file is also done in medical records divion. Discharge files are received after the billing process, case records are arranged in chronological order and the deatails are noted in facing sheet of each discharge case record.

Intimation of death to the municipality is being done through hospital KIOSK. New files are prepared from medical records and issued to registration department. Medical records department provides photocopy service to the patients and hospital purpose.

Medical records division has introduced file folders for the NMC file which helps in easy storage and retrieval NMC files. Expired files are arranged and are kept separately in slotted angle rack according to the hospital number.

Inactive files are located and moved to another area . Expired files are arranged yearwise and kept seperately.

STATISTICS

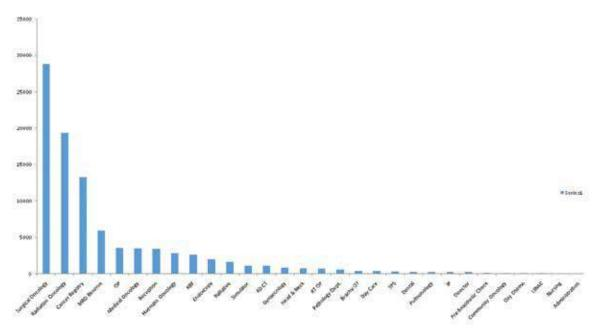
OUTGOING FILE DETAILS 2015-2016

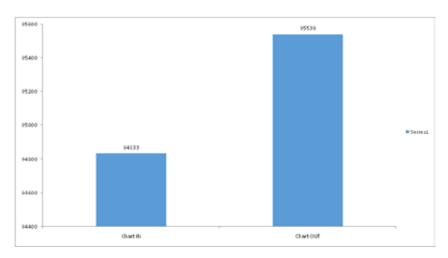
1	Surgical Oncology	28844
2	Radiation Oncology	19345
3	Cancer Registry	13319
4	MRD Reserve	5963
5	OP	3606
6	Medical Oncology	3500
7	Reception	3434
8	Haemato Oncology	2856
9	KBF	2602
10	Endoscopy	2007
11	Palliative	1670
12	Simulator	1139
13	4D CT	1138
14	Gynaecology	902
15	Head & Neck	788
16	RT OP	730
17	Pathology Dept.	602
18	Brachy OT	427

19	Day Care	376
20	TPS	327
21	Dental	315
22	Pulmonology	314
23	IP	311
24	Director	286
25	Pre Anasthetic Check	163
26	Community Oncology	98
27	Day Chemo	87
28	LINAC	83
29	Nursing	57
30	Administration	46
31	Multi Speciality Board	45
32	OT	42
33	Physiotherapy	42
34	Speech Therapy	41
35	CT Scan	34

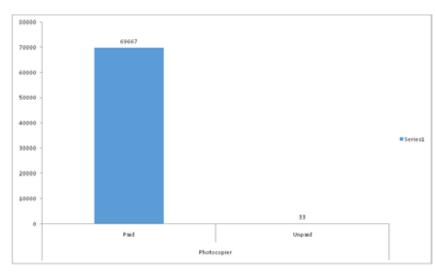
OUTGOING FILE DETAILS 2015-2016

Chart movement 2015-2016		
Chart In 94833		
Chart Out	95539	





PHOTOCOPIER



Total no. of outgoing files 95539
Total no. of returned files 94833
Total no. of death informed 188
No. of paid copies taken 69667
No. of free copies taken 33

Health Information Technology Division

Sri. Ranjith M K System Manager

Smt. Bavina C Junior System Analyst



Health Information Technology Division under Department of Cancer Registry and Epidemiology is commenced in the year 2012. In a short working span, the division started the development of health care related software's and

has extended support to Malabar Cancer Centre

for its developments in the new arena of Health Information Technology. We are successfully implemented Phase-I of e-Hospital Software of National Informatics Centre. This is an integrated Hospital Management Information System (HMIS) that automate all most all the activities of the hospital and improve patient care. We are designed and developed the e-Palliative software in research collaboration with Centre for Development of Imaging Technology(C-

DIT), Thiruvananthapuram and implemented successfully in association with Department of Palliative Medicine and Local Palliative centers in Kannur Districts. The division started Advanced Diploma in Health Information Technology course in association with C-DIT, as part of MEDIT Programme in 2015. Also the division is looking forward in research projects, in applications of Health Information Technology for cancer awareness, diagnosis, detection and prevention. This is just the beginning of a new era, where in the world of information technology is going to initiate health information technology.

Health information technology and exchange provides the umbrella framework to describe the comprehensive management of health information and its secure exchange between consumers, providers, government, quality entities, and insurers. Health information technology (HIT) in general is increasingly viewed as the most promising tool for improving the overall quality, safety and efficiency of the health delivery system. Broad and consistent utilization of HIT will: Improve health care quality; Prevent medical errors; Reduce health care costs; Increase administrative efficiencies; Decrease paperwork; and Expand access to affordable care. In line with recent advances in Information Technology, the Health Information Technology Division as the heartbeat of a Digital MCC, provides, operates and maintains effective, dynamic user friendly data systems that will enable the Malabar Cancer Centre to achieve its vision of a centre of excellence.

The main responsibilities of the division are to provide technology vision and leadership in the development and implementation of the organization-wide information technology (IT) program and the planning and implementing of information systems to support both clinical and business operations and achieve more effective and cost beneficial IT operation. The division led to implement the hospital policy for information and associated computer technology. It undertakes broad system development and research and has responsibilities for organizational change to support new system.

ACTIVITIES & ACHIEVEMENTS

The major responsibilities of the division are as follows;

- a) Plan for the Information Technology needs of the organization including electronic health records, voice, data, imaging, telecommunication, office automation.
- Plans and manages the implementation of new information systems and software acquisitions.
- Manages system administration including local area networks.
- d) Researching and installing new systems.
- Managing and Administering the official website of the organization
- f) Develop and implement policies and procedures for computer systems and operation and maintains the privacy and security of all IT information.
- g) Ensures the cost-effective expenditure of resources
- Perform other relevant duties as identified that support the mission and vision of Health IT division and MCC

Current and Future Vision

The current and future vision includes;

- 1. To become a fully automated Cancer Hospital and research centre with best programs and technologies available.
- To facilitate collaborative research work in the area of Health Information Technology including open Source Health Information Systems Research, Learning Management Systems for Health Education, Consumer Health IT Applications, Integrated Disease Information Systems, Clinical Information and Management Systems, Medical Records Digitizing and Archiving Systems, Health Care Support Networks, Health Information Technology Training, Clinical Decision Support System, Clinical Simulation Support System, Computerized Provider Order Entry, Electronic Prescribing softwares, Staff Education systems and management, Virtual space for research and innovation, Open source PACS, etc. with other institutions in the similar field.
- Develop and implement web based online open source health IT applications for cancer patients.
- We believe that timely and easy access to information is critical to the pursuit of excellence in

- all clinical, academic, research and administrative matters. So we are in the stage of implementing an advanced HIS Software system with adequate Privacy and Security Protections for Personal Health Information.
- Integrated HIT has the ability to bring all levels of medical care together, from general practitioners to specialists, effectively bridging the healthcare gap experienced by many of our communities where shortages of appropriately trained healthcare providers have been difficult to resolve. Integration of HIT applications will improve quality of care for patients including increased patient safety, enhanced provider to provider sharing of relevant patient information, improved continuity of care, improved access to essential services in underserved areas, simplification of patient education, and decreased costs related to improved efficiencies in management of clinical data and treatment related information.
- 6. Improved and enhanced use of Tele Health systems, such as Tele medicine, Tele radiology, Tele behavioral health, Tele pharmacy, and distance learning systems utilizing videoconferencing equipment are also emerging as cost-effective ways to improve healthcare quality outcomes. Interoperable HIT systems built with these fundamental components can be utilized to enhance patient safety and continuity of care by streamlining access to critical healthcare information by both clinicians and consumers alike.
- The process for improvements in health outcomes, clinical quality, or efficiency resulting from the adoption of certified EHR technology
- 8. To facilitate delivery and retrieval of clinical data to provide safe, timely, efficient, effective, and equitable patient-centered care and the promotion of secure data exchange.
- 9. Improving the quality, patient safety, access and cost-effective delivery of care as a result of using information technology which facilitates the collective ability of the involved departments to exchange, share and integrate health information.
- 10. Follows common, nationally-endorsed set of principles and standards for the technology and policy aspects of health information exchange.
- 11. Develops and implements a technical infrastructure based on national standards to facilitate interoperability.

- 12. Improve the quality and efficiency of health care delivery for patients by accelerating the adoption and use of a collaborative model including health information technology (HIT) and health information exchange (HIE).
- 13. Minimize redundant data capture and storage and to promote evidence-based medical care to improve patient safety and quality.
- 14. Leverage existing health information systems.
- 15. Enable care delivery innovations.
- 16. Allows individuals to quickly and easily access their personal health information electronically, and monitor accuracy and operate in an open and transparent manner.
- 17. Use digital technology to support patient centered hospital care and extend that care beyond the hospital walls and improve service delivery through Interactive Voice Response (IVR) and Voice over Internet Protocol (VOIP) technologies where possible and to support and accommodate electronic signatures.
- 18. Improving the quality of care by decreasing medical errors and assuring that all your health care providers have accurate and timely information

Major Activities

The major activities of the division are as follows;

- Implemented and administering Phase-I of e-Hospital Software, an Integrated Hospital Information and Management System of National Informatics Centre.
- Research collaboration with C-DIT in the area of Health Information Technology
- 3. Implemented National Knowledge Network (NKN) connectivity at MCC.
- Managing Kerala State wide Area Network connection (KSWAN) at MCC
- Providing Computer Hardware, Network and Software Maintenance and support to all the departments at MCC
- Started Online Registration System (www.ors. gov.in) in MCC. Malabar Cancer Centre, Thalassery is the first hospital from Kerala to provide online OPD registration using the ORS Portal.
- Updating and Maintaining a dynamic website for MCC developed using open source in English and Malayalam Languages with the domain

- www.mcc.kerala.gov.in
- 8. Implemented e-Procurement Mission Mode Project of Govt. of Kerala at MCC
- Designed and Developed e-Palliative Software in research collaboration with C-DIT and implemented successfully in association with Department of Palliative medicine and local palliative centers.
- Advanced Diploma in Health Information Technology Course (MEDIT) in Collaboration with C-DIT, Thiruvananthapuram.
- 11. Laboratory equipments interfaced with e-Hospital Software. This may leads Automatic Laboratory Report Generation.
- 12. Server and Database Administration, Management and Maintenance
- 13. Implemented Malayalam Computing at MCC in association with Akshaya Project office, Kannur
- 14. Managing Telemedicine facilities
- 15. Online Examination: Implemented online examination facilities to recruitments on contract and project basis.
- Developed and implemented Canteen Billing and Management Software, Pay role/Salary Software, PBCR data entry software, etc. for MCC.

- 17. Online Career Application: Online application software implemented and maintained for inviting application for the posts on contract and project basis.
- 18. Providing Academic Project support for MCA, B.Tech, M.Sc. IT, M.Sc. Computer Science, BCA, B.Sc. Computer Science, B.Sc. IT Students.
- 19. Managing Official E-mail to all Employees through Government of India E-mail Service.
- 20. Implemented Two Smart Class rooms and a Computer Training Lab at MCC for Training, workshops and conferences.
- 21. New structured network was implemented at MCC with Cat-6 cabling, 10/100/1000 switch and fiber backbone.
- 22. Online Birth & Death Registration: Co-ordinated with Information Kerala Mission, online Death and Birth Registration Implemented at Medical Records Division.
- 23. Fundamental Computer Training to all staff as part of Modernization.
- New server room was implemented at new IP Block.

Support given for preparing Books, News letter, Brochures, banners and website for various seminars and workshops organized by MCC.

STATISTICS

The following hardware and network infrastructures are managed by the division

Hard		
1)	Server Computer	12
2)	Work stations	31
3)	Desk top Computers	185
4)	Laptop	11
5)	Network Printer	11
6)	Ink jet Printer	08
7)	Dot matrix Printer	
8)	Laser Printer	47
9)	Scanner	12

10)	UTM firewall	01
11)	Switch (10/100/100)	27
12)	Modems	03
13)	LCD Projector	09
14)	High Resolution Digital Visualiser	02
15)	Over Head Projector	01
16)	Wireless Interactive White Board	02
17)	Barcode Printer	16
18)	External DVD writer	01
19)	Barcode Scanner	20

B] Network Infrastructure:

- National Knowledge Network (NKN) Dedicated internet connection
- 2) 2 BSNL Broad band Connection with static IP
- 3) I BSNL Internet connection (NMECT)
- 4) Kerala State wide Area Network connection (KSWAN)
- 5) Structured Cat-6 cabling (LAN) with 24 Layer Switches, 9 Racks

C] Security Surveillance System and Wi-Fi network.

1) Campus wide Wi-Fi connectivity and Security Surveillance System will implement soon.

Clinical Research and Biostatistics Division

Sri. Subhradev Sen	Lecturer in Biostatistics
Dr. Atanu Bhattacharjee	Lecturer in Biostatistics

CONFERENCES/SEMINAR/WORKSHOP

1. SURV-15

A two-day workshop on Survival Analysis was conducted in the centre durind April 3-4, 2016. Around 35 participants from Different Institutions like St. Thomas College, Pala, Thalassery School of Nursing, Pariyaram Medical College, Thrissur Ayurveda College attended the programme. Prof. P G Sankaran of CUSAT, India, and Prof. Anil Mathew of Indian Society for Medical Statistics participated the programme as external faculty members.

2. ICH-GCP Training:

A day training programme on the recent guidelines and methods for "International Conference on Harmonisation-Good Clinical Practice" was conducted in the centre. MCC on August 8, 2015. Around 50 participants comprising faculty members of MCC and Ethics committee members attended the programme. Ms. Sonal Joshi, Quality Manager, Roche, Mumbai, came as speaker.

3. HTCT-15

October 3-4, 2015, A two day workshop on "Hypothesis Testing on Clinical Trials" were conducted. 30 Participants from Thalassery College of Nursing, St. Thomas College Pala, Kannur Medical College attended the programme. Prof. Dilip C Nath, Vice-Chancellor, Assam University, India, came as external speaker.

One faculty from the Division attended International conference and presented research paper in "9th Triennial International Calcutta Symposium on Probability and Statistics" at the University of Calcutta, India during December 28-31, 2015.





DEPARTMENT OF COMMUNITY ONCOLOGY



Dr. Neethu A P Lecturer , HOD i/c

Dr. Phinse Philip

Lecturer

Community oncology Department started functioning as a full-fledged department since 2010 January .Community Oncology Dept. has been regularly conducting cancer awareness classes, early detection camps, volunteer training programs, health exhibitions and school tobacco awareness classes in 5 districts of northern Kerala (Kozhikode, Kannur, Wayanad, Malappuram ,Kasargode, Palakkad) and Mahe(U T of Pondicherry). A tobacco cessation clinic and an anti-tobacco cell function under the department. A brief description of the routine activities is given below.

1. Awareness programs

- Cancer awareness campaign: cancer awareness classes for general public and health workers in cooperation with various organizations, residential groups, clubs etc.
- Tobacco awareness campaign at schools: antitobacco awareness classes using audio visual aids were conducted at different schools.
- c. Exhibitions and observation of cancer related health days: cancer and tobacco related health exhibitions were organized at different public programs and schools. No tobacco day, cancer awareness day etc. were observed with massive public programs.
- d. Trainings and workshops: training in tobacco

- control and cancer screening for health workers, volunteers, JPHNs, nurses were regularly conducted.
- e. Awareness generating public competitions: painting and literary competitions were organized for school children and general public on tobacco control and cancer prevention.
- f. Quarterly newsletter NETHI on tobacco awareness for school children.
- g. Publication of IEC materials for awareness generation.
- h. Short film for tobacco awareness "U-Turn".

2. Screening camps

- a. Early cancer screening camps: oral, breast and cervical cancer screening camps were organized at different districts of the state namely Kannur, Kasargode, Wynad, Calicut, Malappuram, Palakkad and Mahe (U T of Puduchery).
- b. Survey based screening camps.
- c. Tribal community programmes: tribal camps at Aralam, Attapadi, Wynad.
- d. Risk group screening camps for HIV patients, sex workers etc.

3. Tobacco cessation clinic

Tobacco cessation treatment is provided to those addicted to all forms of tobacco use. People identified at the camps were directed to the department OPD. Division also conducts various tobacco awareness programs for public and school children. Research on various aspect of tobacco use is also conducted in the division. Tobacco cessation OPD functions on all Wednesdays.

4. Anti-tobacco cell

Anti-tobacco cell was formed on 31-10-11. The cell consists of eminent personalities from different walks of life like teachers, Journalists, Social activists, writers, janamythri police etc. The main aim of cell is to educate the student community on the menace posed by the tobacco use. The Executive Committee of the cell comprises the following members, Dr. Satheeshan Balasubramaniam (Chairman), Dr. Ramachandran V (Joint Convener), Dr. Neethu A.P, Dr. Phinse .M. Philip (Member conveners) and Major P Govindan, Dayanandan Master, Chalakkara Purushu, Pradeep Master (Executive members). The cell is involved in all our anti-tobacco campaigns.

ACTIVITIES & ACHIEVEMENTS

- "NIRAVE "-A national agriculture mela organised by agriculture dept of Kerala state. A cancer screening camp was also conducted as part of the program.
- 2. "SOUKHYAM"- Mega medical camp by Nilambur muncipality on 22nd April.
- 3. NETHI RELEASE- 8th edition of nethi newsletter was released at a function held at Chalakkara Usman vayanashala on 25-4-15.
- 4. World no tobacco day program on 29,30 and 31 at Mahatma mandir ,Kannur Inaugurated by Muncipal chairperson Roshni Khalid.
- 5. Wayanad tribal cancer screening program started in association with Vivekananda medical mission hospital, Muttil.
- 6. Tobacco awareness program for school children of Mahe region organized in association with Pondicherry health dept. The program was conducted at Kasturba School on 15-6-15.
- 7. "E-Nethi "release (the digital version of anti tobacco news letter Nethi) was held at KVR memorial school panoor on 20-6-15 by Minister Sri K P Mohanan. E nethi link is available at MCC website.

- 8. One day seminar on tobacco control for school teachers was held at DIET on 22-6-15. Program was organized in association with Thalassery education district to observe the international day against drug abuse and illicit trafficking. The program was inaugurated by Dr Navjot Khosa Sub collector, Thalassery.
- SAGY follow up meeting on 2nd July at Kuttittur grama panchayath.
- 10. Tobacco awareness program and NETHI introduction at Special sub jail, Kasargod on 7-9-15. Sri N A Nellikunne, MLA inaugurated the function. It was followed by screening of the short film "U turn". Around 50 jail inmates along with jail officials participated in the program. Nethinews letter was distributed at the function.
- 11. Awareness program and volunteer training in cancer screening at Makreri conducted by SUPM committee. The program was inaugurated by Minister Sri K P Mohanan and presided by Sri K K Narayanan MLA. Dr Satheesan Balasubramanian, Director, MCC delivered the cancer prevention message. The program was followed by cancer awareness class and training session.
- 12. Oral cancer training program at Attapadi, Palakkad for NRLM volunteers on October 15,16. 50 NRLM volunteers attended. They were given hands on training in oral cancer screening at tribal hamlets.
- Relesase of 9th issue of Nethi at Attapadi by Deputy DMO of palakkad Dr Prabhudas on 16-10-15.
- 14. Tribal hostel visit and tobacco awareness short film screening on 15-10-15.
- 15. National cancer day observation: Cancer awareness program and anti tobacco short film screening at Thamarassery. A literary and painting competition for school children and general public were also conducted.
- 16. Observation of world cancer day at Aralam farm in association with DFO Kannur. Programs include oral cancer screening and breast cancer screening and health exhibition on cancer. Program inaugurated by Sunny Joseph MLA. Dr Satheesan, director MCC delivered cancer day message. Around 1000 tribal people attended the function.

STATISTICS

1. Activities

Ecdc camps	Cancer awareness class	School tobacco	exhibition
144	60	30	11

2. Pap smear and FNAC

Pap smear	FNAC
1966	9

3. Oral cancer screening

Total screened	Oral cancer	Leukoplakia	Lichen planus oral	OSMF	Erythro plakia	Tobacco pouch keratosis
5627	7	142	147	66	28	149

4. Tobacco cessation clinic

New patients	Total follow ups		
115	228		

5. Tribal programs

Camps	School tobacco
115	3

6. Breast cancer screening

Total screened	Breast cancer	Fibrocystic diseases	Mammogram advised
3746	7	157	173

7. Pap smear report

Ascus	LSIL
20	5

CONFERENCES/SEMINAR/

WORKSHOP

Participated and presented paper at Global cancer summit 2015

- Effectiveness of population based screening in early detection of pre cancerous and cancerous oral lesions in rural population in Kannur district, Kerala" - Dr Phinse M Philip
- 2. Effectiveness of symptom based mass screening approach in early detection of breast cancer screening in selected 48 Panchayats of Kannur district in northern kerala-Dr. Neethu AP.

RESEARCH PROGRAMS:-

- 1. Study on the effectiveness of educational short film on over the conventional power point lecture class on tobacco awareness at schools.
- 2. Sansad Adarsh Gram Yojana (SAGY) project in Kuttiattur grama panchayath.

AWARDS:

Won second prize in poster presentation in KASO meet 2015 held at MCC

STAFF

Name	Designation
Dr.Neetu A.P	Lecturer, HOD i/c
Dr.Phinse M.Philip	Lecturer
Mr. Santhosh Kumar K.	Lab Assistant
Mrs.Nisha	nursing assistant
Mrs. Sheeba	Ward Assistant

Department of Onco Anesthesiology

INTRODUCTION

Being a recently established department, our first aim, priority wise was to improve the facilities so that we can update our clinical services. So our line of work in the period mentioned was in this direction

NEW EQUIPMENT ACQUIRED

- 1) fluid warmer -2
- 2) forced air body warmer -1
- 3) multipara monitor 3

PATIENT SERVICES

Total cases	1162
General anaesthesia alone	
Regional Anaesthesia	

ACTIVITIES AND ACHIEVEMENTS

Regularised the OT work and ensured the maximum utilization of the OT time. Improved the safety aspect in the anaesthesiology by updating the patient monitoring and ensuring the availability of the difficult airway devices and emergency medicines. Also contributed to the postoperative care actively involving with the surgical team. We also took up the critical care services and initiated the step to establish a 10 to 12 bed ICU. Actively involved in the planning of the 3rd OT and new OT complex and ICU

CONFERENCE/SEMINAR/WORKSHOP:

Participated as a Faculty and delivered a talk in the CNE in critical care organized by nursing Dept of the MCC

RESEARCH PROGRAMS: NIL

PUBLICATION: NIL

STAFF

Name	Designation
Dr Krishna Warrier	Visiting consultant Anesthesiologist
Dr Prajeesh Nambiar	Visiting consultant Anesthesiologist
Dr Limesh	Visiting consultant Anesthesiologist
Dr Anil B	Visiting consultant Anaesthesiologist
Dr Sarath K	Visiting consultant Anaesthesiologist
Dr Smera K	Visiting consultant Anaesthesiologist
Dr Pradeep K	Visiting consultant Anaesthesiologist
Dr Nikhil Mohan	Lecturer

DEPARTMENT OF CANCER PALLIATIVE MEDICINE



Dr. Biji MSAssistant Professor

Cancer Palliative Medicine has been functioning in this Centre, since November 2002. The Centre is a recognized medical institution for possession and supply of Oral Morphine. The Palliative Care Services also provide counseling to patients and their family members. Cancer palliative medicine aims at improving the quality of life of cancer patients especially those for whom curative options have been exhausted.

Cancer Palliative Medicine Division has an inpatient, outpatient and home care facility.

Homecare facility for the needy patients was started on June 20, 2009. Home care is done thrice in a week catering to the need of patients staying within 35 kms from MCC. There are so far patients registered in homecare facility. Patients are given medication free of cost. Procedures like ascitic tapping, wound dressing, catheterization, ryles tube introduction are done. Apart from this psychological support to the patient and their families are also given.

e-palliative medicine:

The homecare service from MCC is Nurse-lead and doctor assisted. In order to make the service more effective consultation of the patient is done through e-palliative medicine wherein the patient and relatives can see and consult the doctor directly making the homecare visit more satisfying to them.

ACTIVITIES & ACHIEVEMENTS

- Conducted the 2 days contact session of the 5th batch of IAPC course in "Essentials of Palliative care". A total of 17 candidates, 9 doctors and 8 nurses had attended.
- World Hospice and Palliative Care Day on 10th October 2015 was observed in Malabar Cancer Center. A workshop "Refresher course in Palliative care" was organized for all the students who had undergone BCCPAN (Basic Certificate Course in Palliative Auxillary Nursing) from MCC and are presently working as community nurses and conducting homecare services from different Panchavats of Kannur districts. The aim of the workshop was to refresh them in the area of basic care being offered to a palliative patient at home. About 35 students trained in 8 batches from MCC participated in the workshop. At the end of the workshop due to the need for such classes by the participants, an association "KIRANAM" was formed for these community nurses with Mrs Ajantha (community nurse of IMA Thalassery Palliative clinic) and Mrs.Ajitha (community nurse of Pinarayi Panchayat) being elected as the President and Secretary of the association respectively. They would take the responsibility to keep the association updated in palliative care in collaboration with MCC.

• IAPC course in "Essentials of Palliative care" started with 14 candidates (all staff nurses). This is the 5th batch in MCC. Contact sessions held on 8.11.15 and 15.11.15.

PUBLICATIONS:

- Palat G, Biji MS, Rajagopal MR Pain Management in Cancer Cervix Indian Journal Of Palliative Care(year 2005,vol 11,issue:2,page 64-73).
- Biji MS, Gayatri Palat, MR Rajagopal, Rajeshwari Nair, Charu Singh The prevalence of biochemical abnormalities associated with delirium in palliative care International Research Journal in Science, Technology and development. (year 2014, vol 1, page 15-23)
- Santam Chakraborty, M Geetha, K M Sujith, M S Biji, B Sateeshan Palliative low dose fortnightly methotrexate in oral cancers: Experience at a rural cancer centre from India South Asian journal of cancer. 07/2014; 3(3):166-70
- M S Biji, Santam Chakraborty, N R Sindhu, Shibimol Thomas, Subhradev Sen, Milind Kumar, Satheesan Balasubramaniam Effectiveness of nurse-led and physician-assisted homecare provided from a rural cancer center in India evaluated using the palliative care outcome scale. Journal of Clinical Oncology 01/2014; 32(15_suppl):e20544.
- M. S. Biji, N. R. Sindhu, Santam Chakraborty, M. Geetha, C. A. Suja, Liji Bineesh Oral Morphine Utilization During Adjuvant Rapidarc IMRT in Oral Cancers: Need for Routine Palliative Care Integration Indian Journal of Palliative Care, Bhubaneshwar
- Patil VM, Chakraborty S, Sunilkumar S, Dessai S, Geetha M, Sujith M, Babu S, Vikram S, Biji MS, Vineetha R, Nair CK, Satheesan B. Elderly patients with cancer: Kerala showing the way. Abstract Id:878,IJC,Nov 2013,Vol 50,Supplement 1,Geriatric Oncology S287
- Dessai SB, Santam Chakraborty, Sajeev Kumar PB, Sajith Babu, Geetha Muttath, Chandran Nair, Shivakumar Thiagarajan, Biji Sughosh, Atanu Bhattacharjee, Patil VM Pilot study of single-day distress screening with the NCCN distress thermometer to evaluate the feasibility of routine distress screening in tertiary cancer center in rural India. Psycho-Oncology 12/2014
- Biji M Sankaran,Santam Chakraborty,Vijay
 M Patil,Sindhu N Raghavan,Shibimol

- Thomas, Subradev Sen Burden and outcome of pressure ulcers in cancer patients receiving the Kerala model of home based palliative care in India: Results from a prospective observational study Indian Journal of Palliative care, volume 21/Issue 2/May-August 2015 (pg 152-157)
- Subhradev Sen, Biji M S, Santam Chakraborty, Sindhu N R, Satheesan Balasubramanian Pairwise Comparison in Repeated Scores-Application in Palliative Cancer Patients Journal of Data Science: Volume 13, Number 4, October 2015
- M.S.Biji, T.Bhattacharyya, A.Bhattacharjee, S.Dessai, N.R.Sindhu, B. Satheesan An audit of pain management in patients referred to the outpatient department of Cancer Palliative Medicine of Malabar Cancer Centre. Absract ID 218 published in Journal of Cancer Research and Therapeutics,vol 11,Supplement 1-2015

CONFERENCES/SEMINAR/WORKSHOP:

- Dr.M.S.Biji attended KASO MEET 2015 held at Malabar Cancer Centre.Presented a poster "Audit of pain management in patients with gynaecological malignancies referred to the Dept of Cancer Palliative Medicine of Malabar Cancer Centre" and was awarded the first prize.
- Mrs.Sindhu N.R attended the 17th National Oncology Nursing conference 2015 at All India Institute of Medical Sciences, NewDelhi and presented a poster on "Effectiveness of a specialist Nurse managed stoma clinic in a rural cancer centre-A retrospective analysis".
- Conducted "eCare We care"-A workshop on epalliative care: A workshop on e-Palliative care was organized on 22.07.2015. Around 180 delegates from various palliative center of Kannur Dist, Malappuram Dist participated in the programme which started at 10.00 AM and ended at 5.30 PM. As the home care service from MCC is e-Palliative home care service, the aim of this workshop was to implement this facility in other home care services provided by the link centres. The programme was inaugurated by Dist. Collector Sri. P.Balakiran. One other highlight the programme was the release of a book "Cancer & Palliative Care" by Dr.Anil Paleri, Institute of Palliative Medicine ,Director.The first copy was received by Dr.Babu Gopalakrishnan C-DIT Director.Poster competition was also held and prizes were given for the same.
- Dr.M.S.Biji attended the AROICON 2015 con-

ference held at King George's Medical University, Lucknow and presented a paper on "Audit of pain management in patients referred to the Dept of Cancer Palliative Medicine of Malabar Cancer Centre".

- In connection with Palliative Care Day and commemorating MCCs 15 years of compassionate care, a workshop "Essentials in Stoma Care" was held on 16th January 2016. About 155 nurses participated in the program. Dr. Dipin, Dr. Joyal, Dr. Rigved and Dr. Harsha, all in-house doctors took classes. Demonstration class was by Mrs. Sindhu N.R and Mrs. Sunitha, nurses of MCC.
- Mrs.Sindhu N.R took a session on stoma care in a workshop held at District hospital Kasargod. The workshop was attended by nurses,patient carers and doctors.
- Dr.M.S.Biji attended the 23rd International conference of Indian Association of Palliative Care,IAPCON PUNE 2016 and presented two papers.
- Patient satisfaction of homecare service provided through e-palliative homecare service in a tertiary cancer centre of northern Kerala: A pilot study
- Validation of the Malayalam Version of Distress Thermometer.
- Mrs Sindhu N.R took a session on nursing issues for a volunteers training program held at Taluk hospital Payyanur.

 Mrs Sindhu N.R took a session on stoma care for staff nurses at a training program held at Kannur District hospital.

COURSES CONDUCTED:

- IAPC course in "Essentials of Palliative care" for doctors and nurses-4 batches completed.
- BCCPAN(Basic Certificate Course in Palliative Auxillary Nursing) for auxillary Nurses-9 batches completed
- BCCPN (Basic Certificate Course in Palliative Nursing) for Nurses-3 batches completed

RESEARCH PROGRAMS:

- Co-PI in the study "Stochastic modeling of Palliative Outcome Score of Cancer patients in presence of Environmental Influences."
- 2. Co-PI in the study "Anxiety, Depression, Quality Of Life and Its Correlation with Sleep Problems among Breast Cancer Patients-An Institutional Based Cross Sectional Study"
- 3. PI in the study "Patient satisfaction of homecare service provided through e-palliative homecare service in a tertiary cancer centre of northern Kerala"

AWARD

Dr .M.S.Biji got the first prize in poster presentation in KASO 15 held at Malabar Cancer Centre for the poster "Audit of pain management in patients with gynaecological malignancies referred to the Dept of Cancer Palliative Medicine of Malabar Cancer Centre"

STAFF

Name	Designation
Dr. M.S Biji	Assistant Professor and Head of the Department
N.R.Sindhu	Staff Nurse
Soumya	Ward Assistant

DEPARTMENT OF DENTISTRY AND REHABILITATION

Department of dentistry & rehabilitation provides dental services to all the registered cancer patients. Pre-radiation dental screening is made mandatory for all head and neck cancer patients. Dental restorations, oral prophylaxis extractions, fixed and removable prosthesis are provided for such patients. All the patients will be regularly followed up for optimum dental health. Hematological patients and patients with solid tumours having skeletal metastasis are also screened for dental health and necessary dental treatment carried out. Surgical patients who are in need of obturators are planned in accordance with the head and neck surgery departments. Maxillofacial prosthesis services are also being provided.



- A full time dental OPD started functioning
- Prosthetic rehabilitation was included as part of cancer care therapy
- Started maxillofacial prosthesis service
- Dental screening prior to RT and prior to anti resorptive agents were made mandatory.

PATIENT SERVICES

patients attended the opd	2322
extractions	1325
oral prophylaxis procedures	128
gic restorations	70
obturators	25
root canal treatments	29
Complete dentures	13
removable partial dentures	9
maxillofacial prosthesis	3
cast RPD	1
FPD	13 UNITS
CROWN	1
FLOURIDE CARIIERS	5



Dr.Pramod Sankar. SAssociate Professor

CONFERENCES, SEMINAR, WORK-SHOPS AND PRESENTATIONS

- CME Hospital Infection Control at MCC
- CDE Ethical management of dental practice, Kozhikode
- Anaplastology unlimited- hands on training at pune, india, Presented poster
- ICH-GCP Training at MCC
- BLS & ACLS Training at MCC

RESEARCH PROGRAMS:

"Evaluation of effectiveness of dental intervention and oral care protocol recommended for patients undergoing radiotherapy in a tertiary cancer centre - A Prospective study Started on March 2016.

AWARDS

 Got first runner up for the poster presentation at "ANAPLASTOLOGY UNLIMITED- HANDS ON TRAINING"

STAFF

Dr. Pramod Sankar. S MDS Associate Professor

DEPARTMENT OF ENGINEERING AND MAINTENANCE



Sri. Sudeep K TEngineer

MCC is having a fully fledged Engineering section. The Department undertakes all the construction works(major & minor), Installation and maintenance of all Medical/Electrical equipments, HT Yard, Transformer VCB, Generators medical/clinical/ radiation equipments split and ductable Air conditioners, chiller units ,etc We had managed water supply system in the hospital with number of filtered drinking water outlets and maintain well planned sanitary lines with sewage treatment plant In addition to the above, Engineering wing of MCC is handling the AMC of all Hospital equipments and insurance processing of whole Hospital equipments, building, For each and every needs of hospital engineering department gives timely supports as required and attended all the complaints from all sections the day itself . We communicate with consultants in our construction works and gave necessary instructions regarding works and laison works with BSNL, KSEB, Electrical Inspectorate etc.

- Completed the construction and commissioning of 400 KLD Effluent treatment plant and is working very well now
- Stemcell therapy block and the cord blood bank construction are completed with most modern facilities. There BMT rooms are well equipped

- with ICU Pendant LED luminaries Dynamic pass box, controlling system camera, nurses calling system air handling system etc for achieving Class 10K standard rooms
- Construction and installation works of Linac-2 machine are completed and radiation treatment started with this machine
- Medical records room extension works towards lab waiting area has completed and is utilizing
- Ward partition works in pre op wards are completed
- GI Grills and aluminium sliding partitions are provided in private rooms and wards
- Lot of split and split air conditioners are installed at various places for electrification works are carried out departmentally

CONFERENCES, SEMINAR, WORK-SHOPS AND PRESENTATIONS

 MCC has send two engineering staff to attend the best practices in energy conservation class (ECBC) conducted by EMC at cochin and the classes was very motivative for the energy con-

- servation activities of hospital MCC has send five engineering staff to attend the one day work shop on switch gear training conducted by Electrical Inspectorate Kannur
- Energy conservation activities carried out in the Hospital such as replacing old damaged capacitors, tube lights, rewinded motor etc gives an average saving of Rs 25000/- month in the electricity bill

AWARDS

- We have received state pollution control award for the year 2015-2016 Prize money and the certificate of appreciation was received from the honorable minister of Health & Family welfare Smt K.K Shailaja in a prestigious ceremony held at Kannur
- We got clean office golden crow award for proper file management, waste handling etc from suchitha mission Kerala government

STAFF

Name	Designation
Sri. Sudeep K T	Engineer
Smt. Reena P C	Supervisor, Electrical
Sri. K. Chandran	Supervisor, Plumbing
Sri. T V Satheesh	Supervisor, Electrical
Sri.K. N. Sharath Kumar	Supervisor Civil
Smt. Lijikrishnan	Biomedical Technician
Sri. Sushanth	Electrician
Sri. Nyju	Electrician
Sri. Rajesh	Electrician
Sri. Sunilkumar	Electrician cum plumber
Sri. Rasheed	Plumber
Sri. Jinsithlal	Plumber

DEPARTMENT OF GENERAL ADMINISTRATION



Sri. Rajesh A K Administrative Officer

Recruitment of employees, training, functioning, setting the salaries and benefits of employees and managing employee-employer relations, are some of the primary duties of the Administration. The responsibility of the Administration includes, organizing and supporting the major activities of the Institute and integrating various functions and services. It is a multifaceted Department, comprising of many Divisions and types of personnel, and services. It requires adequate facilities trained employees, efficient systems and controls, and other supporting staff. The policy making body of the Institute is the Governing Body (GB) and the day to day activities are controlled by the Executive Committee (EC). In order to meet the objectives of the Institute, the Administration coordinates the activities of the Centre and creates polices so that all areas of the Institute staff functions efficiently. The Administration recruits, hires hospital staff such as Doctors, Academicians, Engineers, Nurses and other para-medical and scientific/technical staff, for the entire staff requirements of the Institute. The employees are periodically evaluated and proper guidance and training are provided to them to bring out the maximum output. The Director and other Senior Officers lead these administrative services and is directly responsible for the day-to-day operation.

Administration Department is entrusted

with the task of evaluating the staff on a periodical basis and judging the level of their performance and also developing policies and procedures that facilitate the efficiency of daily operations. It reviews, implements and analyzes the overall budget of the Institute and the budgets of different areas of the Institute to make sure they are realistic and stringently followed. At times, it acts as a moderator for staff complaints and tries to resolve the grievances arising out of patient care services. In addition to a great deal of paperworks and daily administrative tasks, the administration also thinks about the future of the Institute and provide additional in-puts on short-term and long-term plans, for its growth and development. It also ensures that Institute objectives are met through the process of selection, development, organization, motivation, management, evaluation and the promotion of human resources. The Administration complies with Government regulations set out for the Institute and its staff. The Department consists of staff looking after the dayto-day affairs of the Centre in accordance with the existing rules and regulations of the Centre and in accordance with Government orders/instructions, issued from time to time. The Administrative Department is running the activities with minimum staff strength, i.e less than 5% of total staff strength of the entire Institution. The Department controls the overall activities of the Centre and consists of the

following major Divisions:

- 1. General Administration Division
- 2. Hospital Administration
- 3. Academic Division & Library and Information Science
- 4. Public Relations and Clinical Services Division
- 5. Accounts Division
- 6. Purchase/ Stores Division & Pharmacy
- 7. Human Resources and Establishment Division
- 8. Security Division

1. GENERAL ADMINISTRATION DI-VISION

This Division handles the overall activities of the Centre which includes maintenance of dispatch and inward registers, Government correspondences, issue of orders, circulars, maintenance of files related to various contracts, convening of various meetings, tapal section etc:- This Division frames policies, guidelines and procedures and make sure that they are adhered to by the staff. This Division also handles activities related to the Hospital and also liaison work with Government and other Departments.

STAFF

Name	Designation
Smt.Preeethudas	PA to Director
Shri. Rejoy.K	Clerk/Cashier/Typist
Shri. Jayadeep.E.K	Clerk/Cashier/Typist
Shri. Jayanandan.A	Clerk/Cashier/Typist
Shri. Sreejith P.K	Clerk/Cashier/Typist
Shri. Dinesh Kumar. T.M	Clerk/Cashier/Typist
Smt.Bindu.T.K	Clerk/Cashier/Typist
Shri. Ganeshan.V	Clerk/Cashier/Typist
Smt.Surekha.M.C	Clerk/Cashier/Typist
Shri. Prasoonan.P.P	Clerk/Cashier/Typist
Shri. Anoop.V	Clerk/Cashier/Typist
Smt.MiniP	Clerk/Cashier/Typist
Smt.Sandhya.K.P	Hospital Assistant
Shri. Shajith.R.P	Attender

2. HOSPITAL ADMINISTRATION

This Division is presently handled by the

Administrative Officer itself, as the Institution is yet to fill up the post of Hospital Administrator. The recruitment procedures are in progress for filling up this post.

3. ACADEMIC DIVISION & LI-BRARY AND INFORMATION SCI-ENCE

The Medical Library, the centre of clinical information centre for the hospital, is keeping pace with recent state of art technology and library activities and continuous to functions as information



resource centre. Library is the heart of the institution. It is the backbone of research and development activities every organizations. Our library deemed to the integral part of the progress of MCC in all its academic activities. Our Medical Library caters to the needs of Doctors, nurses, others Para medical staffs and staff and

students from other hospitals or academic institutions from all over the country.

This Division is headed by the Medical Librarian and will function under the control of the Officer under whose jurisdiction the Library falls. A Library Committee is constituted to formulate policies regarding the smooth functioning of the Medical Library. The working hours of the Library will be as decided by the Library Committee and the Committee will decide the staff for each shift or may entrust this to the Librarian. All administrative work involving import of books, purchase of journals and back volumes of journals, scrutiny of the bills for payment, calling for tenders, quotations etc; are carried out, under this Division.

Major activities

- Documentation work involving indexing of all the periodicals.
- To procure abstracts of required topics of interest from various journals available in our Library and issue to readers on request.
- Preparation of monthly bulletin, which covers all the books received in the particular month and listed according to subject-wise.
- Preparation of bibliographic in anticipation and on demand.

- Daily statement regarding the issue of journals.
- Entering of loose periodicals in the corresponding registers.
- Entering books purchased in the Stock register.
- Price verification of books and invoices.
- Arrangement of loose periodicals, bounds periodicals and books in the Library.
- Classification of nooks and their cataloging.
- Registering of current periodicals.
- Duplications checking.
- Preparation of book order cards.
- Arrangements of cards in separate sequences in the books ordered tray, outstanding order tray and books under process tray.
- Processing verification of books, bill tallying etc:-
- Reference service for both ready reference and long range reference

Facilities:

Departmental Library: Departmental Library started during the year 2012 and at present we have more than 5 Departmental Libraries. Each Department maintain two registers, i.e a Stock register and Issue register. The present Medical Library acts as focal point, which is also the Central Library of the institution.

Up-To-Date

Up-To-Date is an evidence based clinical decision support system by Wolters Kluwer, USA. Up-to-date is continuously updated and is one of the most heavily used medical information resources globally. Up-to-date subscription started from 2013 onwards.

Services:

Reference Services: Our reference section has special collection in the field of oncology with special emphasis on diagnosis, treatment and prevention along with research and education. Multivolume books and books for examination purpose are treated as reference collection. Besides that, one copy of each duel kept in reference. Reference section started in 2013.

24x7 Services: Our library users are busy with their clinical practices at day time and so they cannot utilize their daytime for research activities. To overcome this unavoidable situation Library should be opened for 24 hours. But it is not easy to provide round the clock service with our present staff strength and hence required an alternative solution. To overcome the situation MCC implemented RFID with CCTV camera in the Library, by which users can access the Library using identification cards and without help of staff. RFID started from 2014 onwards

RFID (Radio Frequency Identification) is the wireless non contact use of radiofrequency electromagnetic fields to transfer data, for the purpose of automatically identifying and tracking tag attached to objects. The tag contains electronically stored information. RFID can be used to library circulations operations, shelving, theft detection, and inventorying. Since RFID tags can be read through an item, there is no need to open book or DVD case to scan an item, and stack of books can be read simultaneously. Book tag can be read while books are is motion, which reduces staff time. This can all be done by the borrowers themselves, reducing the need for library staff assistance.

Digitised Medical Library

A Digital Library (also referred to as digital library or digital repository) is a special library with a focused collection of digital objects that can include text, visual material, audio material, video material, stored as electronic media formats (as opposed to print, microform, or other media), along with means for organizing, storing, and retrieving the files and media contained in the library collection. Digitalization of library doesn't mean to write off the printed books but to add the unlimited scope of digital information to conventional information sources.

Implementation of Online Journals& Database

For the initial establishment and journal subscription an amount of Rs. 70 lakhs was provided to the Medical library of MCC. Required electrification works and networking for the online journal access in the Library also completed. At present we have subscribed 52 online journals in the Library.

Main Digital Resources

- a) Database Database is an organized collection of information, of a particular subject or multidisciplinary subject areas. The information of a database can be searched retrieved electronically. The contents include journal articles, newspaper articles, book reviews and conference proceedings etc.
- b) E-journals E-journals, also known as Elec-

tronic journals, or intellectual magazines are that can be accessed via electronic transmission. In practice, this means that they are usually published on the Web. They are a specialized form of electronic document, which provides materials for academic research and study. They are formatted approximately like journal articles in traditional printed journals. The most common database is the one which deals with medical science and allied health sciences. The most common databases in the medical fields of Kerala are Science Direct, EBSCO, MD Consult etc.

Purchase

Print Journal Purchase

Library subscribed 34 print journals in the year. The journals were supplied by three firms, namely Total IT, Prime Magazine and Journal Subscription Services. Prime Magazine supplied 7 journals amounting to Rs. 4, 07,155.91/-; Total IT supplied 23 Journals of Rs. 9, 13, 328.42 and Journal Subscription Services Supplied 4 journals that cost Rs. 5, 80,000.00.

Book Purchase

Books were purchased using non-plan fund. Purchase orders were issued to M/s Aryas Publishers for 250 books for an amount of Rs.16,31,372.47 and an Purchase order for 103 books to M/s Tan Prints amounting Rs.4, 84,196.53.

STAFF

Name	Designation
Sri. Subash Chandran	Medical Librarian
Sri. Harish Babu	Assistant Librarian

4. PUBLIC RELATIONS AND CLINICAL SERVICES DIVISION

Sri. C.S PadmakumarAdministrative Officer (Clinical Services)

Clinical Administration and Public Relations includes, Front Office Management, Public Relations Activities, Medical Records Management and Patients Accounting and Billing.



Major activities:

- Co ordination of academic programs
- Co ordination of training programs for various specialities
- Organising and Supervising Filed Work Training and Project Work Dissertations to Various Professional Courses
- Co-ordination of various Research Projects
- Liaison work with various Governmental and other agencies
- All social activities and public relations activities.
- Receiving and guiding patients and other visitors
- New Patients Registration according to their Socio Economic Background
- Case file arrangement and Issue of Identity cards
- Issue of all investigatory reports
- All cash transactions of patients
- Patients and relatives guidance and counseling
- Implementation of various patient welfare services
 - Chis Plus
 - Karunya Benevolent Fund
 - Sukrutham
 - Cancer Suraksha Scheme
 - Thalolam
 - Comprehensive Health Care Scheme for Scheduled Tribe
 - Snehasanthwanam for Endosulfan victims
 - Society for Medical Assistance to the Poor
 - ESI Scheme
 - Pondichery Medical Relief Society
 - Prime Minister's Relief Fund
 - Chief Ministers Relief Fund
 - Patient Welfare fund of MCC
- Issue of various certificates to patients
- Issue of railway concession forms
- Guidance and issue of certificates for financial aid from both government and private agencies
- Death register maintenance and periodical reporting to concerned authority
- All types of correspondence related to patients
- Treatment expenditure Re imbursement procedures for various agencies

- Guidance and assistance to various trainees coming here for training.
- Issue press releases to print and audio visual medias.
- Management of patients and their relatives complaints and suggestions.
- Apprenticeship training for Front Office Assistants and Computer Operators.
- Maintain up to date registers, regarding, the names and contact numbers of all employees of

Clinical Achievements -2015

Descriptions	2015
New Cases	3910
Non Cancerous Cases	1872
Follow up cases	47869
Non Cancerous cases(follow up cases)	2544
Total Patients	55722
In patients	3821
Day CT Injections	10185
IP CT Injections	2086
Total CT Injections	12270
Observation cases	56
Major Surgeries	1208
Minor Surgeries	345
Total surgeries	1553
Scopies	1767
X-ray	4627
USG	958
Mammogram	1470
CT Scan	2927
Esophageal stenting	1
Biopsy	2890
FNAC	913
Cytology	2356
Histopathology	4453
Haematology	42283
Biochemistry	43865
Urine analysis	2261
BMA	357
Peripheral smear	702
ECG	590
Bronchoscopy	217

the Centre.

- Maintain up to date registers, regarding, the names and contact numbers of other major hospitals, Govt. offices etc.
- Maintain up to date registers showing the details of all calls (official and personal) made through the exchange.
- Connect incoming external phone calls to the concerned staff.

	1
RT Patients(in fractions)	19126
Number of Patients RT	926
Brachytherapy	132
Brachytherapy (pt. bases)	98
RT Simulator	434
Volunteer Training programme (ECDC)	12
Cancer Awarness Classess	74
Early Cancer Detection Camp	140
Exhibition	10
Work Shop	1
CME	О
Blood Donation	457
Component Preparation	7940
Screening Test	4121
Blood Donation Camp	23
ABG	665
No.of FLUID	453
CNE	4
Linac(No.of patient RT)	535
Linac(RT patient in fractions)	31828
Tumour Marker	4272
Second Opinion	2013
Culture and sensitivity	5224
Sputum -AFB	541
Environmental sample	497
MRI	1227
Gram stain	431
Fungal culture	121
SEROLOGY	8152
4D CT	1284
BMT	15

Details of financial assistance schemes implemented in MCC

Scheme	No. of Patients	Expenditure in Rs.
ASWAS	12	42880
CHIS PLUS	2974	76330686
CSS	65	6156092
СНСР	144	4359763
ESI	148	11489053
KBF	3641	156579770
PMNRF	16	765728
PMRS	14	823004
PWF	15	176771
SNEHA SANTHWANAM	16	550302
SUKRUTHAM	924	38090070
THALOLAM	39	1404842
Total	8008	296768960

Kerala State Right to Service Act – 2012

Kerala State Right to Service Act – 2012 has implemented in MCC from 2014 May onwards.

During the year 2015 - 16, 16, 462 applications has been received for various services and the same has been resolved within time limit. The details of service available are shown below:

Sl.No	Name of Service	Desig- nated Officer	Time limit	First appellate authority	Second appellate authority
1	Right to obtain Medical Certificates/Treat- ment Certificates for various purposes	Treating Doctor	3 days	Administrative Officer(Clinical Services)	Director
2	Right to obtain Certificates for financial assistance from various sources	Treating Doctor	3 days	Administrative Officer(Clinical Services)	Director
3	Right to obtain Certificates for re imbursement claims for investigations/treatment	Treating Doctor	7 days	Administrative Officer(Clinical Services)	Director
4	Right to obtain Train concession forms for cancer patients	Hospital Assistant	1 day	Administrative Officer(Clinical Services)	Director

MALAYALAM - OFFICIAL LANGUAGE

- More than 90% of the files in MCC are in Malayalam language
- Formulated Bharana Bhasha Ekopana Samidhi
- Formulated Paribhasha Cell
- "Shreshta Bhasha Dinam" and "Shreshta Bhasha Varanacharanam" were also celebrated in MCC on November, 2015. As part of this programe, various literary programs were con-

ducted for staff and students. The winners were awarded in a public function presided by Dr. Sangeetha K Nayanar, Professor and HOD, CLS & TR MCC. The programe was inaugurated by well known writer, mural painter and Kendra Sahithya Academy Emirates Fellow Shri. K.K Marar. Dr. Sithara Aravind, Assistant Professor in Pathology and Sri. C.S Padmakumar, Administrative Officer (CS) were also felicitated in the function.

STAFF

Name	Designation
C.S Padmakumar	Administrative Officer
	(Clinical Services) HOD
Smt. Mahija P.M	Hospital Assistant
Smt. Shyni D. R	Hospital Assistant
Smt. Bindu V	Hospital Assistant
Smt. Reena K	Hospital Assistant
Smt. Anupama Achuthan	Hospital Assistant
Smt. Sreeja K	Hospital Assistant
Smt. Bhavana Moukthi M.B	Hospital Assistant
Smt. Deepa Chenoli	Hospital Assistant
Smt. Remya V	Hospital Assistant
Smt. Soorya M.C	Hospital Assistant
Smt. Bindu T.N	Hospital Assistant
Smt. Honey Mol	Hospital Assistant
Smt. Aswani V	Hospital Assistant
Sri. Rajeevan U	Telephone Operator
Sri. Ratheesh	Attender

5. ACCOUNTS DIVISION

This Division plays a key role in up-keeping the financial matters of the Centre. The Finance/Accounts Division manages financial activities including all payments and receivables related to the Institution. The Finance Division advises the Director on financial policy and long-range planning, establishes procedures for accounting functions, receives and deposits all cash received by the hospital, and approves the payments of salaries and other expenditures.

The important activities carried by this Division are as follows:

- All works pertaining to preparation of annual budget, salary disbursal, maintaining PF accounts of staff members all payments & receipts, maintenance of all books, ledgers and registers, all banking transactions, auditing etc are handled by this Division.
- Billing for services rendered by the hospital wing and for receiving money on behalf of the Centre.
- Making payments for supplies and services received and disbursement of pay and allowances of the staff of the Centre.

- Preparation and maintenance of the accounts the Centre
- Preparation of the budget documents (Plan & Non-Plan) schemes and assisting the Director in exercising proper budget control.
- Paying for supplies and equipments.
- Handling all records pertaining to hospital finance.
- Keeping all records of assets and liabilities.

As the post of Accounts Officer is lying vacant, Shri.V.Sajeendran, Finance Officer, Retd from the O/o Chief Engineer, Irrigation Project II, Thiruvananthapuram, is managing the Division, as Finance Officer, on temporary basis. However recruitment procedures are initiated for filling up this post.

Grant-in aid

Grant in aid received during the year 2015-16 are as follows:

- PLAN Rs.16,75,00,000/- released out of total 22 crores
- 14th Finance Commission Award Rs.5 crores.
- NON-PLAN 8,68,45,000/-

6. PURCHASE/ STORES DIVISION & PHARMACY

Purchase Division

All purchase matters including medicine purchase are handled by this Division. All purchases of the Centre are routed through this Division, including local purchases. Purchase procedures are carried out, following Store Purchase Rules. The important functions of this Division are as follows:

· To ensure competent quality execution of all

- regular purchasing duties and administrative works.
- To prepare reports and summarize data including sales report and book value.
- To support relevant departments with quotations for the purpose of tenders.
- To monitor and co-ordinate deliveries of items between suppliers to ensure that all items are delivered to site/store on time.
- To plan and manage inventory levels of materials or products.

Major equipments purchased during the period are as follows:

Sl.No	Item	Amount	Name of the Supplier
1	-80 degree C Deep Freezer – 1 No (Model: DW-86 L 959, Haier	Rs.14,85,000/- (Invoice no: HAE/093 dated 02/03/2015)	M/s. Haemolab Equipments, Thejus, 37/2605 D, Nilavareth Lane, Azad Road, Kaloor, Cochin – 682 017
2	Apheresis Equipment (Model: Spectra OPtia)	Rs.14,00,000/- (Invoice no: K/C001479/15- 16 dated 28/01/2016)	M/s. Kochin Inlab Equipments India Pvt. Ltd. Door # 28/2391-D, Vihaan, Chilavannur, Kadavanthra-PO, Kochi – 682 020
3	Spectrophotometer (Model: ND-2000c)	Rs.7,50,000/- (Invoice No: 097dated 11/05/2015)	M/s. JH BIO Innovations Pvt. Ltd, # 3, 2nd Floor, Shivalaya Arcade, Sanjay Nagar Main Road, Sanjay Na- gar, Bangalore – 560 094
4	Bipap Machine (Make & Model No: PHILIPS RESPIRONICS BIPAP A40) - 04 Nos.	Rs.6,60,000/- (Invoice No: 39 dated 24/04/2015)	M/s. Anamdev Engineers, 1st Floor, "Vrindavan", Door No. 43/1606 B, North Railway Station Road, Ernakulam, Cochin – 682 018
5	Laboratory Centrifuge for Routine Use (Model: THERMO SCIENTIFIC SORVALL ST8)	Rs.6,20,000/- (Invoice No: K/C/001464/14-15 dated 21/02/2015)	M/s. Kochin Inlab Equipments India Pvt. Ltd. Door # 28/2391-D, Vihaan, Chilavannur, Kadavanthra P.O., Kochi – 682 020
6	Defibrillator (Model: ZOLL M series) – 3 nos	Rs, 9,45,000/- (Invoice No. 124 dated 27/02/2016)	M/s. Medasis India 1st Floor, Fathima Building, Arabind Ghosh Road, Calicut – 673 001

Medicine purchase

The entire medicines, consumables, surgical disposables, X-ray films, common drugs, antibiotics, re-agents etc:-, required for the Centre, is purchased through this Division. E-tender procedures are followed for the purchase of medicines on yearly basis. Purchase procedures are initiated by giving wide publicity through newspapers and website of MCC. A pre bid meeting is conducted with potential Suppliers and tenders

are floated. Selected firms are to execute a Supply agreement with MCC and payment shall be released based on the supply and proper checking of bills. Non-quoted medicines/emergency medicines are purchased from Neethi stores/Local market, subject to availability. Total purchase amount of medicines during the year 2015-16 is Rs. 16,66,06,578/- (Sixteen crores sixty six lakhs six thousand five hundred and seventy eight only).

Pharmacy Division

MCC Pharmacy, due to the peculiar location of the Centre, has much significance in providing medicines for the patients in MCC. As the Centre is situated far away from Thalassery town it is necessary that all required medicines



needs to have adequate stock. Non-availability of medicines in the Pharmacy will force poor patients to travel long way to Thalassery for availing the medicines. Moreover there is also possibility that cancer drugs might not be available in medical stores in Thalassery area.

The main activities of Pharmacy are as follows:

 To ensure that sufficient quantity of medicines and other items are stored/stocked in the Store for ready issue.

- To assist the Clinicians in obtaining latest information regarding any drug in terms of its trade name, manufacturers name, source details of package etc;_
- 3. To check the drugs and other items on receipt in the Pharmacy, from stores/suppliers/main store regarding their nomenclature, date of manufacture, date of expiry, shelf life and any sign of deterioration, damage or defects if any.
- 4. To issue drugs and other items from Pharmacy to OPD/Wards/ICU's/OT and other Departments after receiving proper indents.
- 5. To maintain the details of drugs and other items issued in register.
- 6. To ensure that medicinal products are stored appropriately and securely to ensure freshness and potency
- 7. To keep up to date with recent developments in the pharmaceutical industry.

STAFF

Name	Designation
Sajeevan.P	Pharmacist
Rachana. M	Pharmacist
Viju V S	Store keeper
Suganth	Assistant Pharmacist
Nisha Gangan TV	Assistant Pharmacist
Sajitha P	Assistant Pharmacist
Sajila V K	Assistant Pharmacist
Sabitha M V	Pharmacy Assistant
Bindu K T	Pharmacy Assistant
Darley joseph	Pharmacy Assistant
Refsina V	Cashier

At present there are two Pharmacies operating in MCC, one the main Pharmacy and the other (IP Pharmacy) in the 2nd floor, exclusively for IP patients. The main Pharmacy is having the facility of Cold storage system (Walk in cooler) for maintaining the potency of Drugs. Separate Narcotic Drugs counter is also provided in main Pharmacy. All medicines and consumables related to cancer treatment, i.e, anti-cancer drugs, surgical & disposables, antibiotics, reagents, X-ray films etc;- are purchased through this Division. The Pharmacy Division con-

sists of Pharmacy Main Store, Main Pharmacy, IP Pharmacy and Storage area. The Main Pharmacy functions 24 x 7 hrs and the IP Pharmacy functions during day time. On requirement and proper indent from the Pharmacist, drugs are purchased through the Purchase Division and supplied to the Pharmacy main Store. The main store keeps records of the stock and issue medicines to various sections like main Pharmacy, IP pharmacy, Wards, Operation theatre etc:-. Considering the large number of patients, medicines are issued through token system,

which reduces the rush in front of Pharmacy. This Division is headed by the Pharmacist, and supported by Assistant Pharmacists, Pharmacy Assistants, Data entry operator and Ward Assistants. Details of purchase and sales during the year 2015-16 is as below:

• Total purchase amount - Rs. 16,66,06,578/-

• Total sale amount - Rs.17,68,07,162/-

Store Division

This Division is headed by Store Keeper and deals with stock handling, maintenance of Central Stock Register, condemnation, disbursement of required items to various Departments/Divisions, printing & stationary, local purchase etc:- Stock verification is carried out in all Departments/Divisions and Pharmacy of the Centre annually.

The Store Keeper is under direct control of

Purchase Officer/Administrative Officer. This Division works in tandem with the Purchase Division and mainly looks after the physical custody of stores, proper inventory control, preservation of stores, receipt of stores, movement of stores, including packing and forwarding, issue of stores, accounting of stores. This Division ensures that bills with documents in



Lasitha KV Store Keeper

respect of accepted items are cleared immediately to the Accounts section, with a copy to the purchase section and will watch purchase orders periodically for dates of delivery, especially when such items are critical in stock and inform purchase section.

8. HUMAN RESOURCES AND ESTABLISHMENT DIVISION

Staff requirements for each section of the Hospital, including Senior Administrative Staff, Academic Staff Non-academic staff, Paramedical staff, Technical staff, Junior Administrative staff, Last grade staff etc:- are being timely met by the efforts of this Division. Approved recruitment guidelines are implemented for all recruitment procedures for the appointment of academic and non-academic staff. As per Service Rules of MCC the recruitment authority for Academic staff/ Senior Administrative Staff is the Staff Selection Committee. The present Staff Selection comprises of the following members:

1	Secretary to Government, Health Department or his nominee	Chairman
2	Secretary to Government, Planning & Economic Affairs Department or his nominee	Member
3	Secretary to Government, Finance Department or his nominee	Member
4	Members of Scientific Committee	Members
5	External subject expert(s)	Member
6	Director, Malabar Cancer Centre Society, Thalassery	Convener

The recruitment authority for Paramedical, Nursing, Auxiliary, Technical staff, Junior administration staff Last grade etc: is the Director or Recruitment Committee constituted for the purpose. The present Recruitment Committee comprises of the follows:

1	Director-MCC
2	Subject expert
3	HOD of concerned Department
4	Special Officer
5	Administrative Officer
6	Administrative Officer (Clinical Services)

This Division undertakes responsibilities in facilitating the selection process and creates offer letters and employment contracts. The establishment works of this Centre are handled under this Division. All recruitment procedures for academic staff as well as non-academic staff are performed by this Division. This Division handles leave matters of staff, service matters, maintenance of service book, dealing with Government related communications, etc. During the year 2015-16, 30 employees have newly joined this Institution and 11 numbers of staff had relieved from the Institution, as detailed below:

Staff who had joined the Institution during 01.04.2015 to 31.03.2016

1 Vini Raveendran X ray Technician 01/07/2015 2 Dr. Ashish Bens Assistant Professor 04/07/2015 3 Dr. Kandathil Joseph Philip Assistant Professor 12/07/2015 4 Soumya NM Lecturer 06/12/2015 5 Sabitha M.V. Pharmacy Assistant 18/01/2016 6 Jensy R Coding Clerk 22/01/2016 7 Akhila Puthilon Kunnath Laboratory Assistant 29/01/2016 8 Sreeja K.V. Laboratory Assistant 01/02/2016 9 Arunkumar ES Dosimetrist/Physics Assistant 01/02/2016 10 Vincy Augustine MA Lab Technician 03/02/2016 11 Ramitha MG Lab Technician 03/02/2016 12 Dr. Noushad A Assistant Professor 03/02/2016 13 Siju VA Lab Technician 09/02/2016 14 Rachana M. Pharmacist 10/02/2016 15 Viju V.S. Store Keeper 11/02/2016 16 Namitha P.K.	Sl. no.	Name	Designation	Joining Date
3 Dr. Kandathil Joseph Philip	1	Vini Raveendran	X ray Technician	01/07/2015
4 Soumya NM Lecturer 06/12/2015 5 Sabitha M.V. Pharmacy Assistant 18/01/2016 6 Jensy R Coding Clerk 22/01/2016 7 Akhila Puthilon Kunnath Laboratory Assistant 29/01/2016 8 Sreeja K.V. Laboratory Assistant 01/02/2016 9 Arunkumar ES Dosimetrist/Physics Assistant 01/02/2016 10 Vincy Augustine MA Lab Technician 03/02/2016 11 Ramitha MG Lab Technician 03/02/2016 12 Dr. Noushad A Assistant Professor 03/02/2016 13 Siju VA Lab Technician 09/02/2016 14 Rachana M. Pharmacist 10/02/2016 15 Viju V.S. Store Keeper 11/02/2016 16 Namitha P.K. Lab Technician 13/02/2016 17 Balukrishnan SR OT Technician 17/02/2016 18 Aneesh N Lab Technician 17/02/2016 19 Dhanya Prabha N. Lab Technician	2	Dr. Ashish Bens	Assistant Professor	04/07/2015
5 Sabitha M.V. Pharmacy Assistant 18/01//2016 6 Jensy R Coding Clerk 22/01/2016 7 Akhila Puthilon Kunnath Laboratory Assistant 29/01/2016 8 Sreeja K.V. Laboratory Assistant 01/02/2016 9 Arunkumar ES Dosimetrist/Physics Assistant 01/02/2016 10 Vincy Augustine MA Lab Technician 03/02/2016 11 Ramitha MG Lab Technician 03/02/2016 12 Dr. Noushad A Assistant Professor 03/02/2016 13 Siju VA Lab Technician 09/02/2016 14 Rachana M. Pharmacist 10/02/2016 15 Viju V.S. Store Keeper 11/02/2016 16 Namitha P.K. Lab Technician 13/02/2016 17 Balukrishnan SR OT Technician 17/02/2016 18 Aneesh N Lab Technician 17/02/2016 19 Dhanya Prabha N. Lab Technician 17/02/2016 20 Biji KR Lab Technician <td>3</td> <td>Dr. Kandathil Joseph Philip</td> <td>Assistant Professor</td> <td>12/07/2015</td>	3	Dr. Kandathil Joseph Philip	Assistant Professor	12/07/2015
6 Jensy R Coding Clerk 22/01/2016 7 Akhila Puthilon Kunnath Laboratory Assistant 29/01/2016 8 Sreeja K.V. Laboratory Assistant 01/02/2016 9 Arunkumar ES Dosimetrist/Physics Assistant 01/02/2016 10 Vincy Augustine MA Lab Technician 03/02/2016 11 Ramitha MG Lab Technician 03/02/2016 12 Dr. Noushad A Assistant Professor 03/02/2016 13 Siju VA Lab Technician 09/02/2016 14 Rachana M. Pharmacist 10/02/2016 15 Viju V.S. Store Keeper 11/02/2016 16 Namitha P.K. Lab Technician 13/02/2016 17 Balukrishnan SR OT Technician 17/02/2016 18 Aneesh N Lab Technician 17/02/2016 19 Dhanya Prabha N. Lab Technician 17/02/2016 20 Biji KR Lab Technician 17/02/2016 21 Nameetha S Medical Record Attender	4	Soumya NM	Lecturer	06/12/2015
7 Akhila Puthilon Kunnath Laboratory Assistant 29/01/2016 8 Sreeja K.V. Laboratory Assistant 01/02/2016 9 Arunkumar ES Dosimetrist/Physics Assistant 01/02/2016 10 Vincy Augustine MA Lab Technician 03/02/2016 11 Ramitha MG Lab Technician 03/02/2016 12 Dr. Noushad A Assistant Professor 03/02/2016 13 Siju VA Lab Technician 09/02/2016 14 Rachana M. Pharmacist 10/02/2016 15 Viju V.S. Store Keeper 11/02/2016 16 Namitha P.K. Lab Technician 13/02/2016 17 Balukrishnan SR OT Technician 17/02/2016 18 Aneesh N Lab Technician 17/02/2016 20 Biji KR Lab Technician 17/02/2016 21 Nameetha S Medical Record Attender 18/02/2016 22 Jyolsana Raghavan Lab Technician 19/02/2016 23 Thahira D Blood Ba	5	Sabitha M.V.	Pharmacy Assistant	18/01//2016
8 Sreeja K.V. Laboratory Assistant 01/02/2016 9 Arunkumar ES Dosimetrist/Physics Assistant 01/02/2016 10 Vincy Augustine MA Lab Technician 03/02/2016 11 Ramitha MG Lab Technician 03/02/2016 12 Dr. Noushad A Assistant Professor 03/02/2016 13 Siju VA Lab Technician 09/02/2016 14 Rachana M. Pharmacist 10/02/2016 15 Viju V.S. Store Keeper 11/02/2016 16 Namitha P.K. Lab Technician 13/02/2016 17 Balukrishnan SR OT Technician 17/02/2016 18 Aneesh N Lab Technician 17/02/2016 19 Dhanya Prabha N. Lab Technician 17/02/2016 20 Biji KR Lab Technician 17/02/2016 21 Nameetha S Medical Record Attender 18/02/2016 22 Jyolsana Raghavan Lab Technician 19/02/2016 23 Thahira D Blood Bank Tech	6	Jensy R	Coding Clerk	22/01/2016
9 Arunkumar ES Dosimetrist/Physics Assistant 01/02/2016 10 Vincy Augustine MA Lab Technician 03/02/2016 11 Ramitha MG Lab Technician 03/02/2016 12 Dr. Noushad A Assistant Professor 03/02/2016 13 Siju VA Lab Technician 09/02/2016 14 Rachana M. Pharmacist 10/02/2016 15 Viju V.S. Store Keeper 11/02/2016 16 Namitha P.K. Lab Technician 13/02/2016 17 Balukrishnan SR OT Technician 17/02/2016 18 Aneesh N Lab Technician 17/02/2016 19 Dhanya Prabha N. Lab Technician 17/02/2016 20 Biji KR Lab Technician 17/02/2016 21 Nameetha S Medical Record Attender 18/02/2016 22 Jyolsana Raghavan Lab Technician 19/02/2016 23 Thahira D Blood Bank Tech 22/02/2016 24 Sobhith VK Medical Social Worker <td>7</td> <td>Akhila Puthilon Kunnath</td> <td>Laboratory Assistant</td> <td>29/01/2016</td>	7	Akhila Puthilon Kunnath	Laboratory Assistant	29/01/2016
10 Vincy Augustine MA Lab Technician 03/02/2016 11 Ramitha MG Lab Technician 03/02/2016 12 Dr. Noushad A Assistant Professor 03/02/2016 13 Siju VA Lab Technician 09/02/2016 14 Rachana M. Pharmacist 10/02/2016 15 Viju V.S. Store Keeper 11/02/2016 16 Namitha P.K. Lab Technician 13/02/2016 17 Balukrishnan SR OT Technician 17/02/2016 18 Aneesh N Lab Technician 17/02/2016 19 Dhanya Prabha N. Lab Technician 17/02/2016 20 Biji KR Lab Technician 17/02/2016 21 Nameetha S Medical Record Attender 18/02/2016 22 Jyolsana Raghavan Lab Technician 19/02/2016 23 Thahira D Blood Bank Tech 22/02/2016 24 Sobhith VK Medical Social Worker 22/02/2016 25 Sajila VK Assistant Pharmacist <	8	Sreeja K.V.	Laboratory Assistant	01/02/2016
11 Ramitha MG Lab Technician 03/02/2016 12 Dr. Noushad A Assistant Professor 03/02/2016 13 Siju VA Lab Technician 09/02/2016 14 Rachana M. Pharmacist 10/02/2016 15 Viju V.S. Store Keeper 11/02/2016 16 Namitha P.K. Lab Technician 13/02/2016 17 Balukrishnan SR OT Technician 17/02/2016 18 Aneesh N Lab Technician 17/02/2016 19 Dhanya Prabha N. Lab Technician 17/02/2016 20 Biji KR Lab Technician 17/02/2016 21 Nameetha S Medical Record Attender 18/02/2016 22 Jyolsana Raghavan Lab Technician 19/02/2016 23 Thahira D Blood Bank Tech 22/02/2016 24 Sobhith VK Medical Social Worker 22/02/2016 25 Sajila VK Assistant Pharmacist 22/02/2016 26 Sajitha P Assistant Pharmacist	9	Arunkumar ES	Dosimetrist/Physics Assistant	01/02/2016
12 Dr. Noushad A Assistant Professor 03/02/2016 13 Siju VA Lab Technician 09/02/2016 14 Rachana M. Pharmacist 10/02/2016 15 Viju V.S. Store Keeper 11/02/2016 16 Namitha P.K. Lab Technician 13/02/2016 17 Balukrishnan SR OT Technician 17/02/2016 18 Aneesh N Lab Technician 17/02/2016 19 Dhanya Prabha N. Lab Technician 17/02/2016 20 Biji KR Lab Technician 17/02/2016 21 Nameetha S Medical Record Attender 18/02/2016 22 Jyolsana Raghavan Lab Technician 19/02/2016 23 Thahira D Blood Bank Tech 22/02/2016 24 Sobhith VK Medical Social Worker 22/02/2016 25 Sajila VK Assistant Pharmacist 22/02/2016 26 Sajitha P Assistant Pharmacist 22/02/2016 27 Aswini V. Hospital Assistant <	10	Vincy Augustine MA	Lab Technician	03/02/2016
13 Siju VA Lab Technician 09/02/2016 14 Rachana M. Pharmacist 10/02/2016 15 Viju V.S. Store Keeper 11/02/2016 16 Namitha P.K. Lab Technician 13/02/2016 17 Balukrishnan SR OT Technician 17/02/2016 18 Aneesh N Lab Technician 17/02/2016 19 Dhanya Prabha N. Lab Technician 17/02/2016 20 Biji KR Lab Technician 17/02/2016 21 Nameetha S Medical Record Attender 18/02/2016 22 Jyolsana Raghavan Lab Technician 19/02/2016 23 Thahira D Blood Bank Tech 22/02/2016 24 Sobhith VK Medical Social Worker 22/02/2016 25 Sajila VK Assistant Pharmacist 22/02/2016 26 Sajitha P Assistant Pharmacist 22/02/2016 27 Aswini V. Hospital Assistant 29/02/2016 28 Sandhya Devi Hospital Assistant <td< td=""><td>11</td><td>Ramitha MG</td><td>Lab Technician</td><td>03/02/2016</td></td<>	11	Ramitha MG	Lab Technician	03/02/2016
14 Rachana M. Pharmacist 10/02/2016 15 Viju V.S. Store Keeper 11/02/2016 16 Namitha P.K. Lab Technician 13/02/2016 17 Balukrishnan SR OT Technician 17/02/2016 18 Aneesh N Lab Technician 17/02/2016 19 Dhanya Prabha N. Lab Technician 17/02/2016 20 Biji KR Lab Technician 17/02/2016 21 Nameetha S Medical Record Attender 18/02/2016 22 Jyolsana Raghavan Lab Technician 19/02/2016 23 Thahira D Blood Bank Tech 22/02/2016 24 Sobhith VK Medical Social Worker 22/02/2016 25 Sajila VK Assistant Pharmacist 22/02/2016 26 Sajitha P Assistant Pharmacist 22/02/2016 27 Aswini V. Hospital Assistant 29/02/2016 28 Sandhya Devi Hospital Assistant 29/02/2016 29 Prachith K.S Coding Clerk 01/03/2016	12	Dr. Noushad A	Assistant Professor	03/02/2016
15 Viju V.S. Store Keeper 11/02/2016 16 Namitha P.K. Lab Technician 13/02/2016 17 Balukrishnan SR OT Technician 17/02/2016 18 Aneesh N Lab Technician 17/02/2016 19 Dhanya Prabha N. Lab Technician 17/02/2016 20 Biji KR Lab Technician 17/02/2016 21 Nameetha S Medical Record Attender 18/02/2016 22 Jyolsana Raghavan Lab Technician 19/02/2016 23 Thahira D Blood Bank Tech 22/02/2016 24 Sobhith VK Medical Social Worker 22/02/2016 25 Sajila VK Assistant Pharmacist 22/02/2016 26 Sajitha P Assistant Pharmacist 22/02/2016 27 Aswini V. Hospital Assistant 29/02/2016 28 Sandhya Devi Hospital Assistant 29/02/2016 29 Prachith K.S Coding Clerk 01/03/2016	13	Siju VA	Lab Technician	09/02/2016
16 Namitha P.K. Lab Technician 13/02/2016 17 Balukrishnan SR OT Technician 17/02/2016 18 Aneesh N Lab Technician 17/02/2016 19 Dhanya Prabha N. Lab Technician 17/02/2016 20 Biji KR Lab Technician 17/02/2016 21 Nameetha S Medical Record Attender 18/02/2016 22 Jyolsana Raghavan Lab Technician 19/02/2016 23 Thahira D Blood Bank Tech 22/02/2016 24 Sobhith VK Medical Social Worker 22/02/2016 25 Sajila VK Assistant Pharmacist 22/02/2016 26 Sajitha P Assistant Pharmacist 22/02/2016 27 Aswini V. Hospital Assistant 29/02/2016 28 Sandhya Devi Hospital Assistant 29/02/2016 29 Prachith K.S Coding Clerk 01/03/2016	14	Rachana M.	Pharmacist	10/02/2016
17 Balukrishnan SR OT Technician 17/02/2016 18 Aneesh N Lab Technician 17/02/2016 19 Dhanya Prabha N. Lab Technician 17/02/2016 20 Biji KR Lab Technician 17/02/2016 21 Nameetha S Medical Record Attender 18/02/2016 22 Jyolsana Raghavan Lab Technician 19/02/2016 23 Thahira D Blood Bank Tech 22/02/2016 24 Sobhith VK Medical Social Worker 22/02/2016 25 Sajila VK Assistant Pharmacist 22/02/2016 26 Sajitha P Assistant Pharmacist 22/02/2016 27 Aswini V. Hospital Assistant 29/02/2016 28 Sandhya Devi Hospital Assistant 29/02/2016 29 Prachith K.S Coding Clerk 01/03/2016	15	Viju V.S.	Store Keeper	11/02/2016
18 Aneesh N Lab Technician 17/02/2016 19 Dhanya Prabha N. Lab Technician 17/02/2016 20 Biji KR Lab Technician 17/02/2016 21 Nameetha S Medical Record Attender 18/02/2016 22 Jyolsana Raghavan Lab Technician 19/02/2016 23 Thahira D Blood Bank Tech 22/02/2016 24 Sobhith VK Medical Social Worker 22/02/2016 25 Sajila VK Assistant Pharmacist 22/02/2016 26 Sajitha P Assistant Pharmacist 22/02/2016 27 Aswini V. Hospital Assistant 29/02/2016 28 Sandhya Devi Hospital Assistant 29/02/2016 29 Prachith K.S Coding Clerk 01/03/2016	16	Namitha P.K.	Lab Technician	13/02/2016
19 Dhanya Prabha N. Lab Technician 17/02/2016 20 Biji KR Lab Technician 17/02/2016 21 Nameetha S Medical Record Attender 18/02/2016 22 Jyolsana Raghavan Lab Technician 19/02/2016 23 Thahira D Blood Bank Tech 22/02/2016 24 Sobhith VK Medical Social Worker 22/02/2016 25 Sajila VK Assistant Pharmacist 22/02/2016 26 Sajitha P Assistant Pharmacist 22/02/2016 27 Aswini V. Hospital Assistant 29/02/2016 28 Sandhya Devi Hospital Assistant 29/02/2016 29 Prachith K.S Coding Clerk 01/03/2016	17	Balukrishnan SR	OT Technician	17/02/2016
20 Biji KR Lab Technician 17/02/2016 21 Nameetha S Medical Record Attender 18/02/2016 22 Jyolsana Raghavan Lab Technician 19/02/2016 23 Thahira D Blood Bank Tech 22/02/2016 24 Sobhith VK Medical Social Worker 22/02/2016 25 Sajila VK Assistant Pharmacist 22/02/2016 26 Sajitha P Assistant Pharmacist 22/02/2016 27 Aswini V. Hospital Assistant 29/02/2016 28 Sandhya Devi Hospital Assistant 29/02/2016 29 Prachith K.S Coding Clerk 01/03/2016	18	Aneesh N	Lab Technician	17/02/2016
21 Nameetha S Medical Record Attender 18/02/2016 22 Jyolsana Raghavan Lab Technician 19/02/2016 23 Thahira D Blood Bank Tech 22/02/2016 24 Sobhith VK Medical Social Worker 22/02/2016 25 Sajila VK Assistant Pharmacist 22/02/2016 26 Sajitha P Assistant Pharmacist 22/02/2016 27 Aswini V. Hospital Assistant 29/02/2016 28 Sandhya Devi Hospital Assistant 29/02/2016 29 Prachith K.S Coding Clerk 01/03/2016	19	Dhanya Prabha N.	Lab Technician	17/02/2016
22 Jyolsana Raghavan Lab Technician 19/02/2016 23 Thahira D Blood Bank Tech 22/02/2016 24 Sobhith VK Medical Social Worker 22/02/2016 25 Sajila VK Assistant Pharmacist 22/02/2016 26 Sajitha P Assistant Pharmacist 22/02/2016 27 Aswini V. Hospital Assistant 29/02/2016 28 Sandhya Devi Hospital Assistant 29/02/2016 29 Prachith K.S Coding Clerk 01/03/2016	20	Biji KR	Lab Technician	17/02/2016
23 Thahira D Blood Bank Tech 22/02/2016 24 Sobhith VK Medical Social Worker 22/02/2016 25 Sajila VK Assistant Pharmacist 22/02/2016 26 Sajitha P Assistant Pharmacist 22/02/2016 27 Aswini V. Hospital Assistant 29/02/2016 28 Sandhya Devi Hospital Assistant 29/02/2016 29 Prachith K.S Coding Clerk 01/03/2016	21	Nameetha S	Medical Record Attender	18/02/2016
24 Sobhith VK Medical Social Worker 22/02/2016 25 Sajila VK Assistant Pharmacist 22/02/2016 26 Sajitha P Assistant Pharmacist 22/02/2016 27 Aswini V. Hospital Assistant 29/02/2016 28 Sandhya Devi Hospital Assistant 29/02/2016 29 Prachith K.S Coding Clerk 01/03/2016	22	Jyolsana Raghavan	Lab Technician	19/02/2016
25 Sajila VK Assistant Pharmacist 22/02/2016 26 Sajitha P Assistant Pharmacist 22/02/2016 27 Aswini V. Hospital Assistant 29/02/2016 28 Sandhya Devi Hospital Assistant 29/02/2016 29 Prachith K.S Coding Clerk 01/03/2016	23	Thahira D	Blood Bank Tech	22/02/2016
26Sajitha PAssistant Pharmacist22/02/201627Aswini V.Hospital Assistant29/02/201628Sandhya DeviHospital Assistant29/02/201629Prachith K.SCoding Clerk01/03/2016	24			22/02/2016
27 Aswini V. Hospital Assistant 29/02/2016 28 Sandhya Devi Hospital Assistant 29/02/2016 29 Prachith K.S Coding Clerk 01/03/2016	25	Sajila VK	Assistant Pharmacist	22/02/2016
28 Sandhya Devi Hospital Assistant 29/02/2016 29 Prachith K.S Coding Clerk 01/03/2016	26	Sajitha P	Assistant Pharmacist	22/02/2016
29 Prachith K.S Coding Clerk 01/03/2016	27	Aswini V.	Hospital Assistant	29/02/2016
	28	Sandhya Devi	Hospital Assistant	29/02/2016
30 Sreejesh P.P. OT Technician 02/03/2016	29	Prachith K.S	Coding Clerk	01/03/2016
	30	Sreejesh P.P.	OT Technician	02/03/2016

Staff who had left the Institution during the period

Sl.no	Name	Designation	Joining Date	Relieved date
1	Sajitha Kumari	Nursing Assistant	9/29/2011	13/05/2015
2	Dr. Akhil R Nambiar	Assistant Professor	7/14/2014	03/05/2015
3	Dr. Kavitha K P	Associate Professor	8/1/2012	23/05/2015
4	Baiju B	Nursing Assistant	3/9/2001	29/05/2015
5	Suha P	Attender	2/26/2014	05/08/2015
6	Sindhya Rani	Stagg Nurse Grade II	9/18/2012	31/08/2015
7	Dr.Amith Sreedharan	Assistant Professor	9/26/2013	03/10/2015
8	Suraj Kumar	Medical Records Assistant	9/24/2012	04/11/2015

9	Jensy R	Coding Clerk	1/22/2016	09/02/2016
10	Shefeeque P I	Cytotechnician	11/20/2012	31/01/2016
11	Dr. Tapesh Bhattacharjee	Assistant Professor	1/5/2015	04/02/2016

8. SECURITY DIVISION

The security wing of MCC plays a pivotal role in maintaining the overall security of MCC and is headed by Security Officer. He will be under the direct supervision of Director/Administrative Officer. Security guards are ex-servicemen and are outsourced through KEXCON (Kerala Sate Ex-Servicemen Development and Rehabilitation Corporation). They guard the Campus and Centre 24x7 and are posted in various areas of this Centre, for the smooth functioning. Vigilant security measures need to be undertaken as lot of highly sophisticated and costly state of art equipments and some equipments are installed

under Atomic Energy Regulatory Board (AERB) regulations. AERB insists tight security for these equipments and this Centre comes under the direct supervision of District Superintendent of Police. Security measures are even tightened up by installing surveillance cameras as and where required. This Division also



surveillance nd where re-

acts as In charge of Drivers and the Hospital vehicles.

DEPARTMENT OF ONCOLOGY NURSING



Smt. Annet Fernandez
Nursing Superintendent

ACTIVITIES & ACHIEVEMENTS

- Conducted a training programme on BLS/ACLS by American Heart Association to Nursing Staffs. It was three days training for two batches. (3rd,4th,5th,10th,11th,12th of july 2015)
- CCNM-2015 CNE on critical care management conducted on 26th july 2015.
- As a part of 15th anniversary of MCC, we conducted a CNE on Early detection of cancer challenges on 13th dec 2015.
- Essentials in stoma care- CNE and workshop conducted on 16th jan 2016.
- CVAD-Theory and practical class given to all nursing staff by faculty from TMH Mumbai on 30th jan 2016.
- A class on Blood collection by BD syringes and iv access on 12th&13th oct 2015.

INSERVICE EDUCATION

- BLS/ACLS classes and training to all nursing staff by trained doctors in sept/oct 2015.
- BLS/ACLS training update given by faculty from MCC to all nursing staffs on jan/feb 2016.
- Pain management class to all staff on 12th feb 2016.

- A class and discussion regarding Infection control done on 11th march 2016.
- Lymphodema class and practices given to all staffs on 19th march 2016.

CELEBRATIONS

- Nurses Day 12th May 2015- One week programmes include Academic and nonacademic activities.
- World cancer day on 4th feb 2016-"we can,I can" Health education and awareness programme conducted for patients and relatives.
- Onapookkalam- competition conducted for In patients and relatives on 26th sept 2015.

TRAINING PROGRAMME

- Two of our nursing staff attended 17th National oncology nursing conference in AIMS New Delhi from 5th nov to 7th nov 2015. They presented paper for extravasation and poster for stoma care.
- Paediatric oncology training- one of our staff attended two weeks training in March 2016 at TMH Mumbai.

STAFF

Name	Designation
Annet Fernandez	Nursing Superin- tend
M V Subadra	Senior Nurse
Shyni A F	Head Nurse
Liby George	Head Nurse
Sreelatha N	Junior Nurse
Sabitha	Junior Nurse
Sindhu N R	Junior Nurse
Maya PK	Junior Nurse
Sheeja N	Junior Nurse
Bijitha P	Junior Nurse
Smitha Grace	Junior Nurse
Sindhu S	Junior Nurse
Shaia E	Junior Nurse
Navamy T C	Junior Nurse
Seena E	Junior Nurse
Jisha k	Junior Nurse
Kavitha C N	Junior Nurse
Saritha N	Junior Nurse
Ligy Jose	Junior Nurse
Sajina N	Junior Nurse
Smithamol D	Junior Nurse
Sujatha K	Junior Nurse
Sheena C	Junior Nurse
Prajina E	Junior Nurse
Sreeja Kumari	Junior Nurse
Saritha K R	Junior Nurse
Remya M	Junior Nurse
Sunitha Kumari	Junior Nurse
Asha mol M A	Junior Nurse
Anuthara R	Junior Nurse
Jemy Mathew	Junior Nurse
Shiji Paulose	Junior Nurse
Sumi P R	Junior Nurse
Bindu Raman	Junior Nurse
Shibi Mol	Junior Nurse
Shabina P	Junior Nurse
Blassy P	Junior Nurse
Athira K	Junior Nurse
Sherjin	Junior Nurse
Jaleema M L	Junior Nurse
Shijila V	Junior Nurse
Sajitha P	Junior Nurse
Sibi K Daniel	Junior Nurse
Jisha P	Junior Nurse
	1.0150

Asha John	Junior Nurse
Sreejisha P	Junior Nurse
Nirmala N	Junior Nurse
Shiji P	Junior Nurse
Suma Devi	Junior Nurse
Shimna S	Junior Nurse
Silja Kurian	Junior Nurse
Sachithra	Junior Nurse
Abhina	Junior Nurse
Lethiamma P R	Nursing Assistant
Jerry A	Nursing Assistant
Kalamol G	Nursing Assistant
Deepa Prabha	Nursing Assistant
Baiju B	Nursing Assistant
Shobidha L	Nursing Assistant
Biju Prasad	Nursing Assistant
Shibu S	Nursing Assistant
Mary I C	Nursing Assistant
Mercy John	Nursing Assistant
Ajimol Dominic	Nursing Assistant
Sreejith S	Nursing Assistant
Dhanya P M	Nursing Assistant
Dhaya E	Nursing Assistant
Shibila K	Nursing Assistant
Rekha M	Nursing Assistant
Midhun G	Nursing Assistant
Neethu BS	Nursing Assistant
Shamla N	Nursing Assistant
Bindu KM	Nursing Assistant
Nisha T	Nursing Assistant
Ragi Sindhya	Nursing Assistant
Rehana T	Nursing Assistant
Zeenath	Nursing Assistant
Shanthini	Nursing Assistant
Prajina E K	Nursing Assistant
Jinshi RS	Nursing Assistant
Nisha T	Nursing Assistant
Ragi Sindhya	Nursing Assistant
Rehana T	Nursing Assistant
Zeenath	Nursing Assistant
Shanthini	Nursing Assistant
Prajina E K	Nursing Assistant
Jinshi RS	Nursing Assistant
	3

Conferences and Training Programs Attended & Papers Presented by Staff and Students:

Sl.no	Participant/Speaker	Conference/Meeting	Paper/Poster
1	Dr. Geetha M	Multidisciplinary urooncology meet –Prostate cancer sympo- sium held at Punjab institute of medical sciences, jalandhar	Poster: Patterns of presentations in prostate cancer optimal therpy 2015
2	Dr. Geetha M	Tata memorial hospital women cancer initiative conference	Oral presentation: Cervical cancer chemoradiation in elderly
3	Dr. Geetha M	Aroicon 2015 lucknow	Poster presentation: Impact on laryngectomy and tracheostomy free survival in laryngopharyngeal cancer patients treated with differ- ent schedules of concurrent chemo- radiation
4	Dr. Geetha M	Arc 2015 , Malabar cancer centre	Oral presentation: MR Brachytherapy.
5	Dr. Vinin N V	ISMPO-ISO 2015 Conference held at Mumbai	poster presentation on 'An audit of pathological response to Paclitaxel and Trastuzumab in Her 2 Neu locally advanced Carcinoma Breast patients
6	Dr. Vinin N V	5th Biennial International Metronomic & Antiangiogenic Meeting held at TMH	poster on 'An audit of results of a triplet metronomic chemotherapy regimen incorporating a tyrosine kinase inhibitor in recurrent/ meta- static head & neck cancer patients
7	Dr. Vinin N V	ART 2015, conducted in Malabar Cancer Centre	Oral presentation on 'Target Delineation in Head & Neck Cancers'
8	Dr. Vinin N V	International Workshop on Precision Radiotherapy organized by RCC, Thiruvananthapuram	Delegate
9	Dr. Vinin N V	CME on Lymphomas conducted by Kerala Chapter of Associa- tion of Radiation Oncologist of India held at Tvpm.	Delegate
10	Dr. Vinin N V	Pre Conference workshop/Annual meeting of Kerala Chapter Association of Radiation Oncologist of India held at Kochi	Delegate
11	Dr. Vinin N V	Workshop on "Basic Tech- niques in Molecular Biology in Clinical perspective"- 2016 held at Malabar Cancer Centre	Delegate
12	Resmi K Bharathan	AMPICON 2015, Trivandram	Poster: Combined VMAT AND 3DCRT for the Esophageal Carci- noma over VMAT and 3DCRT
13	Shilpa Ajayakumar	AMPI conference,Trivandrum	Poster: Out of field photon dose measurement for VMAT Head and neck Cancer using 2D array

14	Shilpa Ajayakumar	ART 2015, Malabar Cancer Centre	Oral Presentation: Role of electrons in Head and Neck Cancer
15	Shilpa Ajayakumar, Suja C A	Monaco Treatment planning system Training, Chennai	Delegate
16	Suja C A	AMPI conference, Trivandrum	Poster: Simultaneously Integrated boost versus sequential VMAT treatment plans for head and neck cancers- Dosimetric study
17	Dr. Sajith Babu	15th National conference of FHNO held at Nagpur	 Poster: Oncological safety of submental artery island flap in defects after oral cancer surgery Poster: Visual correlation of intra-
			operative nodal gross finding with histopathology in No , N1 neck in head and neck cancer – a prospec- tive study
18	Dr. Hamsa Nandini	15th National conference of FHNO held at Nagpur	Poster: "Assessment of the morphology tumour front in tongue cancer using MRI and its surgical implications"
19	Dr. Shivakumar	15th National conference of FHNO	1.Poster: "Use of local flaps in oral cancer reconstruction in the era of free flaps".2. Poster: Implication of soft factors in oral cancers
20	Dr. Atul Singh	15th National conference of FHNO	Poster: "Is chemoradiation indicated in patients with multiple nodes without extracapsular extenson in oral cancer"
21	Dr. Adarsh	gynaec oncology conference at Delhi	Paper: role of surgery in carcinoma cervix patients – audit from tertiary cancer centre
22	Dr. Shamna Moham- med	annual meet of IASO	E Poster : Feasibility of sentinel node biopsy in breast cancers in rural setup
			Paper: Initial experience with intraoperative extracorporeal autogenous irradiated bone grafts for functional limb salvage surgery in extremity osteosarcoma"
23	Dr. Vinin, Dr. Joneetha Jones	AROI Kerala chapter state conference	Delegate
24	Dr Amith	Pulmocon 2015	Delegate
25	Dr. Chandran K Nair	HEMATOCON 2015	poster on "Impact of thrombosis on standard treatment in solid tumors
26	Dr. Chandran K Nair	Transfusion Medicine CME at MCC	Transfusion support in hematological malignancies
			-

0=	Dr. Vinactha	DIIOCON act=	Dogton An Andit of Eshaila Manta
27	Dr. Vineetha Raghavan	PHOCON 2015	Poster: An Audit of Febrile Neutro- penia in children with Acute leu- kemia treated at a tertiary Cancer Centre in South India
			Poster: Hemophagocytic lympho- histiocytosis in a child with ALL
28	Dr. Chandran K Nair	ASH 2015 , Florida	Delegate
29	Dr Phinse M Philip	Global cancer summit 2015	Paper: Effectiveness of population based screening in early detection of pre-cancerous and cancerous oral lesions in rural population in Kannur district, Kerala
30	Dr.Neethu AP	Global cancer summit 2015	Paper: Effectiveness of symptom based mass screening approach in early detection of breast cancer screening in selected 48 Panchay- ats of Kannur district in northern kerala-
31	Dr. Pramod Sankar	Anaplastology Unlimited- Hands on Training	Poster
32	Deepak Roshan VG	National Seminar "Recent Advances in Molecular Biol- ogy-2016"	Cancer Genetics: Bench to Bedside in the era of NGS
33	Deepak Roshan VG	National Seminar "Recent Advances in Molecular Biol- ogy-2016"	Poster: Frequency of BCR-Abl fusion transcript variants in CML patients from Northern Kerala
34	Dr. Satheesh Babu T V	CNE on Early detection of cancer- Challenges	Mammography – An introduction to nurses
35	Dr. Satheesh Babu T V	CME conducted by MCC on head and neck cancer	CT and MRI of head and neck region : Technical aspects and anatomy
36	Dr.Aswathy	International CME on Gynaec Pathology at Chennai	Clear cell carcinoma arising in an endometrial polyp in Uterus
37	Dr. Mridula	APCON National conference	Frozen section evaluation in Head & Neck Oncosurgery-an initial ex- perience in a tertiary cancer centre
38	Dr. Bhavadeep Kumar Reddy S	APCON National conference	Clinicopathological profile of endo- metrial stromal sarcomas(ESS)-4 year study in a tertiary cancer centre
39	Dr.Varadajaraj Perumal	APCON National conference	A study of Frozen section assess- ment in the evaluation of axillary sentinal lymph node in breast cancer-a pilot study in tertiary can- cer centre
40	Nimi K G	Gynaec conference	Spectrum of cervical changes on pap smears in high risk females of North Kerala

41	Dr.Sany Philip	IAPM Kerala State Chapter meeting	Cribriform Adenocarcinoma of minor salivary gland in retromolar trigone- Case presentation at
42	Dr. Biji M S	KASO MEET 2015	poster "Audit of pain management in patients with gynaecological malignancies referred to the Dept of Cancer Palliative Medicine of Malabar Cancer Centre"
43	Smt Sindhu N R	17th National Oncology Nursing conference 2015	Effectiveness of a specialist Nurse managed stoma clinic in a rural cancer centre-A retrospective analysis
44	Dr. Biji M S	AROICON 2015	Paper: Audit of pain management in patients referred to the Dept of Cancer Palliative Medicine of Mala- bar Cancer Centre"
45	Dr. Biji M S	23rd International conference of Indian Association of Pallia- tive Care,IAPCON PUNE 2016	Paper:1 Patient satisfaction of homecare service provided through e-palliative homecare service in a tertiary cancer centre of northern Kerala: A pilot study Paper 2: Validation of the Malayalam Version of Distress Thermometer.
46	Dr. Mohandos	TRANSMEDCON – 4th Annual National Conference	Oral Presentation: Simplified Quality Control in CD 34 Enumeration of Leukapheresis product by Flow Cytometry Poster Presentation: Comparison of Autologous Plasma and Human Serum Albumin as cryoprotectant in Stem cell Cryopreservation. Its Clinical Impact
47	Smt Bindu T	International Conference on Statistics for Twenty-first Century(ICSTC 2015)	Cure Rate Models Using Generalized Lambda Distribution
48	Smt. Bindu T	Meeting of the Research Area Panel (RAP) on cancer of NCDIR, Bengluru	The consolidated report of Hospital Based Cancer Registry (2012-2014)

PUBLICATIONS

Sl. No	Scientific Papers
1	Bhattacharyya T, Purushothaman K, Puthiyottil SS, Bhattacharjee A, Muttah G Immunological interactions in radiotherapy-opening a new window of opportunity. Ann Transl Med. 2016 Feb;4(3):51. doi: 10.3978/j. issn.2305-5839.2015.10.44.
	Dessai SB, Chakraborty S, Babu STV, Nayanar S,Bhattacharya A, Balasubramanyam S, Patil VM. Tolerance of Paclitaxel and Carboplatin as NACT in advanced ovarian cancer patients who are unlikely to tolerate 3 weekly Paclitaxel and Carboplatin. Accepted in IJC, 2014
2	Puthiyottil SS, Bhattacharyya T, Purushothaman K, Muttath G Phase 2 Study of Docetaxel, Cisplatin, and Concurrent Radiation for Technically Resectable Stage III-IV Squamous Cell Carcinoma of the Head and Neck: In Regard to Inohara et al. Int J Radiat Oncol Biol Phys. 2015 Oct 1;93(2):469-70. doi: 10.1016/j. ijrobp.2015.05.031.
	Bleomycin lung toxicity in Hodgkin's Lymphoma patients – A Retrospective Study at a tertiary cancer centre in North Kerala: submitted for publication
3	Bhattacharyya T, Purushothaman K, Puthiyottil SS, Muttath G External Beam Radiation Therapy and Abiraterone in Men With Localized Prostate Cancer: Safety and Effect on Tissue Androgens. In Regard to Cho et al. Int J Radiat Oncol Biol Phys. 2015 Nov 1;93(3):719. doi: 10.1016/j.ijrobp.2015.06.028.
4	Purushothaman K, Puthiyottil SS, Bhattacharya T, Muttath G Adjuvant Radiation Therapy and Local Control After Surgical Resection in Patients With Localized Adrenocortical Carcinoma: In Regard to Sabolch et al. Int J Radiat Oncol Biol Phys. 2015 Oct 1;93(2):465. doi: 10.1016/j.ijrobp.2015.06.018.
	Modified Visor Flap Technique for Approach to Advanced Head and Neck Cancer. Annual Journal of Otolar-yngology and Head and Neck Surgery, 2014, vol 22. ISSN 2321-8428.
5	Vinin NV, Prem SS, Pillai A, Reddy KS, Halanaik D, et al. (2015) Early Cardiac Changes Due to Doxorubicin based Chemotherapy and Radiotherapy in Early and Locally Advanced Carcinoma Breast Patients: an Observational Study. J Nucl Med Radiat Ther S7:004. doi:10.4172/2155-9619.1000S7-004
6	Chandran K. Nair, Atanu Bhattacharjee, Vineetha Raghavan, Satheesh Babu, Satheesan Balasubramanian Impact of thrombosis on standard treatment in solid tumors Accepted for publication in Thrombosis Research.
7	Mathai A, Balasubramanian S, Babu S. Oral Commissure Defect Reconstruction with Modified Biflanged Submental Artery Island Flap. Int J Head Neck Surg 2015;6(1):38-40.
8	S Thiagarajan, TPS Babu, S Chakraborthy, VM Patil, A Bhattacharjee, S Balasubramanian Head and Neck cancer in geriatric patients: Analysis of the pattern of care given at a tertiary cancer care centre,. Indian Journal of Cancer DOI:10.4103/0019-509X.176734
9	Nayanar, Sangeetha K, Shiva Kumar T, M K Aswathy, Sajith Babu S, and A Sithara. "Case Report Eccrine Porocarcinoma: A Challenging Case Series" Scholars Journal of Applied Medical Sciences (SJAMS) ISSN 2320-6691 (Online) Sch. J. App. Med. Sci., 2016; 4(3E):1003-1007
10	Dr.Sangeetha K N, Dr.Shivakumar Eccrine Porocarcinoma-a challenging case seriesaccepted in Scholars Medical Journal of case reports Feb 2016
11	Dr.Vidhyadhar, Dr.Sithara A, Dr.Sangeetha K,Dr.Sampada,Dr.Satheesan B Endometrial stromal sarcoma-a clinico-pathological study—sent to Journal of evolution of Medical & Dental Sciences-April 2016
12	Palat G, Biji MS, Rajagopal MR Pain Management in Cancer Cervix Indian Journal Of Palliative Care(year 2005,vol 11,issue:2,page 64-73).
13	Biji MS, Gayatri Palat, MR Rajagopal, Rajeshwari Nair , Charu Singh The prevalence of biochemical abnormalities associated with delirium in palliative care International Research Journal in Science, Technology and development.(year 2014,vol 1,page 15-23)
14	Santam Chakraborty, M Geetha, K M Sujith, M S Biji, B Sateeshan Palliative low dose fortnightly methotrexate in oral cancers: Experience at a rural cancer centre from India South Asian journal of cancer. 07/2014; 3(3):166-70

15	M S Biji, Santam Chakraborty, N R Sindhu, Shibimol Thomas, Subhradev Sen, Milind Kumar, Satheesan Balasubramaniam Effectiveness of nurse-led and physician-assisted homecare provided from a rural cancer center in India evaluated using the palliative care outcome scale. Journal of Clinical Oncology 01/2014; 32(15_suppl):e20544.
16	M. S. Biji, N. R. Sindhu, Santam Chakraborty, M. Geetha, C. A. Suja, Liji Bineesh Oral Morphine Utilization During Adjuvant Rapidarc IMRT in Oral Cancers: Need for Routine Palliative Care Integration Indian Jour- nal of Palliative Care, Bhubaneshwar
17	Patil VM, Chakraborty S, Sunilkumar S, Dessai S, Geetha M, Sujith M, Babu S, Vikram S, Biji MS, Vineetha R, Nair CK, Satheesan B. Elderly patients with cancer: Kerala showing the way. Abstract Id:878,IJC,Nov 2013,Vol 50,Supplement 1,Geriatric Oncology S287
18	Dessai SB, Santam Chakraborty, Sajeev Kumar PB, Sajith Babu, Geetha Muttath, Chandran Nair, Shivakumar Thiagarajan, Biji Sughosh, Atanu Bhattacharjee, Patil VM Pilot study of single-day distress screening with the NCCN distress thermometer to evaluate the feasibility of routine distress screening in tertiary cancer center in rural India. Psycho-Oncology 12/2014
19	Biji M Sankaran,Santam Chakraborty,Vijay M Patil,Sindhu N Raghavan,Shibimol Thomas,Subradev Sen Burden and outcome of pressure ulcers in cancer patients receiving the Kerala model of home based palliative care in India:Results from a prospective observational study Indian Journal of Palliative care ,volume 21/Issue 2/May-August 2015 (pg 152-157)
20	Subhradev Sen, Biji M S, Santam Chakraborty, Sindhu N R, Satheesan Balasubramanian Pairwise Comparison in Repeated Scores-Application in Palliative Cancer Patients Journal of Data Science: Volume 13, Number 4, October 2015
21	M.S.Biji ,T.Bhattacharyya, A.Bhattacharjee, S.Dessai, N.R.Sindhu ,B.Satheesan An audit of pain management in patients referred to the outpatient department of Cancer Palliative Medicine of Malabar Cancer Centre. Absract ID 218 published in Journal of Cancer Research and Therapeutics,vol 11,Supplement 1-2015
	Other Publications
1.	Nethi News letter 8th Edition
2.	Abhayam News letter
3⋅	Hospital Based Cancer Registry Report for the year 2014
4	Hospital Annual Report 2013-14

RESEARCH PROJECTS:

Sl.no	Project Title	Investigators	Retrospec- tive/Prospec- tive	Status
1	CA Prostate Pattern of presentation in Northern Kerala	Dr. Geetha M	Retrospective	Completed
2	Volumetric Modulated Arc Therapy in Ca Prostate: Dosimetric comparison IMRT & 3DCRT	Dr. Tapesh Bhattacharyya, Dr. Geetha M		
3	An audit of pain management in Pateints reffered to the OP of OPD of cancer paliative medicine of MCC	Dr. Biji Ms	Retrospective	Completed
4	A prospective study to assess the factors influencing treatment plan in patients with geriatric Head & Neck cancer	Dr. Sivakumar T	Prostective	
5	Should low dose CT scan of the thorax be the minimum radiological investigation done to rule out lung metastases in advanced HNSCC (Stage 11- 1V)	Dr. Sivakumar T		
6	Acccuracy of intraoperative cervical lymph node assessment in clinically No, N1 in Oral cancer-Prospective Study	Dr. Nagendra Kadapa	Prostective	Completed
7	An audit of dosimetry profile in prostrate cancer with VMAT	Dr. Geetha M	Retrospective	Completed
8	A prospective study on post trans- fusion platelet count increment after ABO compatible and incom- patible transfusion of Apheresis Platelets	Dr. Mohandoss M, Dr. C K Nair	Prostective	Completed
9	Frequency and Impact on survival of thrombosis in solid tumors	Dr. C K Nair, Dr. Vineetha R	Retrospective	Completed
10	Comparison of set up errors in Pelvic cancer using VACLOC & Thermoplastic Shell with Pelvic Seperator	Gibesh K P, Josna AJ	Prostective	Completed
11	A study on compliance of bladder filling protocol in patients on pelvic radiotherapy	Dr. Geetha M	Prostective	
12	Genetic Causes for Bleomycin Toxicity in HL patients- A prostec- tive study	Dr. Chandran K Nair, Dr. Deepak Roshan	Prostective	

13	A Bayesian Estmate of Concordance Correlation Coefficient with application to MRI & CT Scan data	Dr. Atanu Bhattacharjee		
14	A Study on evaluating the directional dependency of 2D 729 ion chamber array clinically with different IMRT plans	Dr. S A Syam Kumar	Retrospective	Completed
15	Multi organ resection and morbidity in advanced colorectal cancers -An analysis from a Tertiary Cancer centre	Dr. Satheesan B	Retrospective	
16	An analysis of factors that influ- ence weight loss in patients under- going Radiotherapy	Dr. Tapesh Bhattacharyya, Dr. Geetha M	Prostective	Not completed
17	Determination of Robust imaging procedure in RT treatment plan- ning through ACTV in Head and Neck cancer patients	Dr. Tapesh Bhattacharyya	Retrospective	Completed
18	Lateral approach to for thyroidec- tomy for thyroid cancers analysis of surgical outcomes	Dr. Sajith Babu	Retrospective	
19	Anxiety Depression Somatic Symptoms and Fear of Recurrence in Multiple Myeloma Survivors, A institution based cross sectional study	Dr. Sanjeev Kumar P B, Dr. C K Nair	Prostective	Ongoing
20	Quality of life and Unmet Needs among Multiple Myeloma Survi- vors, An institution based cross sectional study	Dr. Sanjeev Kumar P B, Dr. C K Nair	Prostective	Ongoing
21	A Study on the Toxicity Profile of Hypofractionated Adjuvant Radio- therapy in Breast Carcinoma	Dr. Sanudev Sadanandan V P, Dr. Geetha M		
22	Thyroid cancer- A surgical audit of five yrears	Dr. Hamza Nandini, Dr. Sajith Babu, Dr. Sivakumar, Dr. Nagendra Kudappa	Retrospective	
23	Clinical and Microbiological profile of Febrile Neutropenia in Acute Myeloid Leukemia in pa- tients treated at a Tertiary Cancer Centre	Dr. Vineetha Raghavan, Dr. Chandran K Nair	Retrospective	Completed
24	Retospective audit of mulitple myeloma cases	Dr. Vineetha Raghavan, Dr. Chandran K Nair	Retrospective	Completed

25	Study on effectiveness of Antitobacco Short Filim over conventional PPT Lecture Class on Tobaco Awareness at Schools	Dr. Satheesan B, Dr. Phinse M, Dr. Neetu A P	Prostective	
26	Combined VMAT and 3DCRT for the esophageal carcinoma over VMAT & 3DCRT alone	Reshmi K Bharathan		Completed
27	Quality assurance of medical linear accelerator	Dr. S A Syam Kumar		Completed
28	Comparison of beam profiles and wedge factors for physical and enhanced dynamic wedge	Dr. S A Syam Kumar		Completed
29	Concordance Coefficient with Application to PET & CT Scan Data on Tumor size and Standardized Uptake Value in Lung cancer	Dr. Tapesh Bhattacharyya, Dr. Atanu Bhattacharjee, Dr. Kiran P		
30	EGFR- An important prognostic and predictive markers in Adeno Ca Lung - An appliveation with AFT modeling	Dr. Tapesh Bhattacharyya, Dr. Atanu Bhattacharjee, Dr. Kiran P		
31	Head and neck cancer patients treated with radiotherapy; Meas- uring of waiting time through a cure rate modeling approach	Dr. Tapesh Bhattacharyya, Dr. Atanu Bhattacharjee, Dr. Geetha M	Prostective	
32	Competitiveness of a new life time distribution in the light of endometrial cancer survival data	Subradev Sen, Dr. Sampada Desai	Retrospective	
33	A parametric frailty approach to find the factors affecting the sur- vival time of carcinoma stomach patients treated with surgery	Subradev Sen, Dr. Satheesan B	Retrospective	
34	A parametric frailty approach to estimate unknown heterogene- ity Head & Neck Cancer patients treated with Radiotherapy	Subradev Sen, Dr. Tapesh Bhattacharyya	Retrospective	
35	Evaluation of set up errors in Head and Neck with image guid- ance of CBCT	Josna AJ, Sherin Paul, Subina TK	Prostective	Completed
36	Study the effect of natural compound in obesity associated treatment resistant breast cancer cells	Dr. Deepak Roshan, Dr. Sreejith, Dr. Sangeetha K Nayanar	Retrospective	Ongoing
37	Audit of community based screening mammography from a tertiary cancer centre	Dr. Satheesh Babu T V, Sheena T P	Retrospective	Completed

38	Signal intensity related cut off in inphase/opposed phase 4 imaging of spine for the characterization of Benign vs Malignant Lesion	Dr. Satheesh Babu T V, Deepu P		Completed
39	Transfusion Documentation - Are we doing good	Dr. M Mohandoss, Ms. K K Jasna	Retrospective	
40	Evaluation of field size & energy dependence of electron beams at extended SSPs.	Suja C A	Prostective	Completed
41	Impact of dose fractionation on Laryngectomy free survival in lo- cally advanced carcinoma larynx. A retrospective analysis	Dr. Geetha M, Dr. Tapesh Bhattachariya	Retrospective	
42	An audit of extravasation of fol- lowing administration of chemo- therapy drugs done at a rural based tertiary cancer centre in Kerala	Dr. Joneetha Jones, Dr. Satheesan B, Sabitha K	Retrospective	Completed
43	Effectiveness of a specialist nurse managed stoma clinic in a rural cancer centre- A retrospective analysis	Dr. Biji Ms, Dr. Satheesan B, Sindhu N R	Retrospective	Completed
44	Health Literacy through peoples participation	Dr. Satheesan B, Dr. Phinse M, Dr. Neetu A P	Prostective	Ongoing
45	Validation of the Malayalam version of distress thermometer	Dr. Biji MS, Dr. Sampada Desai, Dr. Satheesan B	Prostective	Ongoing
46	Development of Thermal Sensor Based Monitoring System for early detection and screening of Breast Cancer	Dr. Geetha		Ongoing
47	Use of a age adjusted charison comorbidity index to predect the perioperative complications in oncological patients undergoing pelvic surgeries	Dr. Sampada Desai		
48	Efficacy of frozen sections in head and neck oncology - A retrospec- tive study in a tertiary cancer centre	Dr. Aswati Krishnan, Dr. Sangeetha K Nayanar, Dr. Mrudula K I	Retrospective	Completed
49	Retrospective analysis of prospective database of oral cavity to assess recurrence & survival pattern	Dr. Sajith Babu	Retrospective	
50	An audit of HER 2 Neu positive breast cancer	Dr. Kiran P, Dr. Tapesh Bhattacharyya	Retrospective	Ongoing

51	Correlation between toxicity and response in EGFR palliative adenocarcinoma lung	Dr. Kiran P, Dr. Tapesh Bhattacharyya		Ongoing
52	Audit of early stage ca cervix pri- marly treated by surgery	Dr. Adarsh	Retrospective	
53	Profile of cellular changes in PAP smear of high risk group ECDC in North Malabar Region	Dr. Neetu, Dr. Sitara	Retrospective	
54	Safety+Acuracy of Robotic Procedure using offline planning software	Dr. Sajith Babu	Prostective	
55	Clinical and pathological profile of endometrial stromal sarcomas - 4 year study in a tertiary cancer centre	Dr. Sitara Aravind, Dr. Bhavaddep Reddy	Retrospective	Completed
56	A comparative study on effect of Cryoprotective solutions on Peripheral Blood Hematopoietic Stem cells. Human Albumin Versus Au- tologous Plasma on Engraftment after Autologous Trasplantation	Dr. M Mohandoss, Dr. C K Nair	Retrospective	
57	Flow Cytometric Enumeration of CD34+ cells in Leukopheresis Product an institutional experience	Dr. M Mohandoss, Dr. C K Nair	Retrospective	
58	Impact of Radiotherapy volume on weight loss in pateints undergoing radiotherapy for head and neck cancers	Rajinesh Kumar O K	Retrospective	Completed
59	A study on the effectiveness of Medical Record Management System in Malabar Cancer Centre, Thalassery	Dr. S A Syam Kumar		Completed
60	Dosimetric Comparison of Three different intensity Modulated Ra- diotherapy techniques for Esopha- geal Cancer	Dr. S A Syam Kumar	Retrospective	Completed
61	Patient satisfaction of homecare service provided through e-pallia- tive home care service of MC	Dr. Biji M S	Prostective	On going
62	Cure rate models using General- ized Lambda Distribution	Bindu T		Ongoing
63	Non-diphthertic Corynebacterial infections in cancer patients: Their incidence, categorization and antibiogram	Dr. Sajani Samuel		Completed

64	Out of field photon dosimetry in Head and Neck cancer Radiation therapy	Silpa Ajay Kumar		Ongoing
65	Study of set-up errors and PTV margins by CTBT in Thoracic Radiotherapy	Dr. Geetha M		Completed
66	Comparison of Post-Op morbidity in breast cancer patients with early and late discharge	Dr. Satheesan B		
67	A study on the quality if life of gynecological cancer survivors treated from Malabar Cancer Centre between January 2010 and December 2013	Dr. Ashish Bens, Dr. Satheesan B	Prostective	
68	A retrospective study to assess the outcome of definite chemoradiation in locally advanced esophagial carcinoma	Dr. Sanudev Sadanandan V P, Dr. Kiran P	Retrospective	
69	A study to assess the outcome of anaplastic thyroid cancer treated at Malabar Cancer Centre in terms of overall survival	Dr. Sanudev Sadanandan V P, Dr. Kiran P	Retrospective	
70	A Prospective Observational study to assess the rate of positivity of deep circumflex iliac lymphnodes in Pelvic Malignancies	Dr. Remya A, Dr. Sampada Desai, Dr. Satheesan B	Prospective	Ongoing
71	Evaluation of effectiveness of dental intervention and oral care protocol recommended for pa- tients undergoing radiotherapy in a tertiary cancer centre - A Pro- spective study	Dr. Pramad Sankar		Ongoing
72	A retrospective study to assess the outcome of concurrent chemo-radiation in Nasopharyngeal Carcinoma in a tertiary cancer centre from south India	Dr. Sanudev Sadanandan V P, Dr. Kiran P	Retrospective	
73	Development of Panchayath wise Cancer Mapping Application for Kannur and Kasaragod Districts of Kerala State	Ranjith MK, Ratheesan K	Retrospective	Completed
74	Canteen Automation System	Bhavina C		Completed
75	IT Asset Managing System	Bhavina C		Completed
76	A Study of Measuring Socio Economic Status of Patients	CS Padmakumar, TP Sudhakaran (C-Dit)		Completed

77	Re-Engineering the OP Process in MCC	CS Padmakumar, TP Sudhakaran (C-Dit)		Completed
78	To Design and Propose an effective Communication System in MCC	CS Padmakumar		Completed
79	Financial Assistance allowed in MCC	CS Padmakumar		Completed
80	Medical Equipment Maintenance Software	Sudeep K T		Completed
81	A Comparison Study of NAHB Standards with respect to MCC, Thalassery	Sudeep K T, Liji Krishnan		Completed
82	Biomedical Waste Management System in MCC	Sudeep K T		Completed
83	a study on the quality of life of gynecological cancer survivors treated from malabar cancer centre between january 2010 and december 2013	Dr Ashish Bens, Dr. Satheesan B		
84	a study to assess the outcome of anaplastic thyroid cancer treated at malabar cancer centre in terms of overall survival	Dr. Sanudev Sadanandan V P, Dr. Kiran P		
85	Incidence of Metabolic Syndrome in Solid Organ Malignancies- A Prospective Observational Study from North Kerala	Dr. Satheesan B, Dr. Joyal Jose		
86	Oncological and Functional Outcome of Patients undergone limb salvage Surgery- A Retrospective Analysis	Dr. Satheesan B, Dr. Dipin, Dr. Joyal Jose	Retrospective	Completed
87	NPWT- Negative Pressure wound therapy in cancer patients	Dr. Satheesan B, Dr. Rig- ved N		
88	Retrospective Study on Treatment outcome of patients with rectal cancer treated in single versus multiple centres	Dr. Satheesan B, Dr. Dipin, Dr. Geetha M	Retrospective	
89	To Assess usefulness and success rate of Supraclavicular flap for Head & Neck Oncology Recon- struction	Dr. Bhushan Kathuria, Dr. Sajith Babu, Dr. Harsha K M		

CONFERENCE/ SEMINAR CONDUCTED/DAYS OBSERVED

Sl.no	Conference/Seminar	Department/Division
1	ART 2015	Department of Radiation Oncology
2	NUTRIC 2016	Department of Surgical Oncology
3	KASO MEET	Department of Surgical Oncology
4	Essentials of Stoma Care	Department of Surgical Oncology
5	Children' day	Department of Clinical Hematology
6	SURV'15	Clinical Research and Biostatistics
7	ICH-GCP Training	Clinical Research and Biostatistics
8	HTCT-15	Clinical Research and Biostatistics
9	Hands on workshop in Basics in molecular Techniques in clinical perspective	Division of Genetics
10	Hand on workshop in HLA typing	Division of Genetics and Transfusion Medicine
11	CME on Hospital Infection Control	Microbiology Division
12	CNE on critical care management	Department of Nursing
13	CNE on Early detection of cancer challenges	Department of Nursing
14	Nurses Day	Department of Nursing
15	World cancer day	Department of Nursing
16	eCare We care	Department of Palliative Medicine
17	World Blood Donors Day	Division of Transfusion Medicine
18	World no tobacco day	Department of Community Oncology
19	National cancer day observation	Department of Community Oncology
20	World Breast cancer Awareness day (Pink Ribbon day)	Department of Cancer Registry & Epidemiology



INDEPENDENT AUDITORS' REPORT

To,
The Members,
The Malabar Cancer Centre Society,
Thalassery.

Report on the Financial Statements

We have audited the accompanying financial statements of THE MALABAR CANCER CENTRE SOCIETY, THALASSERY, which comprise the Balance Sheet as at 31st March 2016, Income & Expenditure Account for the year then ended, and a summary of significant accounting policies and other explanatory information.

Management's Responsibility for the Financial Statements

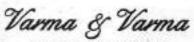
The Management of the Society is responsible for the preparation of these financial statements that gives a true and fair view of the financial position and financial performance of the Society. This responsibility includes the design, implementation and maintenance of internal control relevant to the preparation and presentation of the financial statements that give a true and fair view and are free from material misstatement, whether due to fraud or error.

Auditor's Responsibility

Our responsibility is to express an opinion on these financial statements based on our audit. We conducted our audit in accordance with the Standards on Auditing issued by the Institute of Chartered Accountants of India. Those Standards require that we comply with ethical requirements and plan and perform the audit to obtain reasonable assurance about whether the financial statements are free from material misstatement.

An audit involves performing procedures to obtain audit evidence about the amounts and disclosures in the financial statements. The procedures selected depend on the auditor's judgment, including the assessment of the risks of material misstatement of the limancial statements, whether due to fraud or error. In making those risk assessments, the auditor considers internal control relevant to the Society's preparation and fair presentation of the financial statements in order to design audit procedures that are appropriate in the circumstances. An audit also includes evaluating the appropriateness of accounting policies used and the reasonableness of the accounting estimates made by management, as well as evaluating the overall presentation of the financial statements.

We believe that the audit evidence we have obtained is sufficient and appropriate to provide a basis for our qualified audit opinion.



Chartered Accountants

Basis for Qualified Opinion

a) As stated in Note No.20(B)(8) attached to the accounts, the Society is accounting for retirement/compensated absences due to employees on cash basis and not on actuarial basis which is contrary to the Accounting Standard 15 – Employee Benefits (Revised) issued by The Institute of Chartered Accountants of India.

The impact of the above deviation could not be ascertained at this stage.

Qualified Opinion

In our opinion and to the best of our information and according to the explanations given to us, except for the possible effects of the matter described in the Basis for Qualified Opinion paragraph, the financial statements gives a true and fair view in conformity with the accounting principles generally accepted in India:

- a) In the case of the Balance Sheet, of the state affairs of the Society as at 31" March, 2016, and
- b) In the case of Income & Expenditure account, of the excess of Expenditure over income for the year ended on that date.

Emphasis of Matter

- We draw attention to Note No 20(B)(2)(a) regarding balance in Grant in Aid under Plan Fund in respect of certain completed projects.
- b) We also draw attention to Note No 20(B)(2)(b) regarding Grant-in-Aid received under Plan Fund in respect of certain projects which are pending commencement/completion.
- c) We also draw attention to Note No 20(B)(4) regarding legal suits filed by some of land owners for enhanced compensation in respect of land acquired and handed over by the Government to the society.

Our opinion is not modified in respect of these matters

For VARMA & VARMA (FRN: 0045325)

(PBASANTH. D. PAI)
PARTNER
CHARTERED ACCOUNTANTS
MEMBERSHIP No: 217750

Place: Kannur

Date: 27/07/2017

MALABAR CANCER CENTRE SOCIETY, THALASSERY INCOME AND EXPENDITURE ACCOUNT FOR THE YEAR ENDED 31-03-2016

PREVIOUS YEAR	EXPENDITURE	CURRENT YEAR	PREVIOUS YEAR	INCOME	CURRENTYEAR
135,472,998	Pharmacy Consumption	164,300,554	79,786,575	Grant-in-aid - Revenue Grant	91,074,215
118,588,998	Salary, stipend, wages and allowances	147,004,344	123,853,446	Revenue from Hospital Operation	156,761,169
4,807,304	Employer's contribution to EPF	7,087,592	149,973,032	Pharmacy collection	176,807,162
639,254	Recruitment Expenses	2,401,376	160,500	Penal Liquidation charges received	470,336
36,122,219	Consumables/Other treatment expenses	39,558,674	712,243	Rental income	819,811
12,636,418	Energy charges	15,742,402	2,836,900	Income from Training & Teaching	4,014,510
792,030	Printing & Stationery	876,391	2,484,886	Donations & Contribution	4,302,647
602,778	Postage and telephone expenses	630,064	522,225	Income from Early Cancer Detection camp	261,475
99,984	Rates & Taxes	89,603	25,360	Income from Ambulance service	67,650
912,089	Travelling & Conveyance expenses	1,007,612	14,522,492	Interest income	7,387,993
899,322	Vehicle running & maintenance expenses	1,091,166	2,103,888	Other incomes	3,831,226
2,498,282	Repairs & Maintenance	4,030,398	40,653,565	Excess expenditure over income transferred to Balance Sheet	50,477,512
5,244,417	Security Service charges	6,881,520			
5,340,420	Cleaning & Laundry charges	5,483,577			
329,976	Subscription	4,313,080			
2,062,119	Free food to patients & bystanders	2,695,407			
142,500	Auditor's Fee	174,800			
266,134	Professional Charges	84,955			
711,544	Insurance charges	704,000			
594,245	Advertisement charges	915,868			
5,088,186	Annual maintenance contract charges	9,296,041			
204,854	Community Oncology expenses	45,043			
46,000	Affiliation & Registration fee paid	283,000			
1	Programme expenses	257,458			
272,416	Miscallaneous expenses	491,827			
551,895	Provision for doubtful debts/advances	345,637			
82,708,730	Depreciation written off	80,483,317			
417635112		496,275,706	417,635,112		496,275,706
i					

Place: Thalassery Date: 21.07.2017

Vide our separate report of even date attached For VARMA & VARMA (FRN: 004532S) (PRASANTH. D. PAI)
PARTNER
CHARTERED ACCOUNTANTS
MEMBERSHIP NO: 217750

MALABAR CANCER CENTRE SOCIETY, THALASSERY BALANCE SHEET FOR THE YEAR ENDED 31-03-2016

PREVIOUS YEAR	PREVIOUS YEAR CAPITAL & LIABILITIES	CURRENT YEAR	PREVIOUS YEAR ASSETS	ASSETS	CURRENT YEAR
531,998,876	531,998,876 CAPITAL FUND	515,312,942	512,080,281	FIXED ASSETTS	478,640,370
469,742,806	469,742,806 GRANT-IN-AID-CAPITAL GRANT (PENDING UTILISATION)	541,506,476	60,851,741	60,851,741 WORK IN PROGRESS UNDER PLAN FUND	159,518,368
242,985,127	242,985,127 ADVANCES & DEPOSITS	258,533,101	8,885,999	8,885,999 DEPOSITS AND ADVANCES	9,520,547
77,880,963	77,880,963 TRADE CREDITORS	88,931,135	84,148,837	84,148,837 TRADE DEBTORS	204,101,315
591,473	591,473 PATIENTS' WELFARE FUND	371,670	53,064,350	CLOSING STOCK	51,908,150
1,307,208	1,307,208 SEMINAR EXPENSES FUND	114,910	607,216,617	607,216,617 CASH & BANK BALANCES	504,018,314
1,741,372	1,741,372 OUTSTANDING LIABILITIES	2,936,830			
1,326,247,825		1,407,707,064	1,326,247,825		1,407,707,064

Place: Thalassery Date: 21.07.2017

Vide our separate report of even date attached For VARMA & VARMA (FRN: 004532S) (PRASANTH. D. PAI)
PARTNER
CHARTERED ACCOUNTANTS
MEMBERSHIP NO: 217750

THE MALABAR CANCER CENTRE SOCIETY, THALASSERY, KANNUR

NOTE NO.20:

SIGNIFICANT ACCOUNTING POLICIES AND NOTES ON ACCOUNTS FORMING PART OF ACCOUNTS FOR THE YEAR ENDED 31st MARCH 2016.

A) SIGNIFICANT ACCOUNTING POLICIES:

(1) BASIS OF PREPARATION OF FINANCIAL STATEMENTS:

The financial statements have been prepared under the historical cost convention and on accrual basis of accounting unless otherwise specifically stated.

(2) USE OF ESTIMATES

The presentation of financial statements in conformity with the generally accepted accounting principles require estimates and assumptions to be made that affect the reported amount of assets and liabilities on the date of the financial statements and the reported amount of revenue and expenses during the reporting period. Difference between the actual result and estimates are recognized in the period in which the results are known/ materialised.

(3) GRANT IN-AID:

a) Revenue Grant

Grant in aid received from Govt. of Kerala under non plan fund is considered as revenue grant ald credited in the income and expenditure account as and when received.

b) Capital Grant

Grant in aid received from Govt. of Kerala, MP-LAD Scheme and Govt. of India for Tertiary Cancer Centre under plan fund for infiashucture development is considered as capital grant. Grant in Aid received under plan funds is transferred and included under Capital Fund Account on completion of the project.

(4) FIXED ASSETS:

Fixed assets are stated at cost of acquisition less depreciation. Fixed assets received as donations in kind are accounted at nominal value

(5) DEPRECIATION:

Depreciation on fixed assets has been charged under written down value method at the rates prescribed under the Income-Tax Rules except in the case of Library Books which are depreciated @15%.

(6) INVENTORIES:

Inventories comprising medicines and consumables are valued at lower of cost or net realizable value, item wise. Cost of the above inventories comprises of all costs of purchase and other costs incurred in bringing the inventories to their present location after adjusting for VAT wherever applicable.

(7) EMPLOYEE BENEFITS:

The retirement benefits/compensated absences due to employees at the time of retirement/termination are accounted for on cash basis

(8) REVENUE RECOGNITION:

Revenue is recognized on accrual basis except revenue due from inpatients as on 31.03.2016 on various accounts like Room rent, Investigation charges, Surgery charges, Service charges etc. are recognized only at the time of their discharge.

Interest income is recognized on time proportion basis taking into account amount outstanding and rate applicable.

(9) PROVISIONS. CONTINGENT LIABILITIES AND CONTINGENT ASSETS:

Provisions are recognized when the Society has a present obligation as a result of a past event, for which it is probable that a cash outflow will be required and a reliable estimate can be made of the amount of the obligation. Provisions are discounted

to its present value and are determined based on the society's estimate required to settle the obligation at the Balance Sheet date. These are reviewed at each Balance Sheet date and adjusted to reflect the correct Society's estimates.

Contingent liabilities are disclosed when the Society has a possible obligation or a present obligation and it is probable that a cash flow will not be required to settle the obligation.

Contingent assets are neither recognized nor disclosed in the accounts.

(10) IMPAIRMENT OF ASSETS:

The Society assesses at each Balance Sheet date whether there is any indication that an asset may be impaired. An asset is identified as impaired, when the carrying value of the asset exceeds its recoverable value. Based on such assessment, impairment loss if any is recognized in the Income and Expenditure Account of the period in which the asset is identified as impaired. The impairment loss recognized in the prior accounting periods is reversed if there has been a change in the estimate of recoverable amount.

B. NOTES ON ACCOUNTS:

1. The Society is in possession of building and hospital equipments gifted by SNC Lavlin Inc. Canada (foreign source). The value of the said assets were not taken into account for want of proper details from the donor till 31-03-2005. However, on the basis of recommendation by the Comptroller and Auditor General of India (CAG) in a prior year, the Society valued its fixed assets as on 31-03-2001 at Rs.10,85,37,233/-. The said value was brought in the books on 01-04-2005 and accounted as Fixed assets, corresponding credit to the Capital fund.

2. Grant in Aid

- a) Balance in grant in aid under Plan Fund shown under the head 'Grant-in-Aid(Plan)' includes Rs113.27 Lakhs, representing actual expenditure of eligible projects being less than the Grant in Aid received towards the said projects. The Society is in the process of obtaining the Administrative Sanction in respect of utilization of the said surplus amount for other eligible projects.
- b) Balance in grant in aid shown under the head 'Grant-in-Aid(Plan)' includes Grant in Aid received under Plan Fund in respect

of certain projects which are pending commencement/completion. Necessary steps are being taken to commence the pending projects.

- 3. SNC Lavlin Inc. Canada had promised for a foreign contribution of Rs 2,530 Lakhs and the Society has obtained prior permission from the Ministry of Home Affairs, Government of India, vide their letter No: 11/21022194(506) / 2000-FCRA- 1Y dated 26104/2001 under section 6(1A') of Foreign Contribution (Regulation) Ac | 1976. However, no foreign contribution has been received as at the year ended 31-03-2016.
- i) The Society is in possession of land acquired and handed over by the State Govt. for setting up the Cancer Centre. It is learned that some of the land owners have filed suits for enhanced compensation on land acquisition arid the Sub Court, Thalassery has ordered enhancement of compensation in few cases. The Hon'ble Sub Judge of Thalassery, in respect of these cases. has directed The Special Tahsildar, Land Acquisition, Thalassery to attach some of the moveable properties of the Society due to not releasing the enhanced compensation. The Society has already filed a letter before The District Collector to release the amount of.Rs.3.55 Lakhs towards the release of above said enhanced compensation. As the land was acquired by the State Government and the suits for enhanced compensations are filed against the State Government, in the opinion of the Society, no provision is required to be made in the books.

ii) Contingent Liability

Claim for enhanced compensation to-wards the land allotted by Government of	Rs.3.55 Lakhs (Rs.11.62 Lakhs)
Kerala (Refer Note 4	
(i) above)	

5. Advances received under Patient Welfare Schemes represent amount received from Karunya Benevolent Fund, Sukrutham Anti Cancer Treatment Scheme, Prime Minister National Relief Fund etc received towards the treatment facilities to be extended to individual patients. Further the society has also extended treatment facilities to various patients under these Patient Welfare Schemes prior to the receipt of amount under these schemes. The amount pending re-

- ceivable under these welfare schemes shown in Note 8 include certain old outstanding balances. In the opinion of the Society, the said old outstanding amounts are fully receivable and hence no provision is required to be made in the books.
- 6. Salary advance Rs 5.52 Lakhs represents temporary advances paid to two doctors deputed in the hospital during the period from August, 2009 to September, 2011, which were to be adjusted from the salary due to doctors from the State Government. The two doctors have already left their employment in the Society and the advance is pending settlement as on date. Though the Society is taking steps to recover the said advance, as a matter of abundant caution, the said amounts have been fully provided for in the books.
- 7. As given in Accounting Policy No 7, the society is following the practice of accounting of retirement/compensated absences due to employees on cash basis and the liability towards retirement/ terminal benefits have not been quantified and not provided for.
- 8. The society has not received any intimation from suppliers regarding their status under the Micro, Small and Medium Enterprises Development Act, 2006 and hence disclosures, if any, relating to amount unpaid as at the yearend together with the interest paid/payable as required under the said Aci have not been furnished.
- Previous year's figures have been regrouped / reclassified wherever necessary in order to suit current year's disclosure.

Place: Thalassery Date:27/07/2017

For VARMA & VARMA (FRN: 004532S)

(PRASANTH. D. PAI)
PARTNER
CHARTERED ACCOUNTANTS
MEMBERSHIP NO. 217750

PHOTO GALLERY













How to Support MCC

An Appeal:

As you are aware that cancer treatment is expensive and many people could not afford the expenditure without some kind of financial assistance. Our centre is also committed to offer free treatment to financially and socially backward patients and others on a concessional rate. Many of our patients had already applied for financial assistance from various agencies. So many broad-minded organizations and agencies had already helped our poor patients and so many of them were expressing their willingness to help such patients in future also.

Generous donations are welcome to realize the dream: It may please be noted that donations to MCC are exempted from income tax according to rule 8oG of the Income Tax Act.

Donations to MCC may be forwarded to

Director, Malabar Cancer Centre or to the following Account in IDBI,

Thalassery Branch:

Account Number	Bank	Branch	IFSC Code
1154104000017958	IDBI	Thalassery	IBKL0001154

Patients Free Food Scheme

Recently MCC had started a "Patients Free Food Scheme" for all patients in MCC, irrespective of their financial status. MCC is looking forward for financial assistance as donations from individuals, corporate institutions, State owned Corporations, in this regard. Since November 2008, this programme has been running successfully. However as more and more patients are visiting the Centre the funds kept for this purpose are likely to be exhausted. In this regard MCC hereby request for financial aid to run this charity work and seek help from likeminded people and organizations to join hands for this noble venture.

Generous donations are welcome to realize the dream: Donations to MCC may be forwarded to Director, Malabar Cancer Centre or to the following Account in SBI:

Account Number	Bank	Branch	IFSC Code
30469577061	State Bank of India (SBI)	Thalassery	SBIN0000926

For further details Contact:

Shri. Rajesh A.K,
Administrative Officer,
Malabar Cancer Centre, Thalassery
Mobile: (+91) 9496048800
Phone: 0490 2355881, Fax: 0490 2355880
E-mail: mcctly@gmail.com, aomcctly@gmail.com
Web: www.mcc.kerala.gov.in